

Puerto Rico and Washington D.C. Statehood Fieldwork Dates: 21st - 22nd August 2019

Conducted by YouGov On behalf of YouGov RealTime

© Yougov plc 2019



BACKGROUND

This spreadsheet contains survey data collected and analysed by YouGov plc. No information contained within this spreadsheet may be published without the consent of YouGov Plc and the client named on the front cover.

Methodology: This survey has been conducted using an online interview administered to members of the YouGov Plc panel of 1.2 million individuals who have agreed to take part in surveys. Emails are sent to panellists selected at random from the base sample. The e-mail invites them to take part in a survey and provides a generic survey link. Once a panel member clicks on the link they are sent to the survey that they are most required for, according to the sample definition and quotas. (The sample definition could be "US adult population" or a subset such as "US adult females"). Invitations to surveys don't expire and respondents can be sent to any available survey. The responding sample is weighted to the profile of the sample definition to provide a representative reporting sample. The profile is normally derived from census data or, if not available from the census, from industry accepted data. YouGov plc make every effort to provide representative information. All results are based on a sample and are therefore subject to statistical errors normally associated with sample-based information.

For further information about the results in this spreadsheet, please contact YouGov Plc +1 888.729.0773 or email omnibus.us@yougov.com quoting the survey details

EDITOR'S NOTES - all press releases should contain the following information

All figures, unless otherwise stated, are from YouGov Plc. Total sample size was 1251 adults. Fieldwork was undertaken between 21st - 22nd August 2019. The survey was carried out online. The figures have been weighted and are representative of all US adults (aged 18+).

NOTE: All press releases or other publications must be checked by YouGov Plc before use. YouGov requires 48hours to check a press release unless otherwise agreed.

- YouGov is registered with the Information Commissioner
- YouGov is a member of the British Polling Council

Any percentages calculated on bases fewer than 50 respondents must not be reported as they do not represent a wide enough cross-section of the target population to be considered statistically reliable. These figures will be italicised.

YouGov What the world thinks		Ge	nder		Age			Reg	gion			R	ace		
	Total	Male	Female	18-34	35-54	55+	Northeast	Midwest	South	West	White	Black	Hispanic	Other (NET)	No HS, Hig school graduate
low much would you support or oppose the residents of he following US territories being granted the right to vote in															
ne general election for President of the United States? or_q1_1. Puerto Rico															
Unweighted base	1251	567	684	371	397	483	229	242	469	311	869	135	161	86	448
Base: All US Adults	1251	608	643	370	390	400	239	246	466	301	842	165	141	103	493
Completely support	39%	40%	39%	37%	40%	41%	35%	40%	40%	41%	41%	38%	40%	32%	26%
Somewhat support	13%	13%	12%	14%	12%	13%	20%	13%	9%	12%	12%	18%	11%	14%	15%
Somewhat oppose	7%	9%	5%	10%	6%	6%	9%	7%	7%	7%	8%	3%	4%	13%	5%
Completely oppose	15%	16%	13%	9%	13%	20%	11%	16%	16%	14%	18%	4%	10%	12%	15%
Don't know	18%	15%	21%	19%	21%	15%	19%	15%	17%	22%	17%	23%	20%	21%	26%
Not applicable - I have not heard of this territory	8%	6%	9%	10%	8%	5%	5%	9%	10%	4%	5%	15%	16%	8%	13%
Net: Support	52%	53%	51%	51%	51%	53%	55%	53%	50%	53%	52%	56%	50%	46%	41%
Net: Oppose	22%	26%	18%	19%	20%	26%	21%	23%	23%	22%	26%	6%	14%	25%	20%
r_q1_2. Guam	22.70	2070	1070	1370	2070	2070	2170	2070	2070	22.70	2070	070	1470	2070	2070
	1054	E^7	684	371	397	483	000	040	469	044	869	405	404	00	448
Unweighted base Base: All US Adults	1251 1251	567 608	643	371	397	483	229 239	242 246	469	311 301	869	135 165	161 141	86	448
Completely support	31%	33%	30%	30%	34%	30%	27%	33%	31%	33%	33%	30%	27%	24%	20%
Somewhat support	12%	12%	13%	15%	7%	15%	14%	10%	13%	12%	12%	12%	12%	14%	9%
Somewhat oppose	6%	8%	4%	8%	6%	5%	10%	7%	4%	5%	6%	4%	6%	9%	6%
Completely oppose	17%	18%	15%	10%	17%	21%	15%	18%	17%	15%	20%	7%	11%	11%	18%
Don't know	25%	20%	28%	24%	27%	23%	26%	22%	23%	28%	23%	33%	24%	29%	32%
Not applicable - I have not heard of this territory	9%	8%	10%	12%	10%	6%	7%	11%	11%	6%	6%	14%	20%	13%	15%
Net: Support	44%	45%	42%	45%	40%	45%	41%	42%	44%	45%	45%	42%	39%	38%	29%
Net: Oppose	23%	26%	19%	18%	23%	26%	26%	26%	22%	20%	26%	11%	17%	20%	23%
r_q1_3. US Virgin Islands															
Unweighted base	1251	567	684	371	397	483	229	242	469	311	869	135	161	86	448
Base: All US Adults	1251	608	643	370	390	491	239	246	466	301	842	165	141	103	493
Completely support	36%	37%	36%	35%	37%	37%	34%	38%	36%	38%	38%	40%	29%	28%	26%
Somewhat support	13%	13%	13%	15%	10%	15%	15%	13%	12%	14%	13%	12%	14%	17%	11%
Somewhat oppose	8%	10%	5%	12%	6%	6%	9%	6%	6%	11%	7%	5%	8%	14%	7%
Completely oppose	13%	14%	12%	7%	13%	19%	13%	16%	14%	11%	16%	6%	9%	5%	14%
Don't know	21%	19%	23%	19%	26%	19%	24%	20%	21%	21%	20%	24%	24%	28%	30%
Not applicable - I have not heard of this territory	8%	6%	10%	11%	9%	5%	5%	8%	11%	6%	6%	13%	16%	8%	13%
Net: Support	50%	50%	49%	50%	46%	51%	49%	51%	48%	51%	51%	52%	42%	45%	36%
Net: Oppose	21%	25%	18%	19%	19%	24%	22%	22%	20%	22%	24%	11%	18%	19%	21%
_q1_4. Northern Mariana Islands															
Unweighted base	1251	567	684	371	397	483	229	242	469	311	869	135	161	86	448
Base: All US Adults	1251	608	643	370	390	491	239	246	466	301	842	165	141	103	493
Completely support	28%	30%	26%	29%	29%	25%	27%	28%	26%	30%	29%	24%	26%	21%	17%
Somewhat support	11%	12%	9%	13%	7%	12%	11%	8%	10%	13%	10%	11%	15%	7%	8%
Somewhat oppose	7%	10%	5%	10%	9%	5%	13%	8%	5%	7%	7%	8%	7%	14%	7%
Completely oppose	14%	15%	12%	7%	13%	19%	11%	15%	15%	12%	17%	3%	12%	6%	14%
Don't know	23%	20%	25%	22%	24%	23%	27%	21%	23%	20%	22%	27%	18%	28%	29%
Not applicable - I have not heard of this territory	18%	13%	23%	20%	19%	15%	11%	19%	20%	17%	14%	27%	23%	25%	25%
Net: Support	38%	42%	35%	42%	36%	37%	38%	36%	36%	43%	40%	35%	40%	28%	25%
Net: Oppose	21%	25%	17%	42 %	21%	24%	24%	23%	20%	20%	24%	11%	40%	20%	21%
	2170	2070	1170	17.70	2170	2470	2470	2070	2070	2070	2470	1170	1370	2070	2170
_q1_5. American Samoa	4054	507	00.1	074	007	(00	000	0.10	400	011	000	405	101		475
Unweighted base	1251	567	684	371	397	483	229	242	469	311	869	135	161	86	448
Base: All US Adults	1251	608	643	370	390	491	239	246	466	301	842	165	141	103	493
Completely support	32%	33%	31%	32%	34%	30%	27%	33%	32%	34%	33%	29%	29%	30%	20%
Somewhat support	13%	14%	12%	17%	9%	13%	13%	11%	11%	17%	12%	12%	15%	16%	11%
Somewhat oppose	7%	10%	4%	8%	7%	6%	11%	4%	5%	8%	7%	6%	5%	7%	4%

1

Vereil

YouGov What the world thinks		Educa	tion							Marital Status	;				
	Total	Some college, 2-year	4-year	Post Grad	Married	Civil Partnership	Living together, not married or civil partnership	In a relationship, not living together	NET: In a relationship	Single	Divorced	Widowed	Separated	Other	Prefer not to say
How much would you support or oppose the residents of the following US territories being granted the right to vote in the general election for President of the United States?															
rpr_q1_1. Puerto Rico															
Unweighted base	1251	421	238	144	652	21	82	24	779	300	94	47	14	3	14
Base: All US Adults	1251	408	220	130	621	23	79	21	745	315	97	49	16	7	22
Completely support	39%	44%	54%	50%	38%	44%	43%	50%	39%	42%	36%	37%	35%	-	45%
Somewhat support	13%	12%	11%	10%	12%	12%	12%	15%	12%	12%	21%	17%	7%	13%	13%
Somewhat oppose	7%	9%	9%	8%	8%	19%	6%	-	8%	6%	8%	8%	5%	-	-
Completely oppose	15%	14%	17%	15%	17%	18%	19%	13%	17%	8%	15%	25%	16%	-	3%
Don't know	18%	16%	8%	13%	18%	7%	16%	6%	17%	24%	15%	9%	13%	-	8%
Not applicable - I have not heard of this territory	8%	6%	1%	3%	6%	-	5%	16%	6%	8%	5%	5%	24%	87%	30%
Net: Support	52%	56%	65%	61%	50%	56%	55%	65%	51%	54%	57%	53%	42%	13%	59%
Net: Oppose	22%	23%	26%	23%	25%	37%	25%	13%	25%	14%	24%	33%	21%	-	3%
or_q1_2. Guam															
Unweighted base	1251	421	238	144	652	21	82	24	779	300	94	47	14	3	14
Base: All US Adults	1251	408	230	130	621	23	79	24	745	315	97	49	16	7	22
Completely support	31%	34%	45%	43%	34%	41%	35%	24%	34%	30%	19%	25%	35%	-	30%
Somewhat support	12%	14%	12%	19%	12%	9%	9%	22%	12%	12%	23%	19%	-	-	-
Somewhat support	6%	7%	6%	6%	6%	11%	7%	5%	6%	4%	10%	8%	8%		6%
Completely oppose	17%	17%	17%	11%	18%	9%	18%	13%	18%	4%	17%	27%	12%	-	23%
Don't know	25%	21%	19%	17%	23%	29%	26%	26%	24%	29%	25%		20%	-	
	23%	8%	19%	4%	7%	29%	4%	20%	6%	13%	23%	16% 5%		13% 87%	8% 33%
Not applicable - I have not heard of this territory	9% 44%	48%	57%	4% 62%	46%	-	4%		46%	41%	42%		24%	61%	
Net: Support		24%	23%			50%		47%				44%	35%	-	30%
Net: Oppose	23%	24%	23%	17%	25%	20%	25%	17%	24%	16%	28%	35%	21%	-	29%
or_q1_3. US Virgin Islands															
Unweighted base	1251	421	238	144	652	21	82	24	779	300	94	47	14	3	14
Base: All US Adults	1251	408	220	130	621	23	79	21	745	315	97	49	16	7	22
Completely support	36%	37%	51%	46%	37%	44%	41%	28%	37%	37%	28%	39%	35%	13%	25%
Somewhat support	13%	16%	12%	18%	14%	15%	6%	27%	13%	12%	22%	9%	7%	-	3%
Somewhat oppose	8%	7%	12%	5%	6%	7%	13%	-	6%	8%	7%	16%	5%	-	26%
Completely oppose	13%	14%	11%	13%	15%	27%	13%	13%	15%	9%	14%	15%	12%	-	3%
Don't know	21%	18%	13%	13%	22%	7%	23%	20%	21%	23%	20%	17%	8%	62%	3%
Not applicable - I have not heard of this territory	8%	7%	1%	4%	6%	-	3%	12%	6%	10%	9%	5%	32%	25%	40%
Net: Support	50%	54%	63%	65%	51%	59%	47%	55%	51%	49%	50%	48%	42%	13%	28%
Net: Oppose	21%	21%	22%	18%	21%	34%	27%	13%	22%	17%	21%	31%	17%		29%
or_q1_4. Northern Mariana Islands															
Unweighted base	1251	421	238	144	652	21	82	24	779	300	94	47	14	3	14
Base: All US Adults	1251	408	220	130	621	23	79	21	745	315	97	49	16	7	22
Completely support	28%	30%	39%	40%	28%	54%	33%	24%	29%	29%	17%	22%	35%	-	28%
Somewhat support	11%	13%	11%	14%	11%	9%	7%	20%	11%	9%	18%	7%	4%		4%
Somewhat oppose	7%	7%	9%	9%	7%	3%	4%	4%	7%	7%	10%	12%	-	-	25%
Completely oppose	14%	16%	11%	10%	15%	9%	19%	13%	15%	9%	18%	13%	12%		3%
Don't know	23%	19%	20%	17%	22%	13%	26%	13%	22%	25%	22%	29%	13%	13%	8%
Not applicable - I have not heard of this territory	18%	15%	10%	9%	16%	11%	11%	27%	15%	21%	15%	17%	36%	87%	32%
Not applicable - mave not near of this territory Net: Support	38%	43%	50%	54%	39%	64%	39%	44%	40%	38%	35%	29%	30%		32%
Net: Oppose	21%	23%	20%	20%	23%	12%	23%	44% 16%	22%	17%	28%	25%	39% 12%		28%
	∠ i 70	2J70	2070	∠U70	2370	1270	2370	10%	22.70	17 70	2070	20%	1270	-	20%
r_q1_5. American Samoa				1		1			1					1	
Unweighted base	1251	421	238	144	652	21	82	24	779	300	94	47	14	3	14
Base: All US Adults	1251	408	220	130	621	23	79	21	745	315	97	49	16	7	22
Completely support	32%	34%	45%	46%	33%	37%	37%	32%	34%	31%	23%	30%	35%	-	28%
Somewhat support	13%	13%	16%	13%	12%	37%	7%	20%	12%	12%	21%	11%	5%		17%
Somewhat oppose	7%	9%	11%	5%	7%	3%	6%	-	6%	7%	7%	14%	4%	-	5%

YouGov What the world thinks			Parent o	or guardian of any	children			Inco	me						
	Total	Younger than 18	18 or over	NET: Any age	Not a parent / guardian	Don't know / Prefer not to say	Under \$40k	\$40k to \$80k	\$80k+	Don't know / Prefer not to say	Facebook	Twitter	LinkedIn	Google+	MySpace
How much would you support or oppose the residents of the following US territories being granted the right to vote in the general election for President of the United States?															
rpr_q1_1. Puerto Rico															
Unweighted base	1251	326	424	707	496	48	391	364	339	157	980	500	386	238	72
Base: All US Adults	1251	301	417	677	498	77	449	338	284	180	940	464	343	237	65
Completely support	39%	37%	37%	36%	47%	18%	36%	36%	51%	35%	41%	48%	46%	43%	40%
Somewhat support	13%	12%	13%	13%	13%	12%	12%	15%	12%	13%	13%	11%	12%	10%	11%
Somewhat oppose	7%	7%	7%	7%	7%	9%	6%	8%	11%	4%	7%	8%	11%	8%	14%
Completely oppose	15%	14%	22%	18%	10%	13%	11%	18%	16%	17%	14%	13%	18%	12%	9%
Don't know	18%	17%	18%	18%	17%	26%	23%	18%	9%	21%	18%	16%	12%	19%	20%
Not applicable - I have not heard of this territory	8%	13%	5%	8%	5%	22%	12%	5%	2%	11%	7%	4%	2%	8%	6%
Net: Support	52%	48%	49%	49%	60%	30%	48%	51%	63%	48%	54%	59%	58%	53%	51%
Net: Oppose	22%	21%	28%	25%	18%	22%	17%	26%	26%	21%	21%	21%	29%	20%	24%
rpr_q1_2. Guam		1			10 C					1		- 11			1
Unweighted base	1251	326	424	707	496	48	391	364	339	157	980	500	386	238	72
Base: All US Adults	1251	301	417	677	498	77	449	338	284	180	940	464	343	237	65
Completely support	31%	33%	29%	30%	35%	15%	28%	26%	47%	22%	33%	42%	43%	38%	44%
Somewhat support	12%	11%	12%	12%	14%	5%	10%	15%	14%	11%	12%	12%	14%	8%	14%
Somewhat oppose	6%	7%	6%	7%	6%	3%	5%	7%	7%	6%	6%	6%	5%	5%	3%
Completely oppose	17%	11%	23%	18%	14%	24%	14%	22%	15%	16%	16%	15%	18%	15%	8%
Don't know	25%	25%	23%	25%	24%	29%	28%	24%	15%	33%	24%	20%	19%	27%	26%
Not applicable - I have not heard of this territory	9%	13%	7%	9%	6%	25%	15%	7%	2%	11%	8%	6%	2%	8%	5%
Net: Support	44%	44%	41%	42%	50%	20%	38%	41%	61%	33%	46%	54%	57%	46%	57%
Net: Oppose	23%	18%	28%	24%	20%	26%	19%	29%	22%	23%	22%	21%	22%	19%	11%
rpr_q1_3. US Virgin Islands	1051	000	101	707	100	10	004	004	000	157	000	500	000	000	70
Unweighted base	1251 1251	326 301	424 417	707 677	496 498	48	391 449	364 338	339 284	157 180	980 940	500 464	386 343	238 237	72 65
Base: All US Adults	36%	301	33%	34%	498	77	34%	338	49%	28%	39%	46%	46%	43%	41%
Completely support Somewhat support	13%	13%	13%	14%	43%	14% 2%	13%	14%	49%	14%	15%	40%	15%	43%	13%
Somewhat support	8%	7%	8%	7%	7%	18%	6%	14 %	8%	7%	7%	9%	8%	8%	4%
Completely oppose	13%	10%	20%	16%	10%	14%	11%	14%	17%	12%	12%	11%	15%	12%	4 //
Don't know	21%	22%	21%	22%	20%	27%	24%	21%	12%	29%	20%	16%	14%	12%	19%
Not applicable - I have not heard of this territory	8%	13%	4%	8%	6%	25%	13%	7%	1%	10%	8%	5%	2%	7%	8%
Net: Support	50%	49%	47%	47%	58%	16%	47%	47%	62%	41%	53%	60%	61%	56%	54%
Net: Oppose	21%	16%	28%	23%	16%	32%	16%	24%	25%	19%	19%	20%	23%	20%	20%
rpr_q1_4. Northern Mariana Islands															
Unweighted base	1251	326	424	707	496	48	391	364	339	157	980	500	386	238	72
Base: All US Adults	1251	301	417	677	498	77	449	338	284	180	940	464	343	237	65
Completely support	28%	29%	24%	25%	33%	17%	26%	22%	42%	21%	29%	38%	39%	33%	43%
Somewhat support	11%	10%	11%	11%	12%	3%	10%	10%	14%	8%	11%	11%	11%	10%	15%
Somewhat oppose	7%	7%	7%	7%	7%	20%	6%	8%	9%	8%	7%	7%	8%	6%	5%
Completely oppose	14%	11%	20%	16%	11%	8%	12%	16%	14%	14%	13%	12%	15%	13%	7%
Don't know	23%	20%	25%	23%	22%	22%	24%	26%	14%	29%	23%	17%	19%	20%	17%
Not applicable - I have not heard of this territory	18%	23%	14%	18%	16%	30%	22%	18%	8%	21%	17%	14%	9%	18%	14%
Net: Support	38%	39%	35%	36%	44%	20%	35%	32%	56%	29%	40%	50%	50%	43%	58%
Net: Oppose	21%	18%	27%	23%	18%	28%	18%	24%	22%	22%	21%	20%	22%	19%	12%
rpr_q1_5. American Samoa															
Unweighted base	1251	326	424	707	496	48	391	364	339	157	980	500	386	238	72
Base: All US Adults	1251	301	417	677	498	77	449	338	284	180	940	464	343	237	65
Completely support	32%	34%	29%	30%	37%	12%	29%	27%	46%	24%	34%	42%	43%	38%	37%
Somewhat support	13%	13%	12%	13%	14%	11%	12%	13%	14%	14%	13%	13%	14%	10%	17%
Somewhat oppose	7%	6%	7%	7%	6%	14%	6%	7%	9%	5%	6%	9%	9%	7%	11%

YouGov				Social	networks memb	ership									
What the world thinks	Total	Pinterest	Tumbir	Instagram	Snapchat	Reddit	WeChat	Qzone	Meetup	Weibo	Other	Don't know	Not applicable I am not currently a member of any social	Democrat	Republica
How much would you support or oppose the residents of the following US territories being granted the right to vote in the general election for President of the United States?															
rpr_q1_1. Puerto Rico															
Unweighted base	1251	413	125	503	260	133	13	10	27	12	38	8	113	440	324
Base: All US Adults	1251	406	124	478	233	117	11	12	24	11	32	10	129	412	290
Completely support	39%	37%	52%	42%	41%	48%	31%	11%	54%	16%	50%	15%	33%	66%	21%
Somewhat support	13%	14%	8%	13%	15%	15%	27%	30%	21%	66%	10%	16%	6%	11%	17%
Somewhat oppose	7%	9%	12%	7%	10%	17%	6%	37%	5%	7%	18%	-	6%	4%	12%
Completely oppose	15%	14%	7%	10%	11%	7%	12%	-	12%	5%	15%	-	18%	4%	27%
Don't know	18%	21%	17%	21%	17%	11%	24%	22%	9%	6%	7%	68%	21%	11%	20%
Not applicable - I have not heard of this territory	8%	5%	5%	6%	7%	2%	-	-	-	-	-	-	16%	4%	3%
Net: Support	52%	51%	60%	56%	55%	63%	58%	41%	75%	82%	60%	32%	39%	77%	38%
Net: Oppose	22%	23%	18%	17%	21%	24%	18%	37%	17%	12%	33%	-	23%	8%	39%
pr_q1_2. Guam															
Unweighted base	1251	413	125	503	260	133	13	10	27	12	38	8	113	440	324
Base: All US Adults	1251	406	124	478	233	117	11	12	24	11	32	10	129	412	290
Completely support	31%	32%	52%	37%	37%	47%	33%	23%	45%	32%	32%	10%	23%	52%	17%
Somewhat support	12%	12%	6%	11%	13%	15%	31%	13%	26%	21%	17%	7%	10%	12%	15%
Somewhat oppose	6%	5%	5%	5%	5%	6%	5%	11%	7%	40%	9%	-	4%	4%	9%
Completely oppose	17%	16%	11%	12%	13%	10%	8%	-	6%	-	18%	-	21%	5%	31%
Don't know	25%	28%	19%	25%	23%	18%	24%	53%	16%	6%	23%	77%	25%	22%	23%
Not applicable - I have not heard of this territory	9%	8%	8%	10%	9%	4%		-	-	-	2%	6%	16%	5%	5%
Net: Support	44%	44%	58%	48%	50%	62%	64%	36%	71%	54%	49%	16%	34%	64%	33%
Net: Oppose	23%	21%	16%	17%	18%	15%	12%	11%	13%	40%	27%	-	25%	10%	39%
pr_q1_3. US Virgin Islands								,,		,.		1			
Unweighted base	1251	413	125	503	260	133	13	10	27	12	38	8	113	440	324
Base: All US Adults	1251	406	123	478	233	117	11	12	24	11	32	10	129	412	290
Completely support	36%	38%	55%	41%	40%	44%	31%	11%	51%	21%	43%	-	26%	60%	19%
Somewhat support	13%	14%	10%	13%	40%	21%	25%	18%	20%	21%	43%	- 7%	8%	12%	19%
	8%	8%	9%	8%	8%	9%		13%	20%	11%	13%	10%	7%	5%	11%
Somewhat oppose	13%	14%	9% 6%	10%	10%	9% 11%	8%	36%	9% 6%	1170	23%	10%	18%	5%	26%
Completely oppose							-			-		-			
Don't know	21%	21%	13%	20%	18%	13%	31%	22%	12%	13%	11%	84%	28% 13%	14% 5%	24% 4%
Not applicable - I have not heard of this territory	8%	6%	7%	8%	8%	3%	5%	-	2%	35%	-	-			
Net: Support	50% 21%	52% 21%	65%	55%	56%	65%	56%	29% 49%	70% 15%	41%	56%	7% 10%	34%	72% 9%	36%
Net: Oppose	21%	21%	15%	18%	18%	19%	8%	49%	15%	11%	33%	10%	25%	9%	36%
or_q1_4. Northern Mariana Islands															
Unweighted base	1251	413	125	503	260	133	13	10	27	12	38	8	113	440	324
Base: All US Adults	1251	406	124	478	233	117	11	12	24	11	32	10	129	412	290
Completely support	28%	29%	47%	34%	34%	44%	25%	47%	42%	25%	44%	6%	22%	47%	13%
Somewhat support	11%	10%	9%	11%	11%	16%	36%	13%	18%	24%	14%	16%	10%	11%	13%
Somewhat oppose	7%	6%	4%	7%	7%	6%	8%	7%	6%	45%	7%	-	4%	4%	11%
Completely oppose	14%	13%	8%	10%	10%	7%	8%	-	6%	-	15%	-	20%	5%	28%
Don't know	23%	24%	16%	22%	19%	14%	24%	33%	24%	6%	13%	71%	24%	17%	25%
Not applicable - I have not heard of this territory	18%	18%	17%	16%	19%	13%	-	-	4%	-	7%	6%	21%	16%	11%
Net: Support	38%	39%	56%	44%	45%	59%	61%	60%	60%	49%	58%	23%	32%	58%	26%
Net: Oppose	21%	19%	11%	17%	17%	13%	15%	7%	12%	45%	22%	-	24%	9%	39%
pr_q1_5. American Samoa															
Unweighted base	1251	413	125	503	260	133	13	10	27	12	38	8	113	440	324
Base: All US Adults	1251	406	124	478	233	117	11	12	24	11	32	10	129	412	290
Completely support	32%	32%	48%	37%	37%	43%	37%	11%	50%	21%	40%	6%	23%	52%	16%
Somewhat support	13%	13%	7%	13%	13%	19%	27%	67%	23%	31%	25%	7%	10%	14%	17%
Somewhat oppose	7%	8%	7%	7%	11%	11%	5%		4%	5%	8%		8%	4%	10%

-

VauCaul

YouGov What the world thinks		Political Party						Political	Viewpoint					2012 Presid	lential Vote
	Total	Independent	Other	Not sure	Very liberal	Liberal	Moderate	Conservative	Very conservative	Not sure	NET: Liberal	NET: Conservative	Barack Obama	Mitt Romney	Other candidate
How much would you support or oppose the residents of the following US territories being granted the right to vote in the general election for President of the United States?															
rpr_q1_1. Puerto Rico															
Unweighted base	1251	354	47	86	164	202	363	221	184	117	366	405	527	311	24
Base: All US Adults	1251	354	51	143	139	188	365	208	173	179	327	381	457	259	16
Completely support	39%	33%	44%	13%	72%	68%	43%	17%	21%	21%	70%	19%	60%	15%	47%
Somewhat support	13%	13%	8%	10%	7%	9%	16%	17%	15%	7%	8%	16%	13%	16%	7%
Somewhat oppose	7%	9%	10%	2%	6%	3%	7%	16%	10%	1%	4%	13%	5%	14%	7%
Completely oppose	15%	20%	14%	6%	1%	5%	13%	31%	33%	2%	3%	32%	7%	37%	13%
Don't know	18%	16%	21%	40%	9%	10%	18%	16%	16%	39%	10%	16%	10%	17%	26%
Not applicable - I have not heard of this territory	8%	8% 47%	3%	29%	5%	6%	4%	3%	5%	28%	5%	4%	6%	2%	-
Net: Support	52%	47% 29%	52% 25%	24% 8%	79% 8%	77% 7%	59%	34% 47%	36% 43%	29% 4%	78% 8%	35% 45%	73%	31%	55%
Net: Oppose	22%	29%	20%	8%	870	/ %	20%	41%	43%	4%	8%	40%	12%	51%	20%
rpr_q1_2. Guam	1051	051	17		101	000	000	004	101		000	105	507	011	0.4
Unweighted base	1251	354	47	86	164	202	363	221	184	117	366	405	527	311	24
Base: All US Adults	1251	354	51	143	139	188	365	208	173	179	327	381	457	259	16
Completely support	31%	27%	41%	8%	64%	51%	33%	14%	18%	14%	56%	16%	51%	12%	41%
Somewhat support	12%	14%	5%	7%	11%	16%	14%	13%	14%	5%	14%	13%	14%	14%	16%
Somewhat oppose	6%	7%	9%	3%	3%	4%	7%	17%	2%	1%	4%	10%	4%	13%	-
Completely oppose	17% 25%	22% 23%	14%	8% 39%	3% 15%	4% 19%	18% 23%	31% 22%	34% 25%	4% 44%	3% 17%	32% 23%	8% 17%	37% 20%	17%
Don't know		8%	28%	39%	4%										26%
Not applicable - I have not heard of this territory Net: Support	9% 44%	40%	3% 46%	35%	4% 75%	6% 67%	5% 47%	3% 27%	7% 32%	32% 19%	5% 70%	5% 29%	5% 65%	4% 26%	
	44 % 23%	40% 29%	46% 24%	15%	75% 5%	8%	47% 25%	48%	32%	19% 5%	70%	29% 43%	13%	26% 50%	57% 17%
Net: Oppose	23%	29%	24%	1170	376	070	2370	4070	30%	376	1 70	4370	1370	50%	1170
rpr_q1_3. US Virgin Islands	1051	054	47	00	101	000	000	004	184		000	105	507	011	0.4
Unweighted base	1251 1251	354 354	51	86 143	164 139	202 188	363 365	221 208	173	117 179	366 327	405 381	527 457	311 259	24
Base: All US Adults	36%	31%	44%	143	71%	58%	38%	15%	21%	21%	64%	18%	58%	13%	16 41%
Completely support Somewhat support	13%	17%	44%	6%	71%	13%	16%	16%	18%	4%	11%	17%	13%	15%	41%
Somewhat support	8%	10%	4%	3%	4%	5%	10%	19%	3%	4%	5%	11%	5%	12%	-
Completely oppose	13%	15%	10%	8%	2%	4%	10%	24%	34%	3%	3%	29%	6%	35%	- 17%
Don't know	21%	20%	24%	40%	11%	4 %	18%	24%	21%	43%	13%	23%	12%	22%	26%
Not applicable - I have not heard of this territory	8%	7%	3%	30%	4%	6%	6%	4%	3%	27%	5%	4%	6%	3%	2078
Net: Support	50%	47%	48%	19%	78%	71%	55%	32%	39%	25%	74%	35%	70%	28%	57%
Net: Oppose	21%	26%	25%	11%	6%	9%	21%	43%	37%	5%	8%	40%	12%	47%	17%
rpr_q1_4. Northern Mariana Islands	2170	2070	2070	1170	0,0	370	2170	4070	0170	570	070	4070	1270	4170	1170
Unweighted base	1251	354	47	86	164	202	363	221	184	117	366	405	527	311	24
Base: All US Adults	1251	354	51	143	139	188	365	208	173	179	327	381	457	259	16
Completely support	28%	24%	34%	9%	63%	43%	27%	12%	173	12%	51%	15%	45%	10%	41%
Somewhat support	11%	11%	54% 6%	9%	5%	43%	14%	9%	19%	5%	10%	10%	45%	10%	41%
Somewhat oppose	7%	10%	3%	4%	5%	3%	10%	17%	4%	1%	4%	11%	5%	12%	-
Completely oppose	14%	15%	16%	7%	2%	3%	12%	26%	35%	3%	3%	30%	6%	37%	17%
Don't know	23%	25%	21%	31%	15%	20%	25%	22%	18%	33%	18%	20%	16%	22%	26%
Not applicable - I have not heard of this territory	18%	15%	21%	42%	10%	18%	11%	15%	12%	45%	15%	14%	14%	10%	2%
Net: Support	38%	35%	40%	16%	68%	56%	42%	21%	31%	17%	61%	25%	59%	20%	55%
Net: Oppose	21%	25%	19%	11%	7%	6%	22%	43%	38%	4%	6%	41%	11%	49%	17%
pr_q1_5. American Samoa					-								-		.,.
Unweighted base	1251	354	47	86	164	202	363	221	184	117	366	405	527	311	24
Base: All US Adults	1251	354	51	143	139	188	365	208	173	179	327	381	457	259	16
Completely support	32%	30%	39%	9%	68%	51%	34%	13%	16%	14%	59%	15%	51%	11%	43%
Somewhat support	13%	11%	10%	9%	5%	13%	18%	15%	15%	6%	9%	15%	14%	14%	14%
Somewhat oppose	7%	10%		4%	3%	4%	9%	15%	4%	0%	4%	10%	5%	11%	

YOUGOV What the world thinks					201	6 Presidential	Vote			Ň	/oting Registra	tion			
	Total	I did not vote	Hillary Clinton	Donald Trump	Gary Johnson	Jill Stein	Evan McMullin	Other	Did not vote for President	Yes	No	Don't know	Completely support	Somewhat support	Somewhat oppose
How much would you support or oppose the residents of															
the following US territories being granted the right to vote in the general election for President of the United States?															
rpr_q1_1. Puerto Rico															
Unweighted base	1251	389	411	412	33	28	4	22	341	1070	150	31	537	219	87
Base: All US Adults	1251	518	336	327	20	13	1	11	544	838	338	75	488	208	90
Completely support	39%	33%	73%	17%	37%	85%	17%	34%	31%	45%	29%	20%	83%	23%	10%
Somewhat support	13%	11%	11%	16%	14%	-	26%	23%	12%	14%	12%	8%	5%	39%	16%
Somewhat oppose	7%	6%	2%	11%	31%	4%	-	11%	7%	6%	10%	5%	4%	12%	34%
Completely oppose	15%	11%	4%	37%	15%	7%	32%	18%	8%	18%	9%	-	5%	13%	17%
Don't know	18%	26%	9%	16%	2%	4%	25%	15%	26%	13%	27%	30%	3%	13%	23%
Not applicable - I have not heard of this territory	8%	12%	1%	3%	-	•	-	-	15%	3%	13%	38%	-	-	-
Net: Support	52%	44%	84%	33%	51%	85%	43%	56%	43%	59%	40%	27%	88%	62%	26%
Net: Oppose	22%	17%	6%	48%	46%	11%	32%	29%	15%	25%	19%	5%	9%	25%	50%
pr_q1_2. Guam															
Unweighted base	1251	389	411	412	33	28	4	22	341	1070	150	31	537	219	87
Base: All US Adults	1251	518	336	327	20	13	1	11	544	838	338	75	488	208	90
Completely support	31%	23%	59%	14%	33%	85%	-	34%	23%	37%	21%	12%	66%	17%	10%
Somewhat support	12%	10%	14%	17%	21%	-	43%	23%	8%	14%	8%	8%	10%	29%	16%
Somewhat oppose	6%	5%	3%	9%	6%	4%	-	11%	7%	6%	7%	5%	4%	13%	22%
Completely oppose	17%	14%	5%	38%	36%	7%	32%	18%	11%	19%	14%	5%	5%	19%	25%
Don't know	25%	34%	17%	19%	4%	4%	25%	15%	34%	20%	34%	37%	13%	21%	24%
Not applicable - I have not heard of this territory	9%	15%	2%	4%	-	-	-		17%	4%	16%	33%	2%	2%	2%
Net: Support	44%	33%	73%	31%	54%	85%	43%	56%	32%	51%	29%	20%	76%	46%	27%
Net: Oppose	23%	19%	7%	46%	42%	11%	32%	29%	18%	25%	21%	10%	9%	32%	47%
or_q1_3. US Virgin Islands															
Unweighted base	1251	389	411	412	33	28	4	22	341	1070	150	31	537	219	87
Base: All US Adults	1251	518	336	327	20	13	1	11	544	838	338	75	488	208	90
Completely support	36%	29%	70%	16%	42%	85%	-	34%	26%	42%	25%	15%	73%	22%	10%
Somewhat support	13%	13%	11%	18%	12%	-	43%	23%	12%	15%	10%	8%	11%	30%	17%
Somewhat oppose	8%	8%	3%	11%	29%	4%	-	11%	8%	6%	11%	10%	3%	14%	29%
Completely oppose	13%	8%	4%	33%	15%	4%	32%	18%	7%	17%	7%	-	4%	14%	19%
Don't know	21%	29%	10%	20%	2%	7%	25%	15%	30%	16%	31%	36%	7%	19%	24%
Not applicable - I have not heard of this territory	8%	13%	2%	2%	-	-	-	-	16%	3%	16%	30%	1%	1%	1%
Net: Support	50%	42%	81%	34%	53%	85%	43%	56%	38%	57%	36%	24%	84%	52%	27%
Net: Oppose	21%	16%	7%	44%	44%	8%	32%	29%	15%	23%	18%	10%	8%	28%	48%
pr_q1_4. Northern Mariana Islands					,•										
Unweighted base	1251	389	411	412	33	28	4	22	341	1070	150	31	537	219	87
Base: All US Adults	1251	518	336	327	20	13	4	11	544	838	338	75	488	219	90
Completely support	28%	21%	51%	12%	31%	79%	-	34%	22%	32%	20%	11%	59%	14%	5%
Somewhat support	28%	21%	13%	12%	31%	- 19%	- 17%	34% 20%	7%	32% 12%	20%	7%	9%	24%	5%
Somewhat support	7%	8%	2%	14%	5%	4%	1170	20% 4%	9%	6%	12%	5%	4%	24%	15%
Completely oppose	14%	8%	2%	34%	5% 12%	4% 4%	- 32%	4% 18%	7%	6% 18%	6%	5%	4%	20%	15%
Don't know	23%	29%	4%	21%	32%	4% 10%	32% 25%	18% 15%	28%	18%	30%	31%	12%	12%	35%
Not applicable - I have not heard of this territory	23%	29%	16%	21%	32% 9%	10%	25%	15% 9%	28%	19%	24%	31%	12%	19%	35%
Not applicable - I have not heard of this territory Net: Support	38%	25%	64%	9% 26%	9% 42%	3% 79%	26% 17%	9% 53%	20%	44%	24%	45% 19%	68%	38%	20%
Net: Support Net: Oppose	38% 21%	29% 16%	64% 7%	20% 44%	42% 17%	79% 8%	32%	53% 22%	17%	44% 24%	28%	5%	10%	38%	20%
	∠170	1070	1 70	44 70	1170	0%	32%	2270	1770	∠470	1070	3%	1070	3270	31%
or_q1_5. American Samoa	1001														
Unweighted base	1251	389	411	412	33	28	4	22	341	1070	150	31	537	219	87
Base: All US Adults	1251	518	336	327	20	13	1	11	544	838	338	75	488	208	90
Completely support	32%	25%	59%	14%	35%	82%	-	34%	25%	37%	24%	10%	68%	15%	7%
Somewhat support	13%	11%	14%	17%	13%	-	43%	30%	10%	14%	10%	16%	10%	32%	17%
Somewhat oppose	7%	6%	2%	10%	28%	7%	-	4%	7%	6%	10%	-	4%	13%	21%

YouGov What the world thinks

	Puerto	o Rico			
Total	Completely oppose	Don't know	Not applicable I have not heard of this territory	Net: Support	Net: Oppose

How much would you support or oppose the residents of the following US territories being granted the right to vote in the general election for President of the United States?

pr_q1_1. Puerto Rico						
Unweighted base	1251	139	208	45	756	226
Base: All US Adults	1251	128	241	69	696	219
Completely support	39%	4%	11%	-	65%	6%
Somewhat support	13%	4%	13%	-	15%	9%
Somewhat oppose	7%	6%	3%	-	6%	18%
Completely oppose	15%	75%	10%	-	7%	51%
Don't know	18%	11%	63%	-	6%	16%
Not applicable - I have not heard of this territory	8%	-	-	100%	-	-
Net: Support	52%	8%	24%	-	81%	15%
Net: Oppose	22%	82%	13%	-	14%	69%
pr_q1_2. Guam						
Unweighted base	1251	139	208	45	756	226
Base: All US Adults	1251	128	241	69	696	219
Completely support	31%	3%	8%	-	51%	6%
Somewhat support	12%	8%	8%	-	16%	11%
Somewhat oppose	6%	4%	4%	-	6%	11%
Completely oppose	17%	70%	12%	-	9%	51%
Don't know	25%	16%	61%	-	15%	20%
Not applicable - I have not heard of this territory	9%	-	6%	100%	2%	1%
Net: Support	44%	10%	17%	-	67%	17%
Net: Oppose	23%	74%	15%	_	16%	63%
pr_q1_3. US Virgin Islands						
Unweighted base	1251	139	208	45	756	226
Base: All US Adults	1251	128	241	69	696	219
Completely support	36%	5%	14%	-	58%	7%
Somewhat support	13%	9%	9%		17%	12%
Somewhat oppose	8%	13%	3%	_	7%	19%
Completely oppose	13%	58%	10%		7%	42%
Don't know	21%	16%	57%	_	11%	19%
Not applicable - I have not heard of this territory	8%	-	6%	100%	1%	1%
Net: Support	50%	14%	24%		75%	19%
Net: Oppose	21%	70%	13%		14%	61%
pr_q1_4. Northern Mariana Islands	2170	1070	1070		1170	0170
Unweighted base	1251	139	208	45	756	226
Base: All US Adults	1251	128	241	69	696	219
Completely support	28%	2%	9%	-	45%	3%
Somewhat support	11%	8%	6%	-	13%	11%
Somewhat oppose	7%	7%	4%	-	9%	11%
Completely oppose	14%	63%	10%	-	7%	43%
Don't know	23%	15%	53%	-	14%	24%
Not applicable - I have not heard of this territory	18%	5%	18%	100%	11%	8%
Net: Support	38%	10%	16%	-	59%	14%
Net: Oppose	21%	70%	14%	-	16%	54%
pr_q1_5. American Samoa						
Unweighted base	1251	139	208	45	756	226
Base: All US Adults	1251	128	200	69	696	219
Completely support	32%	5%	10%	03	52%	6%
Somewhat support	13%	7%	9%	-	16%	11%
Somewhat support	1370	1 70	970		1070	11%0

YouGov RealTime

Puerto Rico and Washington D.C. Statehood

YouGov What the world thinks		Ge	ender		Age			Reg	jion			R	ace		
	Total	Male	Female	18-34	35-54	55+	Northeast	Midwest	South	West	White	Black	Hispanic	Other (NET)	No HS, Hig school graduate
Completely oppose	14%	15%	13%	7%	13%	20%	11%	17%	15%	12%	17%	6%	10%	6%	16%
Don't know	22%	20%	25%	22%	24%	21%	26%	21%	23%	20%	21%	30%	18%	27%	29%
Not applicable - I have not heard of this territory	12%	8%	17%	15%	13%	10%	12%	13%	15%	9%	10%	17%	22%	13%	20%
Net: Support	45%	47%	42%	48%	43%	44%	40%	44%	43%	51%	45%	41%	44%	46%	31%
Net: Oppose	21%	25%	17%	15%	20%	25%	23%	22%	19%	20%	24%	12%	15%	13%	20%
stateawareany. Know any states? THIS IS SHOWN ONLY IN TEST MODE															
Unweighted base	1251	567	684	371	397	483	229	242	469	311	869	135	161	86	448
Base	1251	608	643	370	390	491	239	246	466	301	842	165	141	103	493
No	6%	5%	6%	7%	7%	4%	3%	5%	9%	3%	4%	8%	10%	5%	8%
Yes	94%	95%	94%	93%	93%	96%	97%	95%	91%	97%	96%	92%	90%	95%	92%
If the residents of these territories wanted it, how much would you support or oppose the following US territories being granted statehood? rpr_q2_1. Puerto Rico															
Unweighted base	1235	565	670	362	394	479	227	237	462	309	867	129	154	85	434
Base: All US Adults	1225	601	623	356	384	485	235	236	457	297	839	154	132	100	469
Completely support	40%	42%	38%	37%	40%	41%	34%	42%	42%	40%	42%	38%	37%	31%	26%
Somewhat support	17%	17%	17%	20%	15%	16%	23%	17%	12%	19%	16%	18%	22%	18%	17%
Somewhat oppose	7%	10%	5%	10%	7%	6%	12%	5%	6%	7%	7%	5%	7%	14%	7%
Completely oppose	10%	12%	9%	6%	8%	16%	6%	9%	13%	12%	12%	4%	7%	10%	11%
Don't know	20%	15%	25%	20%	22%	17%	22%	22%	18%	19%	19%	27%	17%	21%	30%
Not applicable - I have not heard of this territory	6%	5%	6%	7%	7%	4%	3%	5%	9%	3%	5%	8%	10%	5%	8%
Net: Support	57%	59%	55%	57%	56%	58%	56%	59%	54%	59%	58%	55%	59%	50%	43%
Net: Oppose	18%	22%	14%	16%	15%	21%	18%	14%	19%	19%	19%	10%	14%	24%	18%
rpr_q2_2. Guam															
Unweighted base	1217	555	662	355	387	475	221	234	457	305	858	128	151	80	423
Base: All US Adults	1207	587	620	349	375	482	229	233	454	291	832	154	127	94	458
Completely support	30%	33%	28%	29%	33%	30%	27%	35%	28%	33%	33%	30%	21%	24%	21%
Somewhat support	16%	15%	17%	18%	14%	17%	19%	18%	15%	16%	16%	15%	24%	12%	14%
Somewhat oppose	9%	12%	6%	11%	7%	8%	13%	5%	8%	9%	8%	8%	8%	15%	7%
Completely oppose	11%	13%	9%	9%	8%	15%	7%	10%	14%	10%	11%	3%	9%	22%	11%
Don't know	28%	22%	33%	26%	31%	26%	32%	27%	26%	28%	27%	36%	27%	22%	38%
Not applicable - I have not heard of this territory	6%	5%	6%	7%	7%	4%	3%	6%	9%	3%	5%	8%	11%	5%	9%
Net: Support	47%	48%	46%	47%	47%	47%	45%	53%	43%	49%	49%	45%	45%	35%	35%
Net: Oppose	20%	25%	15%	20%	15%	23%	20%	15%	22%	19%	20%	11%	17%	38%	18%
rpr_q2_3. US Virgin Islands															
Unweighted base	1228	562	666	358	391	479	227	238	458	305	861	129	154	84	431
Base: All US Adults	1218	599	619	352	381	485	234	239	452	292	830	156	132	100	468
Completely support	33%	34%	32%	33%	34%	32%	28%	39%	30%	37%	34%	39%	25%	30%	21%
Somewhat support	19%	19%	18%	18%	17%	20%	26%	15%	19%	15%	20%	13%	20%	18%	16%
Somewhat oppose	8%	9%	6%	11%	6%	6%	8%	5%	7%	10%	8%	6%	10%	7%	7%
Completely oppose	9%	11%	7%	6%	6%	14%	6%	9%	11%	9%	10%	4%	6%	16%	9%
Don't know	26%	22%	30%	25%	30%	24%	29%	26%	24%	26%	25%	29%	29%	24%	37%
Not applicable - I have not heard of this territory	6%	5%	6%	7%	7%	4%	3%	5%	9%	3%	5%	8%	10%	5%	8%
Net: Support	52%	53%	51%	51%	51%	53%	54%	54%	48%	53%	53%	52%	45%	47%	38%
Net: Oppose	17%	21%	13%	17%	13%	20%	14%	14%	18%	19%	17%	10%	16%	23%	17%
rpr_q2_4. Northern Mariana Islands											_				
Unweighted base	1108	528	580	324	352	432	209	213	419	267	785	111	142	70	379
Base: All US Adults	1099	561	538	324	343	435	219	213	413	258	760	134	123	82	407
Completely support	30%	30%	29%	32%	31%	27%	25%	33%	27%	34%	30%	29%	26%	31%	19%
Somewhat support	16%	15%	16%	18%	13%	16%	19%	13%	14%	17%	15%	11%	20%	19%	19%
Contemnal support											9%	9%		8%	8%
Somewhat oppose	9%	12%	5%	10%	8%	8%	9%	8%	8%	10%			8%		

YouGov What the world thinks		Educa	tion							Marital Status					
	Total	Some college, 2-year	4-year	Post Grad	Married	Civil Partnership	Living together, not married or civil partnership	In a relationship, not living together	NET: In a relationship	Single	Divorced	Widowed	Separated	Other	Prefer not t say
Completely oppose	14%	13%	10%	13%	16%	12%	17%	10%	16%	8%	21%	15%	12%	-	7%
Don't know	22%	19%	16%	18%	22%	10%	24%	12%	21%	25%	21%	20%	15%	75%	3%
Not applicable - I have not heard of this territory	12%	12%	2%	5%	10%	-	8%	26%	10%	17%	6%	11%	29%	25%	40%
Net: Support	45%	48%	62%	59%	45%	75%	45%	52%	46%	43%	44%	41%	40%	-	45%
Net: Oppose stateawareany. Know any states? THIS IS SHOWN ONLY IN TEST MODE	21%	22%	21%	18%	23%	15%	24%	10%	22%	15%	28%	28%	16%	-	12%
Unweighted base	1251	421	238	144	652	21	82	24	779	300	94	47	14	3	14
Base	1251	408	220	130	621	23	79	21	745	315	97	49	16	7	22
No	6%	6%	1%	3%	5%	-	-	4%	4%	7%	4%	5%	24%	25%	30%
Yes	94%	94%	99%	97%	95%	100%	100%	96%	96%	93%	96%	95%	76%	75%	70%
If the residents of these territories wanted it, how much would you support or oppose the following US territories being granted statehood? rpr_q2_1. Puerto Rico															
Unweighted base	1235	419	238	144	645	21	79	22	767	298	93	47	14	2	14
Base: All US Adults	1225	405	220	130	610	23	75	19	727	313	96	49	16	3	22
Completely support	40%	44%	52%	54%	42%	45%	37%	45%	41%	39%	38%	35%	42%	35%	19%
Somewhat support	17%	17%	16%	19%	16%	25%	20%	23%	17%	17%	18%	25%	14%	-	8%
Somewhat oppose	7%	9%	6%	6%	6%	13%	12%	9%	7%	10%	4%	8%	-	-	22%
Completely oppose	10%	9%	13%	8%	13%	8%	14%	11%	13%	4%	13%	22%	-	-	3%
Don't know	20%	15%	12%	9%	19%	9%	17%	7%	18%	24%	23%	6%	20%	-	19%
Not applicable - I have not heard of this territory	6%	6%	1%	3%	5%	-	-	4%	4%	7%	4%	5%	24%	65%	30%
Net: Support	57%	61%	68%	73%	58%	71%	57%	68%	58%	56%	56%	60%	56%	35%	26%
Net: Oppose	18%	18%	19%	15%	18%	20%	26%	21%	19%	14%	17%	30%	-	-	25%
rpr_q2_2. Guam															
Unweighted base	1217	414	238	142	639	21	79	23	762	286	93	47	14	2	13
Base: All US Adults	1207	400	220	129	608	23	76	20	727	294	96	49	16	3	21
Completely support	30%	34% 16%	38% 18%	39%	33%	40%	30%	21%	33%	28%	25%	24%	42%	-	17%
Somewhat support Somewhat oppose	16% 9%	11%	9%	26% 6%	16% 9%	9% 10%	15% 3%	10% 15%	16% 8%	15% 9%	22% 9%	32% 10%	14%	-	27%
Completely oppose	9% 11%	9%	13%	10%	9%	7%	16%	15% 8%	12%	9% 10%	11%	10%	-	-	6%
Don't know	28%	24%	21%	16%	26%	34%	36%	41%	27%	31%	29%	12%	20%	35%	19%
Not applicable - I have not heard of this territory	6%	6%	1%	4%	5%	34%	3078	41%	4%	7%	4%	5%	20%	65%	31%
Not applicable - Thave not near 0 of this territory Net: Support	47%	50%	56%	65%	49%	49%	45%	31%	48%	43%	48%	56%	56%		17%
Net: Oppose	20%	21%	23%	16%	20%	17%	19%	24%	20%	18%	20%	22%			33%
rpr_q2_3. US Virgin Islands	2070	2170	2070	1070	2070		1070	2.770	2070	1070	2070	22/0			0070
Unweighted base	1228	416	238	143	644	21	80	23	768	294	92	47	12	3	12
Base: All US Adults	1218	401	220	129	610	23	77	20	730	306	92	49	14	7	20
Completely support	33%	38%	43%	45%	35%	42%	33%	31%	35%	30%	30%	33%	46%	13%	35%
Somewhat support	19%	20%	18%	25%	20%	15%	20%	10%	20%	17%	20%	22%	6%	-	3%
Somewhat oppose	8%	7%	8%	8%	7%	11%	3%	3%	7%	9%	6%	12%	-	-	10%
Completely oppose	9%	8%	12%	9%	10%	3%	13%	11%	10%	6%	11%	14%	-	-	3%
Don't know	26%	22%	18%	11%	23%	29%	31%	41%	24%	31%	29%	14%	22%	62%	15%
Not applicable - I have not heard of this territory	6%	6%	1%	4%	5%	-	-	4%	4%	7%	4%	5%	26%	25%	34%
Net: Support	52%	57%	61%	69%	55%	57%	53%	42%	54%	47%	50%	55%	52%	13%	38%
Net: Oppose	17%	15%	20%	16%	18%	14%	17%	14%	17%	15%	17%	26%	-	-	13%
rpr_q2_4. Northern Mariana Islands															
Unweighted base	1108	378	214	137	583	19	70	19	691	264	84	42	12	2	13
Base: All US Adults	1099	369	200	122	552	21	70	17	659	271	87	43	14	3	22
Completely support	30%	34%	38%	38%	31%	45%	31%	31%	31%	29%	19%	22%	47%	-	38%
Somewhat support	16%	15%	18%	25%	18%	29%	11%	15%	17%	11%	19%	25%	7%	-	-
Somewhat oppose	9%	10%	9%	7%	8%	8%	5%	-	8%	11%	10%	9%	4%	-	9%
Completely oppose	10%	8%	12%	8%	12%	5%	15%	10%	12%	7%	10%	14%	-	-	3%

YouGov What the world thinks			Parent o	or guardian of any	/ children			Inco	me						
	Total	Younger than 18	18 or over	NET: Any age	Not a parent / guardian	Don't know / Prefer not to say	Under \$40k	\$40k to \$80k	\$80k+	Don't know / Prefer not to say	Facebook	Twitter	LinkedIn	Google+	MySpace
Completely oppose	14%	12%	20%	16%	11%	11%	10%	17%	15%	15%	14%	11%	14%	12%	6%
Don't know	22%	20%	23%	22%	22%	21%	24%	24%	12%	29%	21%	18%	17%	23%	19%
Not applicable - I have not heard of this territory	12%	16%	9%	12%	11%	30%	18%	11%	4%	13%	12%	8%	4%	11%	9%
Net: Support	45%	47%	41%	43%	51%	24%	41%	40%	60%	38%	47%	54%	57%	47%	54%
Net: Oppose stateawareany. Know any states? THIS IS SHOWN ONLY IN	21%	18%	27%	23%	17%	25%	17%	24%	24%	20%	20%	20%	23%	19%	17%
TEST MODE															
Unweighted base	1251	326	424	707	496	48	391	364	339	157	980	500	386	238	72
Base	1251	301	417	677	498	77	449	338	284	180	940	464	343	237	65
No	6%	10%	3%	6%	3%	20%	9%	4%	0%	6%	5%	3%	1%	6%	3%
Yes	94%	90%	97%	94%	97%	80%	91%	96%	100%	94%	95%	97%	99%	94%	97%
If the residents of these territories wanted it, how much would you support or oppose the following US territories being granted statehood? rpr_q2_1. Puerto Rico															
Unweighted base	1235	319	421	697	491	47	383	362	337	153	968	498	385	234	71
Base: All US Adults	1225	292	410	661	489	75	437	335	281	171	921	461	341	232	63
Completely support	40%	40%	40%	40%	44%	15%	36%	39%	53%	30%	41%	51%	49%	44%	47%
Somewhat support	17%	14%	17%	16%	18%	17%	18%	18%	18%	13%	17%	13%	19%	16%	19%
Somewhat oppose	7%	7%	6%	6%	9%	8%	7%	8%	7%	8%	7%	7%	7%	5%	7%
Completely oppose	10%	9%	14%	12%	8%	15%	7%	14%	10%	13%	9%	9%	13%	9%	4%
Don't know	20%	19%	21%	20%	18%	25%	23%	16%	12%	29%	20%	17%	11%	19%	20%
Not applicable - I have not heard of this territory	6%	10%	3%	6%	3%	20%	10%	4%	0%	6%	5%	3%	1%	6%	4%
Net: Support	57%	54%	57%	56%	62%	32%	54%	57%	70%	43%	59%	64%	68%	60%	66%
Net: Oppose	18%	16%	20%	18%	17%	22%	14%	22%	17%	21%	16%	16%	20%	15%	10%
rpr_q2_2. Guam															-
Unweighted base	1217	317	412	687	484	46	374	357	335	151	954	488	384	234	71
Base: All US Adults	1207	292	400	652	482	72	426	331	279	171	910	451	341	233	64
Completely support Somewhat support	30% 16%	31% 17%	30% 17%	30% 18%	34% 17%	13% 3%	29% 14%	28% 18%	43% 18%	18% 16%	32% 18%	40% 17%	39% 19%	34% 16%	47% 14%
Somewhat oppose	9%	7%	8%	8%	8%	28%	14%	7%	10%	8%	8%	7%	9%	6%	5%
Completely oppose	11%	9%	13%	11%	11%	28%	7%	16%	9%	14%	10%	9%	12%	8%	5%
Don't know	28%	26%	29%	28%	28%	26%	31%	25%	20%	37%	28%	23%	12%	31%	25%
Not applicable - I have not heard of this territory	6%	10%	3%	6%	3%	21%	10%	5%	0%	6%	5%	3%	1%	6%	4%
Net: Support	47%	48%	47%	48%	50%	17%	43%	47%	61%	35%	49%	57%	58%	49%	61%
Net: Oppose	20%	16%	21%	19%	18%	36%	16%	24%	19%	22%	17%	17%	21%	13%	10%
rpr_q2_3. US Virgin Islands															1
Unweighted base	1228	318	420	695	488	45	380	357	338	153	961	494	385	236	69
Base: All US Adults	1218	292	411	662	484	73	433	330	283	173	916	457	342	235	62
Completely support	33%	35%	33%	33%	35%	17%	31%	31%	44%	24%	35%	45%	43%	39%	45%
Somewhat support	19%	15%	20%	18%	21%	8%	19%	20%	18%	15%	20%	16%	20%	16%	14%
Somewhat oppose	8%	9%	7%	7%	7%	16%	7%	8%	9%	5%	6%	8%	10%	6%	8%
Completely oppose	9%	7%	11%	10%	9%	8%	5%	14%	9%	13%	8%	8%	10%	7%	4%
Don't know	26%	24%	26%	25%	26%	31%	29%	22%	19%	36%	25%	20%	17%	26%	26%
Not applicable - I have not heard of this territory	6%	10%	3%	6%	3%	21%	10%	5%	0%	6%	5%	3%	1%	6%	4%
Net: Support	52%	50%	53%	52%	56%	25%	50%	51%	62%	40%	55%	61%	62%	55%	58%
Net: Oppose	17%	16%	18%	17%	15%	24%	11%	22%	18%	18%	15%	16%	20%	13%	12%
rpr_q2_4. Northern Mariana Islands								1		1					
Unweighted base	1108	292	382	633	433	42	343	313	316	136	872	449	358	213	64
Base: All US Adults	1099	263	372	596	434	69	391	292	262	154	827	414	318	209	58
Completely support	30%	32%	29%	30%	31%	21%	28%	27%	40%	21%	31%	42%	39%	36%	48%
Somewhat support	16%	15%	15%	15%	18%	9%	14%	17%	20%	10%	16%	15%	19%	12%	21%
Somewhat oppose	9%	7%	8%	8%	8%	21%	9%	8%	9%	8%	7%	7%	9%	9%	5%
Completely oppose	10%	9%	13%	11%	10%	8%	7%	14%	10%	14%	10%	9%	11%	7%	4%

YOUGOV What the world thinks				Social	networks memb	ership									
what the work thinks	Total	Pinterest	Tumbir	Instagram	Snapchat	Reddit	WeChat	Qzone	Meetup	Weibo	Other	Don't know	Not applicable I am not currently a member of any social	Democrat	Republica
Completely oppose	14%	12%	7%	9%	8%	7%	8%	-	6%	30%	14%	10%	17%	5%	29%
Don't know	22%	25%	20%	21%	15%	15%	24%	22%	16%	13%	11%	77%	23%	16%	23%
Not applicable - I have not heard of this territory	12%	11%	10%	12%	15%	5%	-	-	-	-	3%	-	18%	10%	6%
Net: Support	45%	44%	56%	50%	50%	62%	64%	78%	73%	52%	65%	13%	33%	65%	32%
Net: Oppose stateawareany. Know any states? THIS IS SHOWN ONLY IN TEST MODE	21%	20%	15%	17%	19%	18%	12%	-	10%	35%	22%	10%	26%	9%	39%
Unweighted base	1251	413	125	503	260	133	13	10	27	12	38	8	113	440	324
Base	1251	406	124	478	233	117	11	12	24	11	32	10	129	412	290
No	6%	5%	5%	5%	5%	1%	-	-	-	-	-	-	12%	3%	2%
Yes	94%	95%	95%	95%	95%	99%	100%	100%	100%	100%	100%	100%	88%	97%	98%
If the residents of these territories wanted it, how much would you support or oppose the following US territories being granted statehood? rpr_q2_1. Puerto Rico															
Unweighted base	1235	412	125	499	256	132	13	10	27	12	38	8	110	437	323
Base: All US Adults	1225	405	124	472	227	115	11	12	24	11	32	10	123	409	290
Completely support	40%	40%	55%	41%	41%	51%	31%	11%	66%	23%	53%	-	32%	58%	24%
Somewhat support	17%	18%	8%	16%	18%	22%	56%	78%	34%	41%	29%	6%	13%	19%	19%
Somewhat oppose	7%	6%	9%	7%	7%	10%	-	5%	-	-	2%	10%	8%	4%	11%
Completely oppose	10%	10%	6%	7%	8%	6%	-	-	-	-	12%	18%	15%	3%	18%
Don't know	20%	23%	18%	23%	21%	11%	13%	5%	-	36%	4%	66%	19%	12%	25%
Not applicable - I have not heard of this territory	6%	5%	5%	5%	5%	1%	-	-	-	-	-	-	12%	3%	2%
Net: Support	57%	58%	62%	57%	60%	73%	87%	89%	100%	64%	82%	6%	45%	77%	43%
Net: Oppose	18%	15%	15%	15%	15%	15%	-	5%	-	-	14%	28%	23%	7%	30%
rpr_q2_2. Guam	1017	10.1	100	100	050	100	10	10	07	10	07	7	110	100	011
Unweighted base Base: All US Adults	1217 1207	404 394	122 121	486 456	253 223	129 113	13 11	10 12	27 24	12 11	37 31	10	110 123	433 406	314 282
Completely support	30%	394	48%	34%	37%	43%	39%	23%	54%	39%	31%	-	24%	406	282
Somewhat support	16%	15%	40%	15%	16%	43%	39%	41%	25%	50%	18%	-	14%	42%	18%
Somewhat oppose	9%	7%	6%	8%	8%	7%	11%	4178	7%	5%	11%	10%	10%	5%	13%
Completely oppose	11%	9%	12%	9%	10%	12%	-	-	3%	-	15%	19%	15%	4%	17%
Don't know	28%	30%	20%	29%	25%	21%	13%	36%	11%	6%	26%	70%	25%	25%	28%
Not applicable - I have not heard of this territory	6%	5%	5%	5%	5%	1%	-	-	-	-	-	-	12%	3%	2%
Net: Support	47%	49%	56%	48%	53%	60%	75%	64%	79%	89%	49%		38%	62%	39%
Net: Oppose	20%	16%	19%	17%	18%	18%	11%	-	10%	5%	26%	30%	24%	10%	30%
rpr_q2_3. US Virgin Islands															1
Unweighted base	1228	408	123	491	253	131	12	10	26	10	38	8	112	433	322
Base: All US Adults	1218	402	122	464	226	114	11	12	23	7	32	10	127	405	286
Completely support	33%	36%	52%	37%	37%	41%	39%	11%	60%	32%	39%	-	22%	47%	22%
Somewhat support	19%	18%	8%	16%	16%	15%	34%	34%	20%	36%	21%	-	18%	19%	22%
Somewhat oppose	8%	6%	8%	8%	9%	14%	13%	7%	9%	23%	6%	10%	10%	5%	10%
Completely oppose	9%	7%	10%	7%	7%	5%	-	5%	-	-	9%	18%	13%	4%	14%
Don't know	26%	27%	18%	27%	26%	24%	14%	42%	11%	9%	25%	72%	26%	21%	29%
Not applicable - I have not heard of this territory	6%	5%	5%	5%	5%	1%	-	-	-	-	-	-	12%	3%	2%
Net: Support	52%	55%	60%	53%	53%	56%	72%	45%	80%	68%	60%	-	39%	66%	44%
Net: Oppose	17%	13%	18%	15%	16%	19%	13%	12%	9%	23%	16%	28%	23%	9%	24%
rpr_q2_4. Northern Mariana Islands		1		1			1		1						1
Unweighted base	1108	357	109	444	224	115	13	10	26	12	36	7	104	385	294
Base: All US Adults	1099	353	109	424	198	102	11	12	23	11	30	10	117	361	266
Completely support	30%	34%	53%	35%	39%	43%	31%	22%	56%	28%	29%	7%	22%	42%	21%
Somewhat support	16%	13%	8%	14%	13%	18%	39%	67%	24%	27%	31%	-	15%	19%	15%
Somewhat oppose	9%	8%	9%	6%	9%	10%	16%	-	8%	39%	9%	10%	10%	5%	12%
Completely oppose	10%	8%	5%	10%	8%	6%	· ·	-	-	-	13%	12%	15%	5%	17%

YouGov What the world thinks		Political Party						Political	Viewpoint					2012 Presid	lential Vote
	Total	Independent	Other	Not sure	Very liberal	Liberal	Moderate	Conservative	Very conservative	Not sure	NET: Liberal	NET: Conservative	Barack Obama	Mitt Romney	Other candidate
Completely oppose	14%	16%	15%	3%	3%	3%	13%	27%	34%	1%	3%	30%	7%	38%	23%
Don't know	22%	22%	29%	36%	14%	19%	18%	23%	25%	37%	17%	24%	15%	22%	20%
Not applicable - I have not heard of this territory	12%	11%	7%	40%	7%	10%	8%	6%	6%	41%	8%	6%	9%	4%	-
Net: Support	45%	41%	49%	17%	73%	64%	52%	28%	31%	20%	68%	29%	65%	25%	57%
Net: Oppose stateawareany. Know any states? THIS IS SHOWN ONLY IN TEST MODE	21%	26%	15%	7%	6%	8%	22%	42%	38%	2%	7%	40%	12%	49%	23%
Unweighted base	1251	354	47	86	164	202	363	221	184	117	366	405	527	311	24
Base	1251	354	51	143	139	188	365	208	173	179	327	381	457	259	16
No	6%	6%	3%	19%	4%	5%	2%	3%	3%	19%	5%	3%	4%	1%	-
Yes	94%	94%	97%	81%	96%	95%	98%	97%	97%	81%	95%	97%	96%	99%	100%
If the residents of these territories wanted it, how much would you support or oppose the following US territories being granted statehood? rpr_q2_1. Puerto Rico	4005	348	47	80	163	201	359	221	181	110	364	402	521	310	
Unweighted base Base: All US Adults	1235 1225	348	47 51	129	138	187	361	208	170	162	304	377	450	258	24 16
Completely support	40%	40%	37%	129	67%	61%	42%	19%	32%	22%	64%	25%	57%	258	46%
Somewhat support	40%	16%	8%	12%	10%	16%	20%	24%	16%	9%	14%	21%	21%	18%	40% 9%
Somewhat oppose	7%	8%	9%	7%	1%	6%	6%	15%	7%	8%	4%	12%	4%	10%	-
Completely oppose	10%	15%	14%	3%	4%	2%	9%	21%	22%	2%	3%	22%	5%	26%	15%
Don't know	20%	15%	29%	40%	13%	9%	21%	17%	19%	39%	11%	18%	9%	20%	30%
Not applicable - I have not heard of this territory	6%	6%	3%	21%	4%	5%	2%	3%	3%	21%	5%	3%	4%	1%	-
Net: Support	57%	56%	46%	29%	77%	77%	62%	44%	49%	30%	77%	46%	78%	43%	55%
Net: Oppose	18%	23%	23%	10%	5%	8%	15%	36%	30%	9%	7%	33%	9%	36%	15%
rpr_q2_2. Guam															
Unweighted base	1217	348	47	75	164	199	354	221	175	104	363	396	521	302	24
Base: All US Adults	1207	348	51	120	139	185	355	208	165	155	324	373	452	252	16
Completely support	30%	31%	27%	11%	54%	38%	33%	21%	24%	14%	45%	22%	45%	22%	37%
Somewhat support	16%	14%	10%	12%	12%	21%	17%	21%	15%	10%	17%	18%	18%	21%	-
Somewhat oppose	9%	8%	7%	13%	5%	8%	9%	14%	8%	8%	7%	11%	7%	10%	7%
Completely oppose	11%	15%	19%	2%	6%	4%	11%	19%	23%	1%	5%	20%	6%	23%	13%
Don't know	28%	25%	34%	40%	19%	25%	29%	23%	27%	44%	22%	25%	19%	23%	43%
Not applicable - I have not heard of this territory	6%	6%	3%	22%	4%	5%	2%	3%	3%	22%	5%	3%	4%	1%	-
Net: Support	47%	46%	37%	23%	66%	59%	50%	41%	40%	24%	62%	41%	63%	43%	37%
Net: Oppose	20%	23%	26%	15%	11%	11%	19%	33%	30%	9%	11%	32%	13%	33%	20%
rpr_q2_3. US Virgin Islands															
Unweighted base	1228 1218	349 350	47	77 127	164 139	199 185	353 351	220 206	183 172	109 164	363 324	403 378	520 450	309 255	24
Base: All US Adults	33%	33%	51 27%	127	54%	44%	36%	206	29%	164	48%	25%	450	20%	16 35%
Completely support Somewhat support	33% 19%	19%	21%	10%	54% 15%	21%	18%	22%	29%	15%	48%	23%	49%	20%	35%
Somewhat oppose	8%	9%	7%	7%	6%	6%	10%	8%	7%	6%	6%	7%	6%	10%	7%
Completely oppose	9%	12%	19%	2%	4%	4%	8%	18%	18%	1%	4%	18%	6%	20%	13%
Don't know	26%	22%	36%	41%	18%	20%	26%	22%	26%	46%	19%	24%	15%	25%	43%
Not applicable - I have not heard of this territory	6%	6%	3%	21%	4%	5%	2%	3%	3%	21%	5%	3%	4%	1%	-
Net: Support	52%	52%	35%	29%	68%	65%	54%	49%	47%	26%	66%	48%	68%	44%	37%
Net: Oppose	17%	21%	26%	9%	10%	11%	18%	26%	25%	7%	10%	26%	12%	30%	20%
rpr_q2_4. Northern Mariana Islands															
Unweighted base	1108	320	41	68	153	174	328	197	167	89	327	364	476	284	23
Base: All US Adults	1099	321	42	109	131	163	334	183	156	132	294	339	413	237	16
Completely support	30%	27%	31%	19%	53%	36%	31%	21%	25%	15%	43%	23%	42%	20%	35%
Somewhat support	16%	15%	8%	12%	16%	20%	14%	22%	15%	8%	18%	19%	20%	17%	3%
Somewhat oppose	9%	10%	10%	8%	4%	8%	11%	9%	9%	6%	6%	9%	6%	12%	5%
Completely oppose	10%	14%	10%	1%	3%	4%	10%	17%	23%	3%	4%	20%	7%	23%	13%

YouGov What the world thinks					201	6 Presidential	Vote			Ň	oting Registra	tion			
	Total	I did not vote	Hillary Clinton	Donald Trump	Gary Johnson	Jill Stein	Evan McMullin	Other	Did not vote for President	Yes	No	Don't know	Completely support	Somewhat support	Somewha oppose
Completely oppose	14%	8%	5%	35%	22%	4%	32%	18%	7%	18%	6%	· ·	4%	13%	19%
Don't know	22%	29%	15%	19%	2%	7%	25%	15%	30%	18%	29%	41%	9%	22%	29%
Not applicable - I have not heard of this territory	12%	20%	6%	5%	-	-	-	-	22%	7%	22%	34%	5%	5%	6%
Net: Support	45%	37%	72%	31%	48%	82%	43%	63%	35%	51%	33%	25%	78%	46%	24%
Net: Oppose	21%	14%	7%	45%	50%	11%	32%	22%	14%	24%	16%	-	8%	26%	40%
stateawareany. Know any states? THIS IS SHOWN ONLY IN TEST MODE															
Unweighted base	1251	389	411	412	33	28	4	22	341	1070	150	31	537	219	87
Base	1251	518	336	327	20	13	1	11	544	838	338	75	488	208	90
No	6%	9%	1%	2%	-	-	-	-	11%	2%	9%	25%	-	-	-
Yes If the residents of these territories wanted it, how much	94%	91%	99%	98%	100%	100%	100%	100%	89%	98%	91%	75%	100%	100%	100%
would you support or oppose the following US territories being granted statehood? rpr_q2_1. Puerto Rico															
Unweighted base	1235	380	410	410	33	28	4	22	328	1066	142	27	537	219	87
Base: All US Adults	1225	501	335	325	20	13	1	11	521	833	326	66	488	208	90
Completely support	40%	32%	67%	22%	52%	82%	49%	48%	32%	45%	32%	8%	100%	-	-
Somewhat support	17%	14%	15%	21%	7%	-	26%	33%	16%	18%	16%	9%	•	100%	-
Somewhat oppose	7% 10%	9% 8%	3% 4%	11% 25%	24%	12%	-	-	7% 5%	6% 13%	8% 6%	13%	-		100%
Completely oppose Don't know	20%	29%	4%	25%	12% 4%	3% 4%	25%	9% 10%	28%	15%	27%	40%		-	-
Not applicable - I have not heard of this territory	6%	9%	1%	2%	4%	4%	20%	-	11%	2%	10%	29%			
Not applicable - Mave not neard of this territory Net: Support	57%	45%	82%	43%	59%	82%	75%	81%	48%	63%	48%	17%	100%	100%	
Net: Oppose	18%	17%	8%	37%	37%	14%	-	9%	12%	19%	15%	13%	-	-	100%
rpr_q2_2. Guam								- / -						1	
Unweighted base	1217	370	406	402	33	28	4	22	322	1051	137	29	527	214	85
Base: All US Adults	1207	486	331	319	20	13	1	11	512	822	315	69	477	203	89
Completely support	30%	21%	50%	20%	48%	71%	49%	52%	22%	35%	23%	6%	72%	8%	8%
Somewhat support	16%	13%	16%	21%	-	4%	26%	25%	14%	18%	12%	13%	10%	60%	13%
Somewhat oppose	9%	10%	6%	12%	18%	9%	-	4%	9%	8%	9%	10%	3%	13%	49%
Completely oppose	11%	9%	5%	22%	28%	3%	-	9%	7%	13%	7%	6%	2%	4%	16%
Don't know	28%	38%	22%	23%	6%	13%	25%	10%	36%	23%	38%	38%	13%	16%	14%
Not applicable - I have not heard of this territory	6%	9%	1%	2%	-	-	-	-	12%	2%	10%	28%	-	-	-
Net: Support	47%	34%	66%	41%	48%	76%	75%	77%	37%	54%	35%	19%	82%	68%	21%
Net: Oppose	20%	19%	11%	34%	46%	12%	-	13%	16%	21%	17%	15%	5%	17%	65%
rpr_q2_3. US Virgin Islands															
Unweighted base	1228	375	407	411	33	28	4	22	323	1060	139	29	532	217	86
Base: All US Adults	1218	498	333	326	20	13	1	11	515	830	318	71	482	207	89
Completely support	33%	25%	55%	19%	47%	76%	49%	52%	26%	38%	25%	16%	77%	6%	12%
Somewhat support	19%	16%	17%	26%	5%	-	26%	18%	16%	21%	16%	5%	11%	63%	25%
Somewhat oppose	8% 9%	8% 6%	4% 6%	11% 19%	35% 7%	12% 3%	-	9% 4%	6% 6%	8% 11%	9% 5%	- 7%	1% 1%	13% 3%	46% 9%
Completely oppose Don't know	9% 26%	36%	17%	19%	7% 6%	3% 10%	25%	4% 17%	36%	21%	35%	45%	1%	3%	9% 8%
Not applicable - I have not heard of this territory	26%	9%	1%	22%	0%	10%	23%	- 17%	12%	21%	10%	45%	9%	1370	0 70
Not applicable - Thave not heard of this territory Net: Support	52%	41%	72%	45%	- 51%	- 76%	75%	70%	41%	58%	41%	21%	- 89%	70%	37%
Net: Oppose	17%	14%	10%	31%	43%	14%	-	13%	11%	19%	13%	7%	2%	15%	56%
rpr_q2_4. Northern Mariana Islands															
Unweighted base	1108	325	360	382	29	27	3	20	287	958	125	25	485	192	76
Base: All US Adults	1099	432	295	303	18	12	1	10	459	750	289	60	435	186	78
Completely support	30%	23%	47%	17%	47%	75%	67%	57%	24%	34%	23%	12%	70%	5%	11%
Somewhat support	16%	12%	17%	19%	10%	-	-	16%	13%	17%	15%	6%	10%	59%	14%
Somewhat oppose	9%	9%	5%	13%	6%	9%	-	5%	8%	10%	8%	-	4%	13%	42%
Completely oppose	10%	7%	7%	23%	5%	3%		10%	5%	13%	7%		1%	5%	10%

What the world thinks		Puert	o Rico			
what the world thinks	Total	Completely oppose	Don't know	Not applicable I have not heard of this territory	Net: Support	A44% 20% 44% 20% 4% 18% 226 219 - 100% 226 219 - 100% 226 219 - 100% 228 3100% 224 217 4% 9% 224 217 4% 9% 224 217 4% 9% 224 217 4% 9% 224 217 4% 9% 224 13% 78% 218 6% 45% 6% 45% 6% 22% 218 6% 45% 6%
Completely oppose	14%	61%	12%	-	7%	44%
Don't know	22%	13%	56%	-	13%	20%
Not applicable - I have not heard of this territory	12%	2%	12%	100%	5%	4%
Net: Support	45%	13%	19%	-	68%	18%
Net: Oppose	21%	72%	14%	-	14%	59%
stateawareany. Know any states? THIS IS SHOWN ONLY IN						
Unweighted base	1251	139	208	45	756	226
Base	1251	128	241	69	696	219
No	6%	-	-	100%	-	-
Yes	94%	100%	100%	-	100%	100%
vould you support or oppose the following US territories being granted statehood? pr_q2_1. Puerto Rico Unweighted base	1235	139	208	45	756	226
Base: All US Adults	1225	128	241	69	696	219
Completely support	40%	-	-	-	70%	-
Somewhat support	17%	-	-	-	30%	-
Somewhat oppose	7%		-	-	-	41%
Completely oppose	10%	100%	-	-	-	59%
Don't know	20%	-	100%	-	-	-
Not applicable - I have not heard of this territory	6%	-	-	100%	-	-
Net: Support	57%	-	-	-	100%	-
Net: Oppose	18%	100%	-	-	-	100%
pr_q2_2. Guam						
Unweighted base	1217	139	197	45	741	224
Base: All US Adults	1207	128	226	69	680	217
Completely support	30%	2%	-	-	53%	4%
Somewhat support	16%	6%	3%	-	25%	9%
Somewhat oppose	9%	15%	1%	-	6%	29%
Completely oppose	11%	72%	2%	-	2%	
Don't know	28%	5%	94%	-	14%	9%
Not applicable - I have not heard of this territory	6%	· ·	-	100%	-	
Net: Support	47%	8%	3%	-	78%	13%
Net: Oppose	20%	87%	3%	-	8%	78%
pr_q2_3. US Virgin Islands						
Unweighted base	1228	139	199	45	749	
Base: All US Adults	1218	128	227	69	689	
Completely support	33%	1%	2%	-	56%	
Somewhat support	19%	11%	1%	-	27%	
Somewhat oppose	8%	13%	0%	-	5%	
Completely oppose	9%	70%	2%	-	1%	
Don't know	26%	5%	94%	-	11%	
Not applicable - I have not heard of this territory	6%	•	-	100%	-	
Net: Support	52%	12%	3%	-	83%	
Net: Oppose	17%	83%	2%	-	6%	71%
pr_q2_4. Northern Mariana Islands						
	1108	130	172	45	677	
Unweighted base			198	69	621	200
Base: All US Adults	1099	122		03		
Base: All US Adults Completely support	30%	1%	2%	-	50%	5%
Base: All US Adults						5% 9% 24%

YouGov RealTime

Puerto Rico and Washington D.C. Statehood

YouGov What the world thinks		Ge	nder		Age			Reg	ion			R	ace		
	Total	Male	Female	18-34	35-54	55+	Northeast	Midwest	South	West	White	Black	Hispanic	Other (NET)	No HS, Higl school graduate
Don't know	29%	25%	34%	27%	34%	28%	35%	29%	29%	25%	30%	36%	27%	20%	39%
Not applicable - I have not heard of this territory	6%	5%	7%	8%	8%	4%	3%	6%	10%	4%	5%	9%	11%	6%	10%
Net: Support	45%	46%	45%	50%	44%	43%	45%	46%	41%	52%	45%	41%	47%	50%	31%
Net: Oppose	19%	24%	13%	16%	14%	25%	17%	19%	20%	20%	20%	14%	15%	24%	20%
rpr_q2_5. American Samoa															
Unweighted base	1177	553	624	342	374	461	212	227	444	294	830	121	147	79	402
Base: All US Adults	1165	588	577	340	366	459	218	227	437	283	798	149	124	94	435
Completely support	32%	34%	31%	34%	34%	29%	28%	38%	28%	37%	33%	33%	24%	33%	21%
Somewhat support	16%	16%	16%	18%	12%	18%	17%	15%	16%	16%	16%	13%	25%	13%	12%
Somewhat oppose	8%	11%	5%	10%	8%	7%	14%	5%	6%	9%	8%	7%	8%	8%	7%
Completely oppose	10%	12%	8%	6%	7%	16%	7%	10%	14%	8%	11%	6%	8%	15%	12%
Don't know	27%	22%	32%	25%	31%	26%	30%	27%	26%	27%	27%	33%	24%	27%	38%
Not applicable - I have not heard of this territory	6%	5%	7%	7%	7%	4%	3%	6%	9%	3%	5%	8%	11%	5%	9%
Net: Support	48%	49%	47%	52%	46%	47%	46%	53%	45%	52%	49%	46%	49%	46%	34%
Net: Oppose	19%	23%	14%	16%	15%	23%	21%	15%	20%	18%	20%	13%	16%	22%	19%
rpr_q3. How much would you support or oppose the District of Columbia (DC) being granted separate statehood?															
Unweighted base	1251	567	684	371	397	483	229	242	469	311	869	135	161	86	448
Base: All US Adults	1251	608	643	370	390	491	239	246	466	301	842	165	141	103	493
Completely support	21%	24%	19%	22%	20%	22%	20%	18%	22%	24%	24%	22%	15%	12%	16%
Somewhat support	13%	13%	12%	16%	14%	10%	20%	11%	10%	13%	12%	10%	15%	22%	11%
Somewhat oppose	10%	10%	10%	13%	9%	8%	12%	10%	10%	7%	10%	8%	14%	9%	11%
Completely oppose	20%	24%	16%	9%	19%	29%	16%	22%	21%	19%	23%	8%	13%	20%	16%
Don't know	36%	29%	43%	40%	38%	31%	32%	39%	36%	37%	31%	53%	43%	37%	47%
Net: Support	34%	38%	31%	38%	35%	32%	40%	29%	33%	37%	36%	32%	30%	34%	26%
Net: Oppose	30%	33%	26%	22%	28%	37%	28%	32%	32%	26%	33%	16%	27%	29%	27%
rpr_q4_coded. You said you Puerto Rico receiving statehood. What are your reasons for your position? Please enter your rationale in the box below, giving as much detail as possible. Unweighted base	980	496	484	282	305	393	183	179	364	254	699	94	120	67	298
Base	913	485	429	258	272	383	176	171	335	231	644	100	96	74	287
Puerto Rico is too different from the US	0%	0%	0%	0%	0%	1%	1%	0%	1%	-	0%	1%	0%		1%
Opposed to colonizing or territories	2%	1%	3%	2%	1%	2%	1%	3%	1%	2%	2%	1%	2%	3%	2%
Puerto Rico has a large population	2%	3%	1%	3%	2%	2%	3%	1%	3%	1%	3%	-	1%	1%	1%
Puerto Rico is too far from America	1%	1%	-	0%	-	1%	1%	2%	0%	-	1%	-	-		1%
Puerto Rico is close to America	2%	1%	2%	2%	2%	2%	1%	0%	3%	2%	2%	-	1%	-	1%
Puerto Rico is already a territory	4%	3%	4%	5%	2%	4%	2%	4%	5%	2%	3%	3%	6%	4%	3%
It would be a liberal state	1%	1%	0%	0%	1%	1%	0%		2%	0%	1%	-	-	1%	1%
No reason to not support	7%	6%	8%	8%	10%	5%	3%	13%	7%	6%	7%	11%	6%	1%	8%
Need to speak English	1%	0%	1%	1%	0%	1%	0%	2%	0%	0%	1%	-	1%		1%
Support if the people want statehood	5%	5%	5%	5%	5%	6%	4%	7%	5%	5%	6%	3%	6%	1%	2%
Benefit to US economy	1%	1%	2%	2%	2%	1%	1%	1%	3%	1%	1%	4%	4%	-	2%
Don't change status quo	2%	2%	2%	2%	2%	2%	1%	4%	2%	1%	2%	1%	1%	1%	2%
They would have to pay more taxes as a state	3%	3%	2%	1%	3%	4%	6%	2%	2%	2%	3%	2%	-	3%	2%
Statehood is overdue	5%	6%	4%	2%	4%	8%	1%	7%	6%	5%	6%	4%	3%	4%	4%
NA	14%	15%	12%	26%	16%	3%	18%	14%	11%	14%	10%	19%	24%	20%	14%
America has enough people	1%	1%	1%	-	1%	1%	1%	-	1%	1%	1%	2%	-	2%	2%
The Puerto Rican government is corrupt	4%	6%	3%	2%	4%	7%	6%	4%	3%	5%	5%	-	4%	3%	5%
They deserve assistance or benefits	7%	4%	10%	8%	5%	8%	6%	7%	8%	6%	8%	8%	3%	8%	8%
Burden on the US economy	6%	7%	5%	4%	4%	8%	4%	5%	9%	2%	5%	2%	4%	14%	5%
There are enough US states	1%	1%	1%	1%	2%	1%	1%	2%	1%	1%	1%	3%	-	-	2%
	1%	1%	1%	0%	1%	1%	1%		1%	1%	1%		2%		1%
They do not pay enough taxes	170	170	170	070	170	1 70	1 70	-	170	1 70	170	-	Z 70	-	170

YouGov What the world thinks		Educa	tion							Marital Status					
	Total	Some college, 2-year	4-year	Post Grad	Married	Civil Partnership	Living together, not married or civil partnership	In a relationship, not living together	NET: In a relationship	Single	Divorced	Widowed	Separated	Other	Prefer not to say
Don't know	29%	26%	22%	19%	26%	14%	38%	39%	27%	34%	38%	24%	15%	35%	19%
Not applicable - I have not heard of this territory	6%	6%	1%	4%	5%	-	-	5%	5%	8%	4%	5%	27%	65%	31%
Net: Support	45%	50%	56%	63%	49%	73%	42%	46%	49%	40%	38%	47%	54%	-	38%
Net: Oppose	19%	18%	21%	15%	20%	13%	20%	10%	20%	18%	20%	23%	4%	-	12%
rpr_q2_5. American Samoa															
Unweighted base	1177	397	236	142	621	21	75	20	737	275	92	45	13	3	12
Base: All US Adults	1165	383	219	128	587	23	73	17	700	282	95	46	15	7	20
Completely support	32%	36%	41%	43%	33%	34%	30%	42%	33%	31%	28%	30%	49%	-	35%
Somewhat support	16%	16%	19%	23%	18%	12%	15%	15%	17%	14%	16%	19%	10%	-	-
Somewhat oppose	8%	10%	9%	6%	8%	3%	4%	4%	7%	11%	7%	11%	-	-	5%
Completely oppose	10%	8%	13%	9%	12%	17%	14%	6%	12%	6%	12%	15%	-	-	15%
Don't know	27%	25%	18%	15%	24%	34%	37%	29%	26%	30%	33%	20%	16%	75%	12%
Not applicable - I have not heard of this territory	6%	6%	1%	4%	5%	-	-	5%	4%	8%	4%	5%	25%	25%	34%
Net: Support	48% 19%	52% 17%	60% 22%	67% 15%	51% 20%	46% 20%	45% 18%	57% 10%	51% 19%	45% 17%	45% 19%	50% 26%	59%	-	35% 20%
Net: Oppose	19%	17%	22%	15%	20%	20%	18%	10%	19%	17%	19%	26%	-	-	20%
rpr_q3. How much would you support or oppose the District of Columbia (DC) being granted separate statehood?															
Unweighted base	1251	421	238	144	652	21	82	24	779	300	94	47	14	3	14
Base: All US Adults	1251	408	220	130	621	23	79	21	745	315	97	49	16	7	22
Completely support	21%	19%	31%	37%	21%	18%	29%	30%	22%	18%	27%	21%	18%	-	28%
Somewhat support	13%	15%	11%	18%	14%	15%	14%	3%	13%	13%	12%	8%	6%	-	20%
Somewhat oppose	10%	10%	8%	9%	9%	7%	12%	7%	9%	11%	13%	14%	-	-	3%
Completely oppose	20%	21%	26%	25%	22%	32%	14%	18%	21%	18%	21%	20%	16%	-	5%
Don't know	36%	36%	25%	12%	34%	28%	32%	42%	34%	39%	28%	37%	61%	100%	44%
Net: Support	34%	34%	42%	54%	35%	33%	43%	33%	36%	31%	38%	29%	23%	-	48%
Net: Oppose	30%	30%	34%	34%	31%	39%	26%	25%	30%	29%	34%	34%	16%	-	7%
rpr_q4_coded. You said you Puerto Rico receiving statehood. What are your reasons for your position? Please enter your rationale in the box below, giving as much detail as possible. Unweighted base	980	341	209	132	518	19	67	20	624	225	71	42	9	1	8
	980	320	193	114	463	21	62	17	563	225 216	70	42 44	9	1	11
Base Puerto Rico is too different from the US	0%	1%	-	-	403	-	1%	-	1%	210	-	-	9	-	-
Opposed to colonizing or territories	2%	2%	- 1%	1%	2%	-	-	-	1%	3%	1%		-		-
Puerto Rico has a large population	2%	4%	1%	4%	2%	-	2%	-	2%	3%	3%		10%	-	
Puerto Rico is too far from America	1%	0%	1%	1%	0%	-	-	-	0%	0%	1%	2%	-		_
Puerto Rico is close to America	2%	2%	2%	3%	2%	-		-	1%	1%	7%	-	_	-	-
Puerto Rico is already a territory	4%	4%	5%	1%	3%	6%	2%		3%	5%	2%	3%	7%		
It would be a liberal state	1%	1%	1%	1%	1%	-		-	1%	0%	-	-	-	-	-
No reason to not support	7%	8%	6%	5%	7%	11%	10%	8%	7%	10%	3%	2%	-		
Need to speak English	1%	0%	1%	-	1%	-	-	-	1%	0%	1%	-	-	-	-
Support if the people want statehood	5%	6%	6%	8%	5%	2%	7%	18%	5%	5%	6%	3%	11%		-
Benefit to US economy	1%	1%	1%	-	2%	9%	-	-	2%	1%	-	-	-	-	-
Don't change status quo	2%	1%	2%	3%	1%	-	4%	-	2%	2%	3%	2%	-	-	-
They would have to pay more taxes as a state	3%	2%	4%	6%	4%	-	2%	-	3%	2%	2%	4%	-	-	-
Statehood is overdue	5%	6%	5%	6%	6%	2%	1%	5%	5%	4%	8%	4%	-	-	-
NA	14%	14%	11%	16%	12%	15%	16%	9%	12%	17%	11%	16%	6%	-	29%
America has enough people	1%	1%	0%	1%	1%	-	2%	6%	1%	-	2%	2%	-	-	-
The Puerto Rican government is corrupt	4%	5%	3%	4%	6%	-	3%	10%	6%	1%	4%	6%	-	-	-
They deserve assistance or benefits	7%	6%	8%	7%	6%	3%	8%	21%	6%	9%	7%	13%	8%		-
They deserve assistance of benefits		50/	00/	4%	7%		5%	400/	7%	3%	5%	9%		-	6%
Burden on the US economy	6%	5%	9%	4%	1 %	5%	5%	12%	170	070	0.10	370	-	-	
	6% 1%	5%	9% 1%	4%	1%	- 5%	1%	- 12%	1%	2%	-	-	-	-	-
Burden on the US economy				4% - 1%								- 2%	- 11%		-

US_nat Sample: 21st - 22nd August 2019	
--	--

YouGov What the world thinks			Parent	or guardian of any	/ children			Inco	me						
	Total	Younger than 18	18 or over	NET: Any age	Not a parent / guardian	Don't know / Prefer not to say	Under \$40k	\$40k to \$80k	\$80k+	Don't know / Prefer not to say	Facebook	Twitter	LinkedIn	Google+	MySpace
Don't know	29%	25%	32%	30%	30%	21%	32%	29%	20%	39%	30%	23%	20%	29%	17%
Not applicable - I have not heard of this territory	6%	12%	3%	6%	4%	22%	11%	5%	0%	7%	6%	4%	1%	7%	4%
Net: Support	45%	47%	43%	45%	49%	29%	42%	44%	60%	31%	47%	57%	58%	49%	69%
Net: Oppose	19%	16%	21%	19%	18%	28%	16%	22%	19%	22%	17%	16%	20%	16%	10%
rpr_q2_5. American Samoa						1				1			1	1	
Unweighted base	1177	309	403	670	464	43	362	340	329	146	920	477	378	228	67
Base: All US Adults	1165 32%	284 33%	392	635	461	69	409	315	274 42%	167 22%	872 34%	440 43%	335 42%	226	61 46%
Completely support	32% 16%	33%	30% 17%	30% 18%	37%	19%	31%	31%	42% 19%		34% 17%	43%	42%	36% 15%	46%
Somewhat support Somewhat oppose	8%	8%	6%	7%	15% 9%	2% 18%	15% 10%	16% 7%	9%	14% 4%	7%	6%	8%	6%	6%
Completely oppose	10%	8%	14%	11%	9%	11%	5%	15%	11%	14%	9%	10%	11%	8%	5%
Don't know	27%	22%	30%	27%	28%	27%	29%	27%	19%	38%	26%	21%	19%	29%	25%
Not applicable - I have not heard of this territory	6%	11%	3%	6%	3%	22%	10%	5%	0%	7%	6%	3%	19%	6%	4%
Net: Support	48%	51%	47%	49%	51%	22%	46%	46%	61%	37%	51%	60%	61%	51%	60%
Net: Oppose	19%	16%	20%	18%	18%	29%	15%	22%	20%	19%	17%	16%	19%	13%	11%
rpr_q3. How much would you support or oppose the District of Columbia (DC) being granted separate statehood?															
Unweighted base	1251	326	424	707	496	48	391	364	339	157	980	500	386	238	72
Base: All US Adults	1251	301	417	677	498	77	449	338	284	180	940	464	343	237	65
Completely support	21%	19%	19%	19%	27%	11%	17%	21%	32%	17%	22%	27%	29%	22%	24%
Somewhat support	13%	16%	12%	13%	12%	14%	14%	13%	14%	9%	14%	14%	14%	16%	10%
Somewhat oppose	10%	12%	9%	10%	10%	5%	11%	9%	10%	6%	9%	9%	9%	10%	18%
Completely oppose	20%	15%	28%	23%	17%	11%	14%	20%	28%	20%	18%	19%	25%	17%	14%
Don't know	36%	39%	32%	35%	34%	59%	44%	37%	16%	47%	37%	31%	23%	35%	34%
Net: Support	34%	35%	31%	32%	39%	25%	31%	34%	46%	27%	35%	41%	42%	37%	34%
Net: Oppose	30%	27%	37%	33%	27%	16%	26%	29%	38%	26%	28%	28%	35%	27%	32%
rpr_q4_coded. You said you Puerto Rico receiving statehood. What are your reasons for your position? Please enter your rationale in the box below, giving as much detail as possible.					100							100			
Unweighted base	980	244	336	549	403	28	280	293	299	108	766	423	347	190	56
Base	913	206	313	490	383	41	293	265	245	110	689	369	300	174	49
Puerto Rico is too different from the US Opposed to colonizing or territories	0% 2%	0% 2%	1% 1%	1%	- 2%	-	0% 2%	1% 1%	0% 1%	- 2%	1% 2%	0% 2%	0%	0%	1%
Puerto Rico has a large population	2%	2%	1%	1%	3%	5%	1%	2%	3%	3%	3%	3%	2%	1%	
Puerto Rico is too far from America	1%	2 /0	1%	1%	1%	578	1%	2 /0	1%	576	1%	0%	0%	1%	
Puerto Rico is close to America	2%	2%	2%	3%	1%	-	1%	1%	2%	4%	2%	1%	1%	1%	
Puerto Rico is already a territory	4%	1%	3%	3%	4%	6%	3%	5%	3%	3%	4%	3%	4%	2%	3%
It would be a liberal state	1%	1%	1%	1%	0%	1%	0%	1%	1%	1%	1%	0%	0%		
No reason to not support	7%	8%	5%	6%	9%	-	11%	5%	5%	7%	7%	6%	4%	10%	3%
Need to speak English	1%	1%	0%	1%	1%	-	1%	0%	0%	1%	1%	0%	0%	1%	-
Support if the people want statehood	5%	5%	6%	6%	5%	-	4%	5%	8%	4%	5%	5%	7%	5%	1%
Benefit to US economy	1%	4%	1%	2%	1%	-	2%	2%	1%	2%	2%	3%	1%	2%	-
Don't change status quo	2%	1%	2%	2%	2%	3%	2%	2%	1%	3%	2%	1%	2%	0%	-
They would have to pay more taxes as a state	3%	5%	4%	5%	1%	-	1%	1%	6%	4%	3%	4%	3%	3%	3%
Statehood is overdue	5%	3%	7%	5%	5%	-	4%	4%	8%	3%	5%	3%	5%	5%	2%
NA	14%	22%	12%	15%	10%	35%	14%	14%	13%	11%	12%	13%	10%	11%	32%
America has enough people	1%	1%	1%	1%	1%	-	2%	1%	1%	1%	1%	1%	1%	2%	5%
The Puerto Rican government is corrupt	4%	4%	6%	5%	5%	3%	3%	5%	4%	6%	5%	4%	4%	3%	4%
They deserve assistance or benefits	7%	6%	6%	7%	9%	-	8%	7%	7%	8%	8%	9%	8%	8%	6%
Burden on the US economy	6%	5%	7%	6%	6%	1%	2%	5%	7%	14%	5%	6%	9%	5%	1%
There are enough US states	1%	1%	2%	2%	1%	-	1%	1%	1%	2%	1%	2%	1%	0%	-
They do not pay enough taxes	1%	•	2%	1%	0%	-	1%	0%	1%	1%	1%	1%	1%	2%	2%
They already pay some taxes	2%	1%	1%	1%	3%	9%	2%	2%	2%	3%	2%	2%	3%	1%	3%

US_nat Sample: 21st - 22nd August 2019	
--	--

YouGov What the world thinks				Social	networks memb	ership									
	Total	Pinterest	Tumbir	Instagram	Snapchat	Reddit	WeChat	Qzone	Meetup	Weibo	Other	Don't know	Not applicable I am not currently a member of any social	Democrat	Republicar
Don't know	29%	32%	20%	29%	26%	22%	13%	11%	12%	6%	17%	70%	25%	26%	32%
Not applicable - I have not heard of this territory	6%	5%	6%	6%	5%	1%	-	-	-	-	-	-	13%	4%	3%
Net: Support	45%	47%	61%	50%	52%	61%	70%	89%	80%	55%	61%	7%	37%	60%	36%
Net: Oppose	19%	16%	14%	16%	17%	16%	16%	-	8%	39%	23%	23%	25%	10%	29%
rpr_q2_5. American Samoa															
Unweighted base	1177	386	116	468	234	127	13	10	27	12	37	8	107	413	311
Base: All US Adults	1165	380	117	443	208	111	11	12	24	11	31	10	121	386	280
Completely support	32%	35%	50%	36%	39%	42%	37%	17%	56%	51%	34%	-	22%	44%	23%
Somewhat support	16%	15%	9%	15%	14%	17%	37%	34%	25%	25%	21%	-	16%	18%	17%
Somewhat oppose	8%	6%	5%	8%	9%	9%	5%	5%	2%	3%	7%	10%	8%	5%	10%
Completely oppose	10%	9%	9%	9%	9%	10%	8%	7%	4%	15%	13%	24%	16%	5%	16%
Don't know	27%	31%	21%	27%	24%	22%	13%	36%	14%	6%	26%	66%	25%	24%	31%
Not applicable - I have not heard of this territory	6%	5%	5%	5%	5%	1%	-	-	-	-		-	12%	3%	2%
Net: Support	48%	49%	60%	51%	53%	59%	74%	51%	80%	76%	55%	-	39%	63%	41%
Net: Oppose	19%	15%	14%	17%	18%	19%	13%	12%	6%	18%	19%	34%	24%	10%	26%
rpr_q3. How much would you support or oppose the District of Columbia (DC) being granted separate statehood?															
Unweighted base	1251	413	125	503	260	133	13	10	27	12	38	8	113	440	324
Base: All US Adults	1251	406	124	478	233	117	11	12	24	11	32	10	129	412	290
Completely support	21%	20%	34%	26%	22%	31%	36%	22%	54%	31%	27%	-	18%	35%	13%
Somewhat support	13%	13%	10%	15%	14%	18%	25%	18%	11%	15%	8%	15%	7%	12%	15%
Somewhat oppose	10%	10%	9%	9%	8%	14%	33%	23%	21%	48%	4%	-	7%	8%	13%
Completely oppose	20%	19%	9%	14%	16%	18%	-	31%	15%	-	41%	18%	27%	14%	28%
Don't know	36%	38%	38%	36%	40%	19%	6%	5%	-	6%	20%	66%	41%	31%	31%
Net: Support	34%	33%	44%	41%	36%	49%	61%	40%	64%	46%	35%	15%	25%	47%	29%
Net: Oppose	30%	29%	18%	23%	24%	32%	33%	54%	36%	48%	45%	18%	34%	23%	41%
statehood. What are your reasons for your position? Please enter your rationale in the box below, giving as much detail as possible. Unweighted base	980	319	101	389	204	119	11	9	27	10	36	4	85	379	242
Base	913	293	95	337	169	102	10	12	24	7	30	3	84	345	242
Puerto Rico is too different from the US	0%	1%	35	0%	1%	102	10	12	24	/	2%	3	04	0%	1%
Opposed to colonizing or territories	2%	2%	5%	2%	4%	1%	7%	_	-	_	-	_	2%	2%	0%
Puerto Rico has a large population	2%	1%	3%	2%	3%	6%	-	-	-	-		_	1%	3%	1%
Puerto Rico is too far from America	1%	1%	-	-	-	-	-	_	-	_	-	-	-	0%	1%
Puerto Rico is close to America	2%	2%	2%	1%	1%	3%	_	_	-	_	4%		2%	2%	2%
Puerto Rico is already a territory	4%	5%	8%	4%	7%	7%	-		-	-	3%		2%	3%	3%
It would be a liberal state	1%		-	0%	-	-	-	-	-	-	3%	34%	2%	0%	2%
No reason to not support	7%	7%	6%	8%	4%	3%	-	-	10%	-	5%	-	7%	7%	4%
Need to speak English	1%	0%	-	0%	0%	-	-	-	-	-	-		0%	0%	1%
Support if the people want statehood	5%	4%	5%	5%	7%	8%	-	-	12%	-	5%	-	5%	5%	4%
Benefit to US economy	1%	1%	-	2%	0%	1%	-	-	-	-	-	-	-	1%	1%
Don't change status quo	2%	2%	0%	2%	2%	1%	-	-	-	-	-	-	2%	2%	3%
They would have to pay more taxes as a state	3%	2%	1%	2%	1%	2%	-	-	7%	-	8%	-	3%	3%	2%
Statehood is overdue	5%	6%	2%	3%	2%	2%	-	-	-	-	4%	-	8%	7%	6%
NA	14%	11%	20%	15%	15%	12%	50%	25%	45%	58%	9%	47%	8%	12%	17%
America has enough people	1%	1%	1%	1%	1%	1%	-	-	-	-	-	-	2%	1%	3%
The Puerto Rican government is corrupt	4%	3%	3%	2%	2%	4%	-	-	-	-	10%	-	8%	1%	9%
They deserve assistance or benefits	7%	11%	9%	8%	9%	12%	21%	29%	9%	8%	6%	-	3%	13%	1%
	6%	5%	4%	5%	5%	5%			-	-	6%		9%	1%	8%
Burden on the US economy	0 /0	370	4 /0	370	3 70	5%	-	-							
Burden on the US economy There are enough US states	1%	1%	3%	1%	1%	5% 1%	-	-	-	-	-	-	1%	1%	2%
							-	-	- 5%	-	-	-			

YouGov What the world thinks		Political Party						Political	Viewpoint					2012 Presid	lential Vote
	Total	Independent	Other	Not sure	Very liberal	Liberal	Moderate	Conservative	Very conservative	Not sure	NET: Liberal	NET: Conservative	Barack Obama	Mitt Romney	Other candidate
Don't know	29%	27%	37%	36%	20%	27%	32%	28%	25%	42%	24%	27%	20%	27%	44%
Not applicable - I have not heard of this territory	6%	6%	4%	25%	5%	6%	3%	4%	3%	26%	5%	3%	5%	1%	-
Net: Support	45%	43%	39%	30%	68%	55%	45%	42%	40%	24%	61%	41%	62%	37%	38%
Net: Oppose	19%	24%	20%	9%	7%	12%	21%	26%	32%	8%	10%	29%	14%	35%	18%
rpr_q2_5. American Samoa															
Unweighted base	1177	339	46	68	159	192	341	214	177	94	351	391	506	301	24
Base: All US Adults	1165	337	49	113	135	179	344	201	167	139	314	368	438	251	16
Completely support	32%	32%	32%	15%	58%	39%	34%	23%	26%	14%	47%	24%	45%	22%	37%
Somewhat support	16%	15%	8%	11%	11%	19%	18%	20%	14%	9%	16%	17%	19%	19%	2%
Somewhat oppose	8%	9%	5%	10%	5%	8%	9%	10%	6%	10%	6%	8%	7%	7%	9%
Completely oppose	10%	14%	14%	4%	3%	4%	11%	16%	22%	2%	4%	19%	6%	23%	13%
Don't know	27%	24%	38%	37%	18%	25%	26%	27%	29%	40%	22%	28%	18%	27%	39%
Not applicable - I have not heard of this territory	6%	6%	3%	24%	4%	5%	2%	3%	3%	25%	5%	3%	5%	1%	-
Net: Support	48%	47%	39%	26%	69%	58%	52%	43%	40%	23%	63%	42%	64%	41%	40%
Net: Oppose	19%	23%	20%	14%	8%	12%	19%	27%	29%	12%	10%	28%	13%	30%	22%
rpr_q3. How much would you support or oppose the District of Columbia (DC) being granted separate statehood?															
Unweighted base	1251	354	47	86	164	202	363	221	184	117	366	405	527	311	24
Base: All US Adults	1251	354	51	143	139	188	365	208	173	179	327	381	457	259	16
Completely support	21%	19%	18%	6%	43%	40%	20%	11%	14%	7%	42%	13%	36%	10%	20%
Somewhat support	13%	13%	7%	13%	15%	14%	12%	16%	10%	11%	14%	13%	15%	10%	16%
Somewhat oppose	10%	10%	19%	4%	9%	8%	14%	10%	8%	6%	8%	9%	8%	12%	5%
Completely oppose	20%	26%	23%	5%	9%	11%	17%	37%	40%	4%	10%	39%	14%	46%	38%
Don't know	36%	32%	34%	72%	24%	26%	38%	26%	27%	71%	25%	27%	27%	22%	20%
Net: Support	34%	32%	24%	19%	58%	55%	31%	28%	25%	18%	56%	26%	51%	20%	36%
Net: Oppose	30%	36%	42%	9%	18%	19%	31%	47%	48%	10%	19%	47%	22%	58%	44%
rpr_q4_coded. You said you Puerto Rico receiving statehood. What are your reasons for your position? Please enter your rationale in the box below, glving as much detail as possible. Unweighted base	980	283	38	38	140	181	000			50		317			
Base	980	283		38	140										4.0
Puerto Rico is too different from the US	0%	213		54	112		289	177	140	53	321		464	243	19
Opposed to colonizing or territories		0%	35	51	113	160	276	166	133	64	321 273	299	390	204	11
		0%	-	-	-	160 -	276 0%	166 1%	133 1%	64 -	273	299 1%	390 0%	204 1%	
Puerto Rico has a large population	2%	2%	- 3%	51 - 3%	- 3%	160 - 2%	276 0% 2%	166 1% 1%	133 1% 1%	64	273 - 2%	299 1% 1%	390 0% 1%	204 1% 0%	11 - -
Puerto Rico has a large population	2% 2%	2% 3%	- 3% 5%	-	-	160 -	276 0% 2% 2%	166 1% 1% 1%	133 1% 1% 1%	64 - 3% -	273	299 1% 1% 1%	390 0% 1% 2%	204 1% 0% 1%	11
Puerto Rico is too far from America	2% 2% 1%	2% 3% 0%	- 3% 5% 3%	- 3% - -	- 3% 3% -	160 - 2% 5% -	276 0% 2% 2% 0%	166 1% 1% 1% 3%	133 1% 1% 1% -	64 - 3% - -	273 - 2% 4% -	299 1% 1% 1% 1%	390 0% 1% 2% 0%	204 1% 0% 1% 1%	11 - -
Puerto Rico is too far from America Puerto Rico is close to America	2% 2% 1% 2%	2% 3% 0% 1%	- 3% 5% 3% 3%	- 3% 	- 3% 3% - 1%	160 - 2% 5% - 2%	276 0% 2% 2% 0% 1%	166 1% 1% 3% 1%	133 1% 1% 1% - 4%	64 - 3% - - 1%	273 - 2% 4% - 2%	299 1% 1% 1% 1% 2%	390 0% 1% 2% 0% 1%	204 1% 0% 1% 1% 2%	11 - -
Puerto Rico is too far from America Puerto Rico is close to America Puerto Rico is already a territory	2% 2% 1% 2% 4%	2% 3% 0% 1% 5%	- 3% 5% 3% 3% 7%	- 3% - - - 2%	- 3% 3% -	160 - 2% 5% -	276 0% 2% 2% 0% 1% 5%	166 1% 1% 1% 3% 1% 4%	133 1% 1% - 4% 2%	64 - 3% - 1% 7%	273 - 2% 4% -	299 1% 1% 1% 1% 2% 3%	390 0% 1% 2% 0%	204 1% 0% 1% 1% 2% 2%	11 - - 12% - -
Puerto Rico is too far from America Puerto Rico is close to America Puerto Rico is already a territory It would be a liberal state	2% 2% 1% 2% 4% 1%	2% 3% 0% 1%	- 3% 5% 3% 3% 7% 3%	- 3% - - 2% -	- 3% - 1% 1% -	160 - 2% 5% - 2% 2% -	276 0% 2% 2% 0% 1%	166 1% 1% 3% 1%	133 1% 1% - 4% 2% 2%	64 - 3% - 1% 7% -	273 - 2% 4% - 2% 2% -	299 1% 1% 1% 1% 2% 3% 2%	390 0% 1% 2% 0% 1% 3%	204 1% 0% 1% 2% 2% 4%	11 - - 12% - -
Puerto Rico is too far from America Puerto Rico is close to America Puerto Rico is already a territory It would be a liberal state No reason to not support	2% 2% 1% 2% 4% 1% 7%	2% 3% 0% 1% 5% 1% 9%	- 3% 5% 3% 3% 7% 3% 5%	- 3% - - - 2%	- 3% 3% - 1%	160 - 2% 5% - 2% 2% - 11%	276 0% 2% 0% 1% 5% 0% 9%	166 1% 1% 3% 1% 4% 2% 4%	133 1% 1% - 4% 2% 2% 3%	64 - 3% - 1% 7% - 4%	273 - 2% 4% - 2% 2% - 10%	299 1% 1% 1% 2% 3% 2% 4%	390 0% 1% 2% 0% 1% 3% - 8%	204 1% 0% 1% 2% 2% 4% 2%	11 - - 12% - -
Puerto Rico is too far from America Puerto Rico is close to America Puerto Rico is already a territory It would be a liberal state No reason to not support Need to speak English	2% 2% 1% 2% 4% 1% 7% 1%	2% 3% 0% 1% 5% 1% 9% 0%	- 3% 5% 3% 3% 7% 3% 5% 5% 1%	- 3% - - 2% -	- 3% 3% - 1% - 8% -	160 - 2% 5% - 2% 2% - 11% 0%	276 0% 2% 2% 0% 1% 5% 0%	166 1% 1% 3% 1% 4% 2% 4% 1%	133 1% 1% - 4% 2% 2% 3% 2%	64 - 3% - 1% 7% - 4% -	273 - 2% 4% - 2% 2% - 10% 0%	299 1% 1% 1% 2% 3% 2% 4% 1%	390 0% 1% 2% 0% 1% 3% - 8% 0%	204 1% 0% 1% 2% 2% 4%	11 - 12% - - - - - - - -
Puerto Rico is too far from America Puerto Rico is close to America Puerto Rico is already a territory It would be a liberal state No reason to not support Need to speak English Support if the people want statehood	2% 2% 1% 2% 4% 1% 7% 1% 5%	2% 3% 0% 1% 5% 1% 9%	- 3% 5% 3% 3% 7% 3% 5%	- 3% - - 2% - 11% - -	- 3% - 1% 1% -	160 - 2% 5% - 2% 2% - 11%	276 0% 2% 2% 0% 1% 5% 0% 9% 0%	166 1% 1% 3% 1% 4% 2% 4%	133 1% 1% - 4% 2% 2% 3%	64 - 3% - 1% 7% - 4%	273 - 2% 4% - 2% 2% - 10%	299 1% 1% 1% 2% 3% 2% 4% 1% 5%	390 0% 1% 2% 0% 1% 3% - 8%	204 1% 0% 1% 2% 2% 4% 2% 2% 2%	11 - 12% - - - - -
Puerto Rico is too far from America Puerto Rico is close to America Puerto Rico is already a territory It would be a liberal state No reason to not support Need to speak English Support if the people want statehood Benefit to US economy	2% 2% 1% 2% 4% 1% 7% 1%	2% 3% 0% 1% 5% 1% 9% 0% 0%	- 3% 5% 3% 3% 7% 3% 5% 5% 1%	- 3% - - 2% - 11% -	- 3% 3% - 1% - 8% -	160 - 2% 5% - 2% 2% - 11% 0% 5%	276 0% 2% 0% 1% 5% 0% 9% 0% 4%	166 1% 1% 3% 1% 4% 2% 4% 1% 7%	133 1% 1% 2% 2% 3% 2% 3% 2%	64 - 3% - 1% 7% - 4% -	273 - 2% 4% - 2% 2% - 10% 0% 7%	299 1% 1% 1% 2% 3% 2% 4% 1%	390 0% 1% 2% 0% 1% 3% - 8% 0%	204 1% 0% 1% 2% 2% 2% 2% 2% 2% 2% 7%	11 - - 12% - - - - - - -
Puerto Rico is too far from America Puerto Rico is close to America Puerto Rico is already a territory It would be a liberal state No reason to not support Need to speak English Support if the people want statehood Benefit to US economy Don't change status quo	2% 2% 1% 2% 4% 1% 7% 1% 5% 1%	2% 3% 0% 1% 5% 1% 9% 0% 7% 7% 2%	- 3% 5% 3% 3% 7% 3% 5% 1% 1% 1%	- 3% - 2% - 11% - 2%	- 3% 3% - 1% 1% - 8% - 11% -	160 - 2% 5% - 2% 2% - 11% 0% 5% 2%	276 0% 2% 0% 1% 5% 0% 9% 0% 4% 2%	166 1% 1% 3% 1% 4% 2% 4% 1% 7% 1%	133 1% 1% 2% 2% 2% 3% 2% 3% 2%	64 - - - 1% - 4% - 1% -	273 - 2% 4% - 2% 2% - 10% 0% 7% 1%	299 1% 1% 1% 2% 3% 2% 4% 1% 5% 1%	390 0% 1% 2% 0% 1% 3% - 8% 0% 4%	204 1% 0% 1% 2% 2% 4% 2% 2% 7% 2%	11 - 12% - - - - 16%
Puerto Rico is too far from America Puerto Rico is close to America Puerto Rico is already a territory It would be a liberal state No reason to not support Need to speak English Support if the people want statehood Benefit to US economy Don't change status quo They would have to pay more taxes as a state	2% 2% 1% 2% 4% 1% 7% 1% 5% 1% 2%	2% 3% 0% 5% 1% 9% 0% 7% 2% 2%	- 3% 5% 3% 3% 7% 3% 5% 1% 1%	- 3% - - 2% - 11% - - 2%	- 3% 3% - 1% 1% - 8% - 11% - 2%	160 - 2% 5% - 2% 2% - 11% 0% 5% 2% 2%	276 0% 2% 2% 0% 1% 5% 0% 9% 0% 4% 2% 1%	166 1% 1% 3% 1% 4% 4% 1% 7% 1% 3%	133 1% 1% 2% 2% 3% 2% 3% 3% 2% 3%	64 - - - - 1% - - 4% - - 1% - - -	273 - 2% 4% - 2% 2% - 10% 0% 7% 1% 2%	299 1% 1% 1% 2% 3% 2% 4% 1% 5% 1% 3%	390 0% 1% 2% 0% 1% 3% - 8% 0% 4% 0% 2%	204 1% 0% 1% 2% 2% 2% 2% 2% 2% 2%	11 - 12% - - - - - - - - - - - - - - - - - - -
Puerto Rico is too far from America Puerto Rico is close to America Puerto Rico is already a territory It would be a liberal state No reason to not support Need to speak English Support if the people want statehood Benefit to US economy Don't change status quo	2% 2% 1% 2% 4% 1% 7% 1% 5% 1% 2% 3%	2% 3% 0% 1% 5% 1% 9% 0% 7% 2% 2% 2% 4%	- 3% 5% 3% 7% 3% 5% 1% 11% - 5%	- 3% - 2% - 11% - 2%	- 3% 3% - 1% - 1% - 11% - 11% - 2%	160 - 2% 5% - 2% 2% 11% 0% 5% 2% 2% 1%	276 0% 2% 0% 1% 5% 0% 9% 0% 4% 2% 1%	166 1% 1% 3% 1% 4% 2% 4% 1% 7% 1% 3% 5%	133 1% 1% 1% 2 4% 2% 3% 2% 3% 2% 3% 2%	64 - - - 1% - 4% - 1% - - - - - -	273 - 2% 4% - 2% 2% - 10% 0% 7% 1% 2% 1%	299 1% 1% 1% 2% 3% 2% 4% 1% 5% 1% 3% 4%	390 0% 1% 2% 0% 1% 3% - 8% 0% 4% 0% 2% 3%	204 1% 0% 1% 2% 2% 2% 2% 2% 2% 2% 2% 2% 5%	11 - - - - - - - - - - - - - - - - - -
Puerto Rico is too far from America Puerto Rico is close to America Puerto Rico is already a territory It would be a liberal state No reason to not support Need to speak English Support if the people want statehood Benefit to US economy Don't change status quo They would have to pay more taxes as a state Statehood is overdue NA	2% 2% 1% 2% 4% 1% 7% 1% 5% 1% 2% 3% 5% 5%	2% 3% 0% 1% 5% 1% 9% 0% 7% 2% 2% 2% 2% 4%	- 3% 5% 3% 7% 3% 5% 1% 11% - 5% 5% 3%	- - - - 2% - - 2% - - 2% - - - 2% - - - -	- 3% 3% - 1% 1% - 11% - 2% 2% 2% 7% 16%	160 - - 2% - 2% 2% - - - 0% 5% 2% 2% 1% 6%	276 0% 2% 0% 1% 5% 0% 9% 0% 4% 2% 1% 4% 6%	166 1% 1% 3% 1% 2% 4% 1% 7% 1% 3% 5% 3% 8%	133 1% 1% 2% 2% 2% 3% 2% 3% 2% 3% 2% 5% 5%	64 - - - 1% - - 1% - 1% - - 1% - 1%	273 - 2% 4% - 2% 2% - 10% 0% 7% 1% 2% 1% 6% 14%	299 1% 1% 1% 2% 3% 2% 4% 1% 5% 1% 3% 4% 4% 12%	390 0% 1% 2% 0% 1% 3% - 8% 0% 4% 0% 2% 3% 6% 16%	204 1% 0% 1% 2% 2% 2% 2% 2% 2% 2% 2% 5%	11 - - - - - - - - - - - - - - - - - -
Puerto Rico is too far from America Puerto Rico is close to America Puerto Rico is already a territory It would be a liberal state No reason to not support Need to speak English Suppot if the people want statehood Benefit to US economy Don't change status quo They would have to pay more taxes as a state Statehood is overdue NA	2% 2% 1% 2% 4% 1% 7% 1% 5% 1% 2% 3% 5% 14%	2% 3% 0% 1% 5% 1% 9% 0% 7% 2% 2% 2% 2% 4%	3% 5% 3% 3% 5% 1% 11% - 5% 3% 3%	- - - - 2% - - 2% - - 2% - - - 2% - - - -	- 3% 3% - 1% 1% - 11% - 11% - 2% 2% 7%	160 - - 2% - 2% 2% - - - 0% 5% 2% 2% 1% 6%	276 0% 2% 0% 1% 5% 0% 9% 0% 4% 2% 1% 4% 6%	166 1% 1% 3% 1% 4% 2% 4% 1% 7% 1% 3% 5% 3%	133 1% 1% 2% 2% 2% 2% 3% 2% 3% 2% 3% 2% 3%	64 - - - 1% - 4% - - 1% - 1% 23%	273 - 2% 4% - 2% 2% - 10% 0% 7% 1% 2% 1% 6%	299 1% 1% 1% 2% 3% 2% 4% 1% 5% 1% 3% 4%	390 0% 1% 2% 0% 1% 3% - 8% 0% 4% 0% 2% 3% 6% 1%	204 1% 0% 1% 2% 2% 2% 2% 2% 2% 2% 2% 5%	111 - 12% - - 16% - 7% - 5% 6% -
Puerto Rico is too far from America Puerto Rico is close to America Puerto Rico is already a territory It would be a liberal state No reason to not support Need to speak English Support if the people want statehood Benefit to US economy Don't change status quo They would have to pay more taxes as a state Statehood is overdue NA America has enough people The Puerto Rican government is corrupt	2% 2% 1% 2% 4% 1% 5% 1% 2% 3% 5% 5% 14% 1%	2% 3% 0% 1% 5% 1% 9% 0% 7% 2% 2% 2% 2% 4% 4% 10%	- 3% 5% 3% 3% 5% 1% 11% - - 5% 3% 19% - 5%	- 3% - 2% - 11% - 2% - 1% - 28%	- 3% 3% - 1% 1% - 11% - 2% 2% 2% 7% 16% 1%	160 - 2% 5% - 2% - 11% 0% 5% 2% 2% 2% 1% 6% 12% -	276 0% 2% 0% 1% 5% 0% 9% 0% 4% 2% 1% 6% 1% 2%	166 1% 1% 3% 1% 4% 4% 1% 7% 1% 3% 5% 3% 3%	133 1% 1% 2% 2% 3% 3% 2% 3% 3% 2% 3% 5% 18%	64 - - - 1% - 4% - - 1% - 1% 23% -	273 - 2% 4% - 2% 2% 10% 0% 7% 1% 2% 1% 6% 1%	299 1% 1% 1% 2% 3% 2% 4% 1% 5% 1% 3% 4% 4% 4% 12% 2%	390 0% 1% 2% 0% 1% 3% - 8% 0% 4% 0% 2% 3% 6% 16%	204 1% 0% 1% 2% 2% 2% 2% 2% 2% 2% 5% 5% 5% 5%	11 - - - - - - - - - - - - - - - - - -
Puerto Rico is too far from America Puerto Rico is close to America Puerto Rico is close to America Puerto Rico is already a territory It would be a liberal state No reason to not support Need to speak English Support if the people want statehood Benefit to US economy Don't change status quo Don't change status quo They would have to pay more taxes as a state Statehood is overdue NA America has enough people The Puerto Rican government is corrupt They deserve assistance or benefits	2% 2% 1% 2% 4% 1% 7% 1% 5% 1% 2% 3% 5% 14%	2% 3% 0% 1% 5% 1% 9% 0% 7% 2% 2% 2% 4% 4% 4% 4%	- 3% 5% 3% 3% 7% 3% 5% 1% 11% - - 5% 3% 19% - 5% 4%	- - - - 2% - - 2% - - 2% - - - 2% - - - -	- 3% 3% - 1% 1% - 11% - 11% 2% 2% 7% 16% 1% 0%	160 - 2% 5% - 2% 2% 11% 0% 5% 2% 2% 1% 6% 12% - 2%	276 0% 2% 0% 1% 5% 0% 9% 0% 4% 2% 1% 1% 4% 6% 13%	166 1% 1% 3% 1% 4% 2% 4% 1% 7% 1% 3% 5% 3% 8% 3% 12%	133 1% 1% 1% 2% 2% 3% 2% 3% 2% 3% 2% 5% 18% 18% 1%	64 - - - - 1% - 4% - - - 1% 23% -	273 - 2% 4% - 2% 2% - 10% 0% 7% 1% 2% 1% 6% 6% 1%	299 1% 1% 1% 2% 3% 2% 4% 1% 5% 1% 3% 4% 4% 12% 2% 11%	390 0% 1% 2% 0% 1% 3% - 8% 0% 4% 0% 2% 3% 6% 16% 16% 1%	204 1% 0% 1% 2% 2% 2% 2% 2% 2% 2% 2% 5% 5% 5% 5% 5% 2% 13%	11 - - - - - - - - - - - - - - 6% - - - 6% - - - 6% - 7%
Puerto Rico is too far from America Puerto Rico is close to America Puerto Rico is already a territory It would be a liberal state No reason to not support Need to speak English Support if the people want statehood Benefit to US economy Don't change status quo They would have to pay more taxes as a state Statehood is overdue NA America has enough people The Puerto Rican governent is corrup They deserve assistance or benefits Burden on the US economy	2% 2% 4% 1% 5% 1% 5% 1% 2% 5% 1% 5% 14% 4% 7%	2% 3% 0% 1% 5% 1% 9% 0% 7% 2% 2% 2% 2% 2% 4% 4% 4% 10% - 6% 5%	- 3% 5% 3% 3% 5% 1% 11% - - 5% 3% 19% - 5%	- 3% - 2% - 11% - 2% - 1% - 28%	- 3% 3% - 1% 1% - 11% - 2% 2% 7% 16% 1% 0% 11%	160 - 2% 5% - 2% 2% - 1% 5% 2% 2% 1% 6% 12% - - 2% 13%	276 0% 2% 0% 1% 5% 0% 9% 0% 4% 2% 1% 4% 6% 13% 1% 2% 7%	166 1% 1% 3% 1% 4% 2% 4% 1% 7% 1% 3% 5% 3% 8% 3% 2%	133 1% 1% 2% 2% 2% 2% 3% 2% 3% 2% 5% 18% 18% 1% 9%	64 - - - 1% - 4% - - 1% - 1% 23% -	273 - 2% 4% - 2% 2% 2% 1% 0% 1% 6% 14% 0% 1% 1% 1%	299 1% 1% 2% 3% 2% 4% 1% 5% 1% 3% 4% 4% 12% 2%	390 0% 1% 2% 0% 1% 3% - - 8% 0% 4% 0% 4% 0% 2% 3% 6% 16% 1% 1%	204 1% 0% 1% 2% 2% 2% 2% 2% 2% 2% 5% 5% 5% 5% 5% 5% 2%	11 - - - - - - - - - - - - - - - - - -
Puerto Rico is too far from America Puerto Rico is close to America Puerto Rico is already a territory It would be a liberal state No reason to not support Need to speak English Support if the people want statehood Benefit to US econory Don't change status quo They would have to pay more taxes as a state Statehood is overdue NA America has enough people The Puerto Rican government is corrupt They deserve assistance or benefits	2% 2% 1% 4% 1% 5% 1% 5% 1% 2% 3% 5% 14% 1% 4% 7% 6%	2% 3% 0% 1% 5% 1% 9% 0% 7% 2% 2% 2% 2% 2% 4% 4% 10% - 6% 5% 11%	- 3% 5% 3% 3% 7% 3% 5% 1% 11% - - - 5% 3% 19% - 5% 4% 4%	- - - - 2% - - 2% - - 2% - - 2% - - 2% - - 2% - - - 2% - - - -	- 3% 3% - 1% 1% - 11% - 2% 2% 2% 7% 16% 1% 0% 11%	160 - 2% 5% - 2% 11% 0% 5% 2% 2% 1% 6% 12% - 2% 13% 1%	276 0% 2% 0% 1% 5% 0% 9% 0% 4% 2% 1% 4% 6% 13% 13% 1% 2% 7% 5%	166 1% 1% 3% 4% 2% 4% 1% 7% 1% 3% 5% 3% 5% 3% 3% 5% 3% 3%	133 1% 1% 2% 2% 2% 3% 2% 3% 2% 3% 2% 5% 18% 18% 1% 9% 2% 13%	64 - - - - - - - - - - - - - - - - - - -	273 - 2% 4% - 2% 2% - 10% 0% 7% 1% 2% 1% 6% 14% 0% 1% 1%	299 1% 1% 1% 2% 3% 2% 4% 1% 5% 1% 3% 4% 4% 12% 2% 11% 2%	390 0% 1% 2% 0% 1% 3% - 8% 0% 4% 0% 2% 3% 6% 16% 1% 1% 1%	204 1% 0% 1% 2% 2% 2% 2% 2% 2% 2% 5% 5% 5% 5% 5% 2% 13% 2%	111

US_nat	Sample:	21st -	22nd	August	2019
--------	---------	--------	------	--------	------

YouGov What the world thinks					201	6 Presidential	Vote			١	/oting Registra	ition			
	Total	l did not vote	Hillary Clinton	Donald Trump	Gary Johnson	Jill Stein	Evan McMullin	Other	Did not vote for President	Yes	No	Don't know	Completely support	Somewhat support	Somewhat oppose
Don't know	29%	39%	24%	26%	33%	13%	33%	12%	36%	25%	35%	50%	16%	19%	23%
Not applicable - I have not heard of this territory	6%	11%	1%	2%	-	-	-	-	13%	2%	11%	32%	-	-	-
Net: Support	45%	35%	64%	36%	57%	75%	67%	73%	38%	50%	39%	18%	80%	63%	25%
Net: Oppose	19%	15%	11%	36%	10%	12%	-	15%	13%	22%	15%	-	4%	18%	52%
rpr_q2_5. American Samoa															
Unweighted base	1177	346	390	399	33	28	4	22	301	1021	129	27	518	207	81
Base: All US Adults	1165	459	319	317	20	13	1	11	484	799	297	68	465	197	85
Completely support	32%	25%	50%	18%	48%	71%	49%	59%	28%	35%	29%	11%	73%	8%	10%
Somewhat support	16%	12%	17%	22%	7%	4%	-	18%	12%	18%	10%	11%	12%	53%	12%
Somewhat oppose	8%	10%	6%	11%	12%	12%	-	4%	8%	8%	11%	-	2%	13%	48%
Completely oppose	10%	7%	6%	22%	28%	-	-	9%	6%	13%	6%	2%	1%	6%	14%
Don't know	27%	36%	20%	25%	4%	13%	51%	10%	35%	23%	33%	48%	11%	20%	16%
Not applicable - I have not heard of this territory	6%	10%	1%	2%	-	-	-	-	12%	2%	11%	28%	-	-	-
Net: Support	48%	37%	66%	40%	55%	76%	49%	77%	40%	54%	39%	22%	86%	61%	22%
Net: Oppose	19%	17%	12%	33%	41%	12%	-	13%	13%	21%	17%	2%	3%	19%	62%
rpr_q3. How much would you support or oppose the District of Columbia (DC) being granted separate statehood?															
Unweighted base	1251	389	411	412	33	28	4	22	341	1070	150	31	537	219	87
Base: All US Adults	1251	518	336	327	20	13	1	11	544	838	338	75	488	208	90
Completely support	21%	14%	42%	12%	42%	52%	17%	31%	13%	26%	12%	9%	40%	17%	9%
Somewhat support	13%	13%	14%	13%	12%	10%		-	12%	13%	13%	9%	11%	24%	29%
Somewhat oppose	10%	10%	7%	9%	-	14%	83%	10%	12%	9%	11%	11%	7%	15%	21%
Completely oppose	20%	11%	14%	41%	39%	11%	-	49%	10%	26%	9%	2%	15%	23%	28%
Don't know	36%	52%	23%	24%	8%	13%	-	11%	53%	25%	55%	69%	27%	21%	13%
Net: Support	34%	27%	56%	25%	53%	62%	17%	31%	25%	40%	24%	18%	51%	41%	38%
Net: Oppose	30%	22%	21%	51%	39%	25%	83%	59%	22%	35%	20%	13%	22%	38%	50%
rpr_q4_coded. You said you Puerto Rico receiving statehood. What are your reasons for your position? Please enter your rationale in the box below, giving as much detail as possible.	000	054	200	205	24	07	3	20	200	004	00	0	500	040	07
Unweighted base	980 913	254 308	368 298	325 260	31	27	0	20	206	884 688	88	8	536 487	218 207	87 90
Base					19	12	1	10	313		205	20	487	207	
Puerto Rico is too different from the US Opposed to colonizing or territories	0% 2%	0%	1% 1%	1% 1%	-	- 10%	-	- 14%	- 2%	1% 1%	- 3%	-	- 2%	1%	1% 1%
Puerto Rico has a large population	2%	2%	3%	1%	-	4%	35%	14%	2%	3%	3%	-	2%	2%	-
Puerto Rico has a large population Puerto Rico is too far from America	2%	1%	370	2%	-	4%		-	0%	1%		-	376	2.76	- 2%
Puerto Rico is close to America	2%	2%	2%	1%	-	-	-	-	2%	2%	2%	-	2%	2%	-
Puerto Rico is already a territory	4%	5%	4%	2%	- 28%		_	-	3%	3%	2%	-	3%	2%	- 5%
It would be a liberal state	1%	570	470	3%	20%	-	-	-	-	1%	570	-	0%	-	1%
No reason to not support	7%	- 10%	- 6%	4%	2% 5%		23%	- 6%	- 11%	5%	- 12%	- 18%	9%	- 10%	1 70
No reason to not support Need to speak English	1%	0%	0%	4%	576	-	2370	0%	0%	5% 1%	12 70	10%	3/70	10%	- 1%
Support if the people want statehood	5%	5%	5%	5%	- 8%	- 6%	43%	34%	4%	7%	- 1%	-	- 6%	8%	170
Support If the people want statehood Benefit to US economy	5% 1%	3%	5%	1%	2%	076	7370	J-#70	2%	1%	3%	9%	2%	8%	
Don't change status quo	2%	1%	2%	3%	2% 5%	- 5%	-	-	0%	2%	0,0	9%	2 %	1%	- 5%
They would have to pay more taxes as a state	3%	1%	3%	3%	9%	-	-	-	2%	3%	2%	-	4%	4%	- 576
Statehood is overdue	5%	4%	8%	4%	9% 2%	-	-	- 10%	3%	6%	3%	-	8%	4%	
NA	14%	17%	9%	4%	2% 9%		-	7%	19%	10%	25%	25%	10%	17%	28%
America has enough people	14%	0%	9%	2%	970	- 4%	-	170	19%	1%	2070	23%	1070	0%	28%
The Puerto Rican government is corrupt	4%	3%	1%	2%	2%	70	-	-	3%	5%	2%	-	- 1%	1%	2%
They deserve assistance or benefits	4% 7%	7%	13%	2%	270	- 7%	-	- 8%	6%	8%	6%	- 9%	10%	7%	14%
Burden on the US economy	6%	4%	2%	12%	10%	170		8% 10%	3%	8% 7%	3%	970	0%	1%	13%
	6% 1%	4%	2%	3%	10%	- 3%	-	10%	1%	2%	370	-	U 70	0%	3%
There are enough US states	1% 1%		0%	3%	2%	5%	-	-	1%	2% 1%	- 1%	-	- 1%	0%	
They do not pay enough taxes		1%			-	-	-	-				-			1%
They already pay some taxes	2%	3%	3%	0%	4%	8%		3%	3%	2%	3%	· ·	4%	1%	

	-	1000
	1 m	MI 1
u	G	UV.
	u	uG

YouGov What the world thinks		Puerto Rico							
	Total	Completely oppose	Don't know	Not applicable I have not heard of this territory	Net: Support	Net: Oppose			
Don't know	29%	8%	93%	-	17%	14%			
Not applicable - I have not heard of this territory	6%	-	-	100%	-	-			
Net: Support	45%	8%	2%	-	75%	14%			
Net: Oppose	19%	85%	5%	-	9%	72%			
pr_q2_5. American Samoa									
Unweighted base	1177	136	184	45	725	217			
Base: All US Adults	1165	126	213	69	662	210			
Completely support	32%	2%	3%	-	54%	5%			
Somewhat support	16%	10%	0%	-	24%	11%			
Somewhat oppose	8%	12%	1%	-	6%	26%			
Completely oppose	10%	70%	2%	-	2%	48%			
Don't know	27%	6%	93%	-	14%	10%			
Not applicable - I have not heard of this territory	6%	· ·	-	100%	-	-			
Net: Support	48%	12%	4%	-	78%	16%			
Net: Oppose	19%	83%	3%	-	8%	74%			

rpr_q3. How much would you support or oppose the District of Columbia (DC) being granted separate statehood?

Unweighted base	1251	139	208	45	756	226
Base: All US Adults	1251	128	241	69	696	219
Completely support	21%	9%	6%	5%	33%	9%
Somewhat support	13%	8%	7%	3%	15%	17%
Somewhat oppose	10%	10%	8%	5%	10%	14%
Completely oppose	20%	53%	13%	2%	17%	43%
Don't know	36%	20%	67%	85%	25%	17%
Net: Support	34%	17%	13%	8%	48%	26%
Net: Oppose	30%	63%	20%	8%	27%	57%

rpr_q4_coded. You said you Puerto Rico receiving statehood. What are your reasons for your position? Please enter your rationale in the box below, giving as much detail

as possible.

Unweighted base	980	139	-	-	754	226
Base	913	128	-	-	695	219
Puerto Rico is too different from the US	0%	2%	-	-	0%	1%
Opposed to colonizing or territories	2%	-	-	-	2%	1%
Puerto Rico has a large population	2%	-	-	-	3%	-
Puerto Rico is too far from America	1%	3%	-	-	-	2%
Puerto Rico is close to America	2%	-	-	-	2%	-
Puerto Rico is already a territory	4%	5%	-	-	3%	5%
It would be a liberal state	1%	5%	-	-	0%	3%
No reason to not support	7%	1%	-	-	9%	0%
Need to speak English	1%	2%	-	-	0%	1%
Support if the people want statehood	5%	-	-	-	7%	-
Benefit to US economy	1%	-	-	-	2%	-
Don't change status quo	2%	6%	-	-	1%	6%
They would have to pay more taxes as a state	3%		-	-	4%	-
Statehood is overdue	5%	-	-	-	7%	-
NA	14%	13%	-	-	12%	19%
America has enough people	1%	5%	-	-	0%	4%
The Puerto Rican government is corrupt	4%	18%	-	-	1%	16%
They deserve assistance or benefits	7%	-	-	-	9%	0%
Burden on the US economy	6%	28%	-	-	1%	22%
There are enough US states	1%	6%	-	-	0%	5%
They do not pay enough taxes	1%	3%	-	-	1%	2%
They already pay some taxes	2%	-	-	-	3%	-

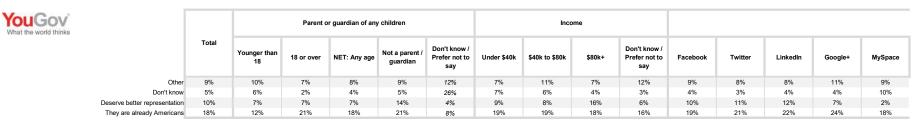


		Ger	nder		Age			Reç	lion			Ra	ice		
	Total	Male	Female	18-34	35-54	55+	Northeast	Midwest	South	West	White	Black	Hispanic	Other (NET)	No HS, High school graduate
Other	9%	8%	9%	7%	9%	10%	13%	7%	8%	9%	9%	9%	7%	13%	10%
Don't know	5%	5%	7%	8%	6%	4%	5%	4%	4%	9%	5%	7%	7%	3%	8%
Deserve better representation	10%	11%	9%	11%	11%	9%	14%	9%	7%	12%	11%	8%	7%	7%	5%
They are already Americans	18%	16%	21%	11%	20%	22%	17%	16%	20%	19%	18%	24%	16%	15%	17%

Cell Contents (Column Percentages)

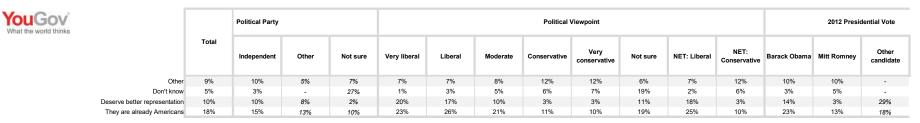


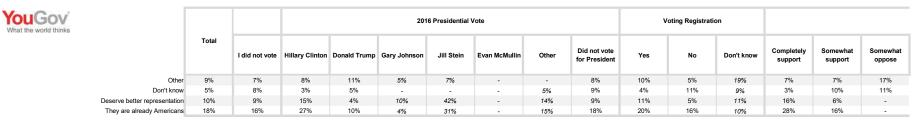
		Educ	ation							Marital Status					
	Total	Some college, 2-year	4-year	Post Grad	Married	Civil Partnership	Living together, not married or civil partnership	In a relationship, not living together	NET: In a relationship	Single	Divorced	Widowed	Separated	Other	Prefer not to say
Other	9%	6%	10%	11%	10%	11%	6%	5%	9%	5%	12%	10%	-	-	37%
Don't know	5%	7%	2%	3%	5%	21%	14%	-	6%	5%	2%	3%	-	100%	-
Deserve better representation	10%	12%	12%	16%	10%	3%	15%	13%	11%	12%	8%	5%	-	-	-
They are already Americans	18%	20%	20%	16%	17%	3%	9%	8%	15%	22%	26%	23%	46%	-	28%





				Social	networks memb	pership									
	Total	Pinterest	Tumbir	Instagram	Snapchat	Reddit	WeChat	Qzone	Meetup	Weibo	Other	Don't know	Not applicable I am not currently a member of any social	Democrat	Republican
Other	9%	8%	5%	10%	9%	4%	-	-	-	-	3%	-	7%	7%	11%
Don't know	5%	7%	2%	6%	7%	5%	-	33%	-	11%	15%	19%	10%	4%	7%
Deserve better representation	10%	11%	11%	11%	12%	18%	6%	-	5%	-	11%	-	14%	15%	5%
They are already Americans	18%	20%	24%	20%	18%	23%	16%	14%	10%	23%	22%	-	19%	27%	13%







	Total	Puert	Puerto Rico										
	Total	Completely oppose	Don't know	Not applicable I have not heard of this territory	Net: Support	Net: Oppose							
Other	9%	11%	-	-	7%	14%							
Don't know	5%	4%	-	-	5%	7%							
Deserve better representation	10%	-	-	-	13%	-							
They are already Americans	18%	-	-	-	24%	-							