



	Ger	nder	Age			
Total	Male	Female	18 to 34	35 to 54	55+	

How much, if at all, do you trust each of the following to tell the truth? Please select one option on each row

Journalists

Unweighted base	1223	548	675	344	385	494
Base: All US adults	1223	594	629	375	373	475
A great deal	14%	15%	13%	11%	15%	15%
A fair amount	27%	23%	32%	24%	26%	31%
Not much	29%	30%	27%	35%	29%	23%
Not at all	22%	25%	19%	16%	21%	27%
Don't know	8%	7%	10%	14%	8%	3%

Trade union leaders

Unweighted base	1223	548	675	344	385	494
Base: All US adults	1223	594	629	375	373	475
A great deal	7%	9%	5%	8%	10%	4%
A fair amount	23%	19%	26%	20%	22%	24%
Not much	28%	28%	28%	30%	24%	29%
Not at all	23%	30%	17%	15%	26%	27%
Don't know	20%	14%	25%	27%	17%	16%

Academics

Unweighted base	1223	548	675	344	385	494
Base: All US adults	1223	594	629	375	373	475
A great deal	20%	19%	21%	17%	25%	18%
A fair amount	37%	35%	39%	43%	37%	33%
Not much	21%	24%	18%	18%	18%	26%
Not at all	11%	13%	9%	9%	11%	13%
Don't know	11%	8%	13%	13%	10%	9%





-						
		Ge	nder		Age	
	Total	Male	Female	18 to 34	35 to 54	55+
How much, if at all, do you trust each of the following to tell he truth? Please select one option on each row						
Unweighted base	1223	548	675	344	385	494
Base: All US adults	1223	594	629	375	373	475
A great deal	6%	6%	5%	8%	7%	3%
A fair amount	42%	39%	44%	32%	37%	53%
Not much	35%	38%	33%	36%	36%	34%
Not at all	10%	10%	9%	12%	13%	5%
Don't know	8%	7%	10%	12%	7%	6%
Friends						
Unweighted base	1223	548	675	344	385	494
Base: All US adults	1223	594	629	375	373	475
A great deal	37%	36%	39%	36%	32%	44%
A fair amount	45%	45%	45%	41%	47%	47%
Not much	9%	10%	8%	11%	10%	7%
Not at all	4%	5%	3%	4%	5%	2%
Don't know	5%	4%	5%	9%	6%	1%
Family members						
Unweighted base	1223	548	675	344	385	494
Base: All US adults	1223	594	629	375	373	475
A great deal	47%	46%	47%	41%	40%	57%
A fair amount	36%	37%	36%	35%	40%	35%
Not much	10%	10%	10%	13%	12%	6%
Not at all	3%	3%	3%	4%	4%	2%
Don't know	4%	3%	5%	7%	5%	1%





	Ger	nder	Age			
Total	Male	Female	18 to 34	35 to 54	55+	

Again, how much, if at all, do you trust each of the following to tell the truth? Please select one option on each row.

Senior officials of the European Union

Unweighted base	1223	548	675	344	385	494
Base: All US adults	1223	594	629	375	373	475
A great deal	6%	9%	4%	9%	7%	3%
A fair amount	21%	23%	19%	20%	22%	22%
Not much	29%	28%	30%	28%	28%	32%
Not at all	23%	27%	20%	15%	26%	28%
Don't know	20%	13%	26%	28%	17%	15%

Senior officials of the US government

Unweighted base	1223	548	675	344	385	494
Base: All US adults	1223	594	629	375	373	475
A great deal	5%	7%	4%	7%	7%	3%
A fair amount	19%	20%	17%	17%	18%	20%
Not much	39%	36%	41%	35%	35%	44%
Not at all	29%	31%	27%	24%	34%	30%
Don't know	8%	6%	11%	17%	6%	3%

Government ministers in my country

Unweighted base	1223	548	675	344	385	494
Base: All US adults	1223	594	629	375	373	475
A great deal	6%	9%	4%	9%	8%	3%
A fair amount	19%	18%	19%	15%	18%	22%
Not much	38%	38%	38%	32%	39%	43%
Not at all	23%	24%	23%	23%	25%	23%
Don't know	13%	11%	16%	21%	10%	9%

Not at all

Don't know

21%

9%

22%

6%

20%

11%

20%

15%



Fieldwork dates: 13th - 14th August 2018

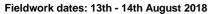
			Ge	nder		Age		
		Total	Male	Female	18 to 34	35 to 54	55+	
gain, how much, if at all, do you tro tell the truth? Please select one o	_							
Religious leaders								
	Unweighted base	1223	548	675	344	385	494	
	Base: All US adults	1223	594	629	375	373	475	
	A great deal	16%	17%	15%	13%	14%	20%	
	A fair amount	33%	29%	36%	26%	31%	39%	
	Not much	26%	28%	24%	27%	26%	25%	
	Not at all	18%	20%	16%	19%	23%	13%	
	Don't know	7%	6%	9%	15%	6%	3%	
lilitary leaders in my country	_							
	Unweighted base	1223	548	675	344	385	494	
	Base: All US adults	1223	594	629	375	373	475	
	A great deal	15%	17%	13%	12%	14%	17%	
	A fair amount	37%	37%	38%	26%	40%	45%	
	Not much	25%	24%	26%	27%	23%	25%	
	Not at all	14%	16%	11%	18%	16%	8%	
	Don't know	9%	7%	11%	17%	7%	4%	
eople who run large companies								
	Unweighted base	1223	548	675	344	385	494	
	Base: All US adults	1223	594	629	375	373	475	
	A great deal	4%	6%	3%	5%	6%	2%	
	A fair amount	25%	27%	23%	23%	23%	28%	
	Not much	41%	39%	43%	37%	39%	46%	

25%

7%

19%

5%





	Ger	nder	Age			
Total	Male	Female	18 to 34	35 to 54	55+	

In the past 5 years, have you been a member of any of the following voluntary organizations? (Please select all that apply)

Unweighted base	1223	548	675	344	385	494
Base: All US adults	1223	594	629	375	373	475
Church or religious organization	25%	24%	26%	24%	22%	28%
Art, music or cultural organization	10%	9%	10%	12%	9%	9%
Political party	18%	19%	16%	12%	13%	25%
Environmental organisation	8%	8%	8%	6%	10%	7%
Organization providing assistance to people	16%	16%	16%	13%	16%	18%
Sports club or hobby group	15%	19%	11%	21%	13%	12%
None of these	44%	42%	47%	39%	47%	46%
Don't know	5%	4%	5%	10%	5%	1%

Some people believe that what happens in their life is decided by a "higher force", such as God, fate or destiny, while other people don't believe this. Thinking about your own life, which one of the following statements comes closest to your view?

Unweighted base	1223	548	675	344	385	494
Base: All US adults	1223	594	629	375	373	475
Everything that happens in my life is caused by a "higher force", such as God, fate or destiny	23%	22%	24%	23%	23%	23%
Most of what happens in my life is caused by a "higher force", such as God, fate or destiny	19%	16%	21%	17%	15%	23%
Some of what happens in my life is caused by a "higher force", such as God, fate or destiny	20%	18%	23%	17%	23%	22%
None of what happens in my life is caused by a "higher force", such as God, fate or destiny	17%	22%	12%	20%	17%	14%
None of these	7%	7%	8%	7%	7%	8%
Don't know	14%	15%	13%	17%	16%	10%





	Gender		Age			
Total	Male	Female	18 to 34	35 to 54	55+	

Thinking about the next 12 months, would you say you generally feel optimistic or pessimistic about your own financial situation?

Unweighted base	1223	548	675	344	385	494
Base: All US adults	1223	594	629	375	373	475
Very optimistic	14%	15%	13%	12%	14%	15%
Fairly optimistic	34%	35%	32%	31%	31%	38%
Neither optimistic nor pessimistic	27%	28%	26%	26%	26%	28%
Fairly pessimistic	11%	9%	13%	12%	11%	11%
Very pessimistic	6%	5%	6%	4%	7%	7%
Don't know	8%	7%	9%	14%	10%	2%

Thinking in general about the role of government and private companies in this country's economy, which one of the following statements comes closest to your view?

Unweighted base	1223	548	675	344	385	494
Base: All US adults	1223	594	629	375	373	475
The government interferes too much in business and should give companies more freedom to operate as they see best	32%	38%	26%	28%	31%	35%
The government doesn't do enough to regulate business and should set stricter rules on how companies are allowed to operate	32%	30%	35%	29%	35%	33%
The current amount of regulation of business by the government in this country is about right	15%	17%	14%	17%	10%	18%
Don't know	20%	15%	26%	27%	23%	13%





	Gender		Age			
Total	Male	Female	18 to 34	35 to 54	55+	

Putting aside your own party preferences or views on the current government, do you think that, in general, Congress in this country does a good job or a bad job of representing the interests of people like you?

Unweighted base	1223	548	675	344	385	494
Base: All country adults	1223	594	629	375	373	475
Very good job	3%	3%	2%	5%	3%	0%
Fairly good job	12%	11%	13%	16%	10%	10%
Neither good nor bad job	21%	21%	21%	24%	22%	18%
Fairly bad job	22%	19%	26%	18%	23%	26%
Very bad job	31%	39%	24%	15%	32%	44%
Don't know	11%	8%	14%	23%	10%	2%

JCC8. How democratic or undemocratic would you say this country is, on a scale of 0 to 10, where 0 means 'completely undemocratic' and 10 means 'completely democratic'?

Unweighted base	1223	548	675	344	385	494
Base: All US adults	1223	594	629	375	373	475
0 - completely undemocratic	5%	6%	4%	4%	6%	4%
1	3%	6%	1%	2%	3%	6%
2	4%	4%	4%	4%	2%	5%
3	8%	9%	6%	7%	7%	9%
4	11%	11%	12%	11%	12%	11%
5	21%	21%	21%	17%	20%	25%
6	10%	8%	12%	7%	13%	11%
7	10%	9%	10%	10%	9%	9%
8	8%	9%	7%	9%	8%	7%
9	2%	3%	2%	3%	1%	2%
10 - completely democratic	3%	3%	3%	3%	6%	1%
Don't know	15%	12%	18%	24%	13%	10%





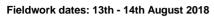
	Gender		Age			
Total	Male	Female	18 to 34	35 to 54	55+	

Which, if any, of the following sources do you tend to use at least 2-3 times per month to access news? Please select all that apply. If you don't use any sources at least 2-3 times a month to access news, please select the 'Not applicable' option.

Unweighted base	1223	548	675	344	385	494
Base: All US adults	1223	594	629	375	373	475
A printed copy of a newspaper	26%	22%	30%	7%	22%	44%
A newspaper website	27%	31%	23%	26%	28%	28%
A news website or blog not associated with a newspaper	29%	35%	23%	23%	28%	34%
Email newsletters or RSS feeds	19%	20%	17%	12%	21%	22%
Social media (e.g., Facebook, Twitter, YouTube etc.)	44%	40%	48%	47%	45%	41%
Television	60%	56%	64%	35%	58%	81%
Radio	39%	39%	38%	23%	41%	50%
Magazines	18%	17%	20%	10%	19%	24%
Podcasts	8%	10%	6%	11%	9%	5%
Other	4%	4%	3%	4%	4%	3%
Don't know	4%	3%	4%	8%	3%	1%
Not applicable – I don't use any sources at least 2-3 times a month to access news	9%	8%	10%	17%	8%	3%

And which, if any, of the following social media platforms do you use in particular to access news? Please select all that apply.

т арріу.						
Unweighted base	576	243	333	179	188	209
Base: All US adults who use social media platforms to access news	539	239	301	178	169	193
Facebook	76%	75%	77%	70%	79%	79%
Twitter	29%	34%	25%	31%	35%	21%
YouTube	36%	43%	30%	47%	32%	29%
Instagram	16%	15%	17%	30%	13%	7%
Tumblr	3%	3%	3%	5%	2%	2%
Snapchat	8%	7%	9%	17%	5%	1%
LinkedIn	6%	7%	4%	4%	5%	8%
Reddit	7%	11%	4%	11%	8%	3%
4chan	1%	1%	1%	1%	1%	1%
Discord	1%	2%	1%	2%	1%	0%
Gab	1%	1%	1%	1%	2%	1%
Other	12%	12%	13%	5%	8%	23%
Don't know	2%	2%	3%	1%	0%	5%





		Ger	nder		Age	
	Total	Male	Female	18 to 34	35 to 54	55+
Thinking about how the political system currently works in this country, which one of the following statements best reflects your view?						
Unweighted base	1223	548	675	344	385	494
Base: All US adults	1223	594	629	375	373	475
The system works fairly well and doesn't need more than minor reforms	12%	15%	10%	11%	15%	12%
The system works badly but if we elected the right people, they could put things right	40%	40%	40%	38%	32%	47%
The system is broken and it would take a total change of system to put things right	27%	27%	26%	21%	31%	28%
None of these	6%	6%	7%	6%	7%	7%
Don't know	15%	13%	16%	24%	16%	7%
Which, if any, of the following statements would you say are true? Please select all that apply.						
Unweighted base	1223	548	675	344	385	494
Base: All country adults	1223	594	629	375	373	475
Even though we live in what's called a democracy, a few people will always run things in this country anyway	38%	40%	36%	34%	37%	41%
Secret plots that harm the nation are more common in this country than in other countries	14%	14%	14%	11%	15%	16%
Humans have made contact with aliens and this fact has been deliberately hidden from the public	14%	14%	13%	14%	15%	13%
The AIDS virus was created and spread around the world on purpose by a secret group or organisation	9%	9%	9%	10%	10%	6%
Regardless of who is officially in charge of governments and other organisations, there is a single group of people who secretly control events and rule the world together	17%	19%	16%	14%	16%	21%
The official account of the Nazi Holocaust is a lie and the number of Jews killed by the Nazis during World War II has been exaggerated on purpose	4%	4%	3%	5%	5%	1%
The idea of man-made global warming is a hoax that was invented to deceive people	17%	21%	13%	9%	13%	27%
The government is deliberately hiding the truth about how many immigrants really live in this country	21%	22%	21%	10%	20%	31%
The truth about the harmful effects of vaccines is being deliberately hidden from the public	15%	16%	14%	11%	19%	15%
Muslim immigration to this country is part of a bigger plan to make Muslims a majority of this country's population	15%	19%	12%	7%	13%	24%
None of these is true	36%	32%	39%	40%	36%	32%



Fieldwork dates: 13th - 14th August 2018

		Educ	ation	
Total	No HS, High school graduate	Some college, 2-year	4-year	Post Grad

How much, if at all, do you trust each of the following to tell the truth? Please select one option on each row

Journalists

Unweighted base	1223	447	416	234	126
Base: All US adults	1223	482	399	218	125
A great deal	14%	9%	12%	21%	27%
A fair amount	27%	25%	27%	29%	33%
Not much	29%	31%	32%	23%	20%
Not at all	22%	24%	21%	21%	17%
Don't know	8%	10%	9%	5%	3%

Trade union leaders

Unweighted base	1223	447	416	234	126
Base: All US adults	1223	482	399	218	125
A great deal	7%	5%	7%	8%	13%
A fair amount	23%	20%	21%	27%	30%
Not much	28%	25%	31%	27%	29%
Not at all	23%	26%	21%	22%	19%
Don't know	20%	23%	20%	16%	9%

Academics

Unweighted base	1223	447	416	234	126
Base: All US adults	1223	482	399	218	125
A great deal	20%	9%	20%	30%	42%
A fair amount	37%	36%	41%	37%	30%
Not much	21%	24%	19%	19%	21%
Not at all	11%	15%	10%	9%	5%
Don't know	11%	15%	11%	5%	3%



Fieldwork dates: 13th - 14th August 2018

	Education					
Total	No HS, High school graduate	Some college, 2-year	4-year	Post Grad		

How much, if at all, do you trust each of the following to tell the truth? Please select one option on each row

People you meet in general

Unweighted base	1223	447	416	234	126
Base: All US adults	1223	482	399	218	125
A great deal	6%	5%	4%	9%	6%
A fair amount	42%	35%	41%	48%	58%
Not much	35%	36%	39%	34%	21%
Not at all	10%	12%	9%	6%	9%
Don't know	8%	12%	8%	3%	7%

Friends

Unweighted base	1223	447	416	234	126
Base: All US adults	1223	482	399	218	125
A great deal	37%	29%	36%	50%	53%
A fair amount	45%	45%	48%	43%	39%
Not much	9%	14%	7%	4%	4%
Not at all	4%	6%	3%	-	2%
Don't know	5%	7%	5%	2%	2%

Family members

Unweighted base	1223	447	416	234	126
Base: All US adults	1223	482	399	218	125
A great deal	47%	43%	44%	52%	61%
A fair amount	36%	34%	40%	41%	28%
Not much	10%	13%	10%	4%	8%
Not at all	3%	5%	3%	1%	-
Don't know	4%	5%	4%	3%	2%

Page 11 of 36 © 2018 YouGov plc. All Rights Reserved www.yougov.co.uk



Fieldwork dates: 13th - 14th August 2018

	Education					
Total	No HS, High school graduate	Some college, 2-year	4-year	Post Grad		

Again, how much, if at all, do you trust each of the following to tell the truth? Please select one option on each row.

Senior officials of the European Union

Unweighted base	1223	447	416	234	126
Base: All US adults	1223	482	399	218	125
A great deal	6%	6%	4%	8%	12%
A fair amount	21%	15%	23%	26%	33%
Not much	29%	30%	30%	27%	27%
Not at all	23%	25%	24%	21%	20%
Don't know	20%	23%	20%	19%	8%

Senior officials of the US government

Unweighted base	1223	447	416	234	126
Base: All US adults	1223	482	399	218	125
A great deal	5%	5%	5%	4%	8%
A fair amount	19%	18%	20%	19%	15%
Not much	39%	36%	39%	39%	45%
Not at all	29%	31%	27%	30%	29%
Don't know	8%	10%	8%	7%	3%

Government ministers in my country

Unweighted base	1223	447	416	234	126
Base: All US adults	1223	482	399	218	125
A great deal	6%	6%	7%	5%	8%
A fair amount	19%	17%	21%	19%	15%
Not much	38%	34%	35%	51%	43%
Not at all	23%	26%	23%	17%	27%
Don't know	13%	17%	13%	9%	7%



Fieldwork dates: 13th - 14th August 2018

		Education				
	Total	No HS, High school graduate	Some college, 2-year	4-year	Post Grad	
Again, how much, if at all, do you trust each of the following to tell the truth? Please select one option on each row.						
Religious leaders						
Unweighted base	1223	447	416	234	126	
Base: All US adults	1223	482	399	218	125	
A great deal	16%	17%	15%	11%	24%	
A fair amount	33%	28%	37%	39%	27%	
Not much	26%	28%	23%	29%	25%	
Not at all	18%	19%	16%	16%	22%	
Don't know	7%	8%	9%	5%	3%	
Military leaders in my country						
Unweighted base	1223	447	416	234	126	
Base: All US adults	1223	482	399	218	125	
A great deal	15%	16%	13%	12%	18%	
A fair amount	37%	31%	39%	48%	38%	
Not much	25%	23%	28%	23%	27%	
Not at all	14%	19%	11%	10%	11%	
Don't know	9%	11%	9%	8%	5%	
People who run large companies						
Unweighted base	1223	447	416	234	126	
Base: All US adults	1223	482	399	218	125	
A great deal	4%	5%	3%	5%	5%	
A fair amount	25%	25%	26%	24%	26%	
Not much	41%	35%	41%	52%	48%	
Not at all	21%	23%	22%	15%	18%	
Don't know	9%	13%	9%	4%	3%	



Fieldwork dates: 13th - 14th August 2018

	Education				
Total	l	No HS, High school graduate	Some college, 2-year	4-year	Post Grad

In the past 5 years, have you been a member of any of the following voluntary organizations? (Please select all that apply)

Unweighted base	1223	447	416	234	126
Base: All US adults	1223	482	399	218	125
Church or religious organization	25%	19%	24%	34%	40%
Art, music or cultural organization	10%	3%	11%	17%	21%
Political party	18%	6%	17%	31%	39%
Environmental organisation	8%	3%	6%	12%	23%
Organization providing assistance to people	16%	10%	15%	23%	30%
Sports club or hobby group	15%	9%	14%	24%	25%
None of these	44%	59%	44%	24%	25%
Don't know	5%	4%	7%	5%	2%

Some people believe that what happens in their life is decided by a "higher force", such as God, fate or destiny, while other people don't believe this. Thinking about your own life, which one of the following statements comes closest to your view?

Unweighted base	1223	447	416	234	126
Base: All US adults	1223	482	399	218	125
Everything that happens in my life is caused by a "higher force", such as God, fate or destiny	23%	22%	25%	25%	18%
Most of what happens in my life is caused by a "higher force", such as God, fate or destiny	19%	21%	20%	14%	11%
Some of what happens in my life is caused by a "higher force", such as God, fate or destiny	20%	18%	22%	22%	24%
None of what happens in my life is caused by a "higher force", such as God, fate or destiny	17%	12%	15%	22%	31%
None of these	7%	9%	7%	6%	7%
Don't know	14%	18%	12%	10%	9%



Fieldwork dates: 13th - 14th August 2018

	Education					
Total	No HS, High school graduate	Some college, 2-year	4-year	Post Grad		

Thinking about the next 12 months, would you say you generally feel optimistic or pessimistic about your own financial situation?

Unweighted base	1223	447	416	234	126
Base: All US adults	1223	482	399	218	125
Very optimistic	14%	9%	17%	19%	17%
Fairly optimistic	34%	28%	35%	40%	40%
Neither optimistic nor pessimistic	27%	31%	25%	22%	26%
Fairly pessimistic	11%	12%	12%	8%	13%
Very pessimistic	6%	7%	6%	6%	1%
Don't know	8%	13%	6%	6%	3%

Thinking in general about the role of government and private companies in this country's economy, which one of the following statements comes closest to your view?

Unweighted base	1223	447	416	234	126
Base: All US adults	1223	482	399	218	125
The government interferes too much in business and should give companies more freedom to operate as they see best	32%	32%	34%	31%	26%
The government doesn't do enough to regulate business and should set stricter rules on how companies are allowed to operate	32%	26%	32%	40%	47%
The current amount of regulation of business by the government in this country is about right	15%	13%	17%	14%	20%
Don't know	20%	29%	17%	15%	6%



Fieldwork dates: 13th - 14th August 2018

	Education					
Total	No HS, High school graduate	Some college, 2-year	4-year	Post Grad		

Putting aside your own party preferences or views on the current government, do you think that, in general, Congress in this country does a good job or a bad job of representing the interests of people like you?

Unweighted base	1223	447	416	234	126
Base: All country adults	1223	482	399	218	125
Very good job	3%	2%	2%	6%	2%
Fairly good job	12%	11%	16%	8%	8%
Neither good nor bad job	21%	25%	20%	17%	12%
Fairly bad job	22%	19%	24%	24%	26%
Very bad job	31%	27%	26%	39%	49%
Don't know	11%	15%	11%	6%	3%

JCC8. How democratic or undemocratic would you say this country is, on a scale of 0 to 10, where 0 means 'completely undemocratic' and 10 means 'completely democratic'?

Unweighted base	1223	447	416	234	126
Base: All US adults	1223	482	399	218	125
0 - completely undemocratic	5%	7%	5%	1%	4%
1	3%	4%	1%	7%	4%
2	4%	4%	4%	3%	4%
3	8%	5%	7%	12%	14%
4	11%	10%	11%	9%	18%
5	21%	21%	24%	21%	14%
6	10%	8%	12%	11%	12%
7	10%	8%	8%	14%	13%
8	8%	7%	6%	11%	9%
9	2%	2%	3%	1%	3%
10 - completely democratic	3%	3%	3%	4%	4%
Don't know	15%	22%	15%	7%	3%



Fieldwork dates: 13th - 14th August 2018

	Education					
Total	No HS, High school graduate	Some college, 2-year	4-year	Post Grad		

Which, if any, of the following sources do you tend to use at least 2-3 times per month to access news? Please select all that apply. If you don't use any sources at least 2-3 times a month to access news, please select the 'Not applicable' option.

_					
Unweighted base	1223	447	416	234	126
Base: All US adults	1223	482	399	218	125
A printed copy of a newspaper	26%	22%	24%	31%	39%
A newspaper website	27%	15%	27%	41%	52%
A news website or blog not associated with a newspaper	29%	18%	28%	39%	52%
Email newsletters or RSS feeds	19%	12%	19%	26%	29%
Social media (e.g., Facebook, Twitter, YouTube etc.)	44%	37%	48%	51%	47%
Television	60%	61%	57%	60%	69%
Radio	39%	31%	40%	43%	59%
Magazines	18%	13%	16%	23%	38%
Podcasts	8%	4%	8%	13%	13%
Other	4%	3%	3%	5%	4%
Don't know	4%	6%	2%	2%	2%
Not applicable – I don't use any sources at least 2-3 times a month to access news	9%	12%	11%	4%	-

And which, if any, of the following social media platforms do you use in particular to access news? Please select all that apply.

apply.					
Unweighted base	576	181	209	120	66
Base: All US adults who use social media platforms to access news	539	179	191	111	59
Facebook	76%	78%	79%	70%	71%
Twitter	29%	22%	31%	29%	41%
YouTube	36%	34%	41%	34%	27%
Instagram	16%	16%	20%	14%	10%
Tumblr	3%	1%	5%	2%	6%
Snapchat	8%	7%	10%	5%	8%
LinkedIn	6%	1%	5%	9%	16%
Reddit	7%	3%	7%	13%	7%
4chan	1%	-	1%	1%	4%
Discord	1%	0%	2%	-	3%
Gab	1%	0%	1%	-	5%
Other	12%	16%	10%	12%	11%
Don't know	2%	3%	2%	1%	5%



Fieldwork dates: 13th - 14th August 2018

			Educa	ation	
	Total	No HS, High school graduate	Some college, 2-year	4-year	Post Grad
Thinking about how the political system currently works in this country, which one of the following statements best reflects your view?					
Unweighted base	1223	447	416	234	126
Base: All US adults	1223	482	399	218	125
The system works fairly well and doesn't need more than minor reforms	12%	8%	13%	18%	19%
The system works badly but if we elected the right people, they could put things right	40%	33%	41%	50%	45%
The system is broken and it would take a total change of system to put things right	27%	31%	25%	20%	29%
None of these	6%	8%	5%	6%	4%
Don't know	15%	21%	15%	5%	3%
Which, if any, of the following statements would you say are true? Please select all that apply.					
Unweighted base	1223	447	416	234	126
Base: All country adults	1223	482	399	218	125
Even though we live in what's called a democracy, a few people will always run things in this country anyway	38%	39%	39%	34%	34%
Secret plots that harm the nation are more common in this country than in other countries	14%	16%	16%	10%	7%
Humans have made contact with aliens and this fact has been deliberately hidden from the public	14%	14%	16%	13%	7%
The AIDS virus was created and spread around the world on purpose by a secret group or organisation	9%	9%	9%	8%	5%
Regardless of who is officially in charge of governments and other organisations, there is a single group of people who secretly control events and rule the world together	17%	19%	20%	14%	12%
The official account of the Nazi Holocaust is a lie and the number of Jews killed by the Nazis during World War II has been exaggerated on purpose	4%	3%	3%	5%	7%
The idea of man-made global warming is a hoax that was invented to deceive people	17%	16%	18%	18%	17%
The government is deliberately hiding the truth about how many immigrants really live in this country	21%	24%	21%	18%	15%
The truth about the harmful effects of vaccines is being deliberately hidden from the public	15%	15%	17%	12%	11%
Muslim immigration to this country is part of a bigger plan to make Muslims a majority of this country's population	15%	18%	14%	11%	14%
None of these is true	36%	34%	32%	41%	42%

Page 18 of 36 © 2018 YouGov plc. All Rights Reserved www.yougov.co.uk

Fieldwork dates: 13th - 14th August 2018

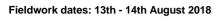


					Er	nployment stat	tus			
	Total	Full-time	Part-time	Temporarily laid off	Unemployed	Retired	Permanently disabled	Homemaker	Student	Other
How much, if at all, do you trust each of the following to tell he truth? Please select one option on each row										
Journalists										
Unweighted base	1223	454	136	12	96	255	94	88	70	18
Base: All US adults	1223	422	138	13	114	258	94	85	79	20
A great deal	14%	17%	11%	10%	12%	16%	11%	8%	12%	4%
A fair amount	27%	26%	34%	15%	17%	31%	24%	30%	28%	22%
Not much	29%	27%	31%	61%	37%	21%	32%	38%	34%	16%
Not at all	22%	22%	17%	8%	24%	29%	21%	13%	9%	39%
Don't know	8%	8%	7%	7%	11%	3%	11%	10%	17%	19%
rade union leaders										
Unweighted base	1223	454	136	12	96	255	94	88	70	18
Base: All US adults	1223	422	138	13	114	258	94	85	79	20
A great deal	7%	10%	7%	10%	9%	4%	3%	4%	8%	4%
A fair amount	23%	24%	28%	17%	19%	22%	23%	21%	19%	11%
Not much	28%	27%	27%	41%	20%	30%	23%	34%	33%	23%
Not at all	23%	22%	22%	20%	30%	30%	21%	14%	9%	32%
Don't know	20%	17%	16%	12%	23%	14%	29%	27%	31%	29%
academics										
Unweighted base	1223	454	136	12	96	255	94	88	70	18
Base: All US adults		422	138	13	114	258	94	85	79	20
A great deal		24%	18%	16%	18%	17%	18%	17%	22%	13%
A fair amount		38%	42%	47%	42%	34%	29%	37%	39%	29%
Not much		17%	24%	9%	15%	27%	24%	24%	19%	22%
Not at all		12%	5%	13%	16%	13%	10%	7%	8%	12%
Don't know	11%	9%	10%	14%	9%	9%	19%	16%	12%	23%

Fieldwork dates: 13th - 14th August 2018



					En	nployment sta	tus			
	Total	Full-time	Part-time	Temporarily laid off	Unemployed	Retired	Permanently disabled	Homemaker	Student	Other
How much, if at all, do you trust each of the following to tell the truth? Please select one option on each row										
People you meet in general										
Unweighted base	1223	454	136	12	96	255	94	88	70	18
Base: All US adults	1223	422	138	13	114	258	94	85	79	20
A great deal	6%	6%	6%	10%	7%	4%	3%	6%	4%	-
A fair amount	42%	41%	47%	13%	29%	53%	38%	39%	33%	28%
Not much	35%	35%	32%	66%	39%	32%	40%	37%	33%	33%
Not at all	10%	10%	9%	-	18%	5%	7%	6%	14%	21%
Don't know	8%	8%	5%	12%	7%	6%	12%	12%	15%	19%
Friends										
Unweighted base	1223	454	136	12	96	255	94	88	70	18
Base: All US adults	1223	422	138	13	114	258	94	85	79	20
A great deal	37%	39%	40%	27%	26%	42%	30%	37%	41%	21%
A fair amount	45%	43%	49%	64%	41%	49%	44%	46%	36%	50%
Not much	9%	9%	6%	9%	19%	4%	15%	8%	11%	10%
Not at all	4%	5%	1%	-	9%	2%	5%	3%	-	-
Don't know	5%	4%	4%	-	6%	2%	7%	7%	12%	19%
amily members										
Unweighted base	1223	454	136	12	96	255	94	88	70	18
Base: All US adults	1223	422	138	13	114	258	94	85	79	20
A great deal	47%	47%	43%	49%	36%	58%	45%	47%	36%	26%
A fair amount	36%	35%	47%	40%	32%	36%	29%	40%	37%	35%
Not much	10%	11%	6%	3%	23%	4%	10%	9%	17%	15%
Not at all	3%	3%	2%	7%	2%	2%	10%	3%	-	5%
Don't know	4%	4%	3%	-	6%	1%	6%	2%	10%	19%





					Eı	mployment sta	tus			
	Total	Full-time	Part-time	Temporarily laid off	Unemployed	Retired	Permanently disabled	Homemaker	Student	Other
Again, how much, if at all, do you trust each of the following to tell the truth? Please select one option on each row.										
Senior officials of the European Union										
Unweighted bas	1223	454	136	12	96	255	94	88	70	18
Base: All US adult	s 1223	422	138	13	114	258	94	85	79	20
A great dea	d 6%	7%	7%	-	6%	5%	5%	5%	8%	3%
A fair amour	t 21%	23%	19%	22%	22%	24%	17%	15%	22%	10%
Not muc	n 29%	25%	40%	46%	28%	31%	24%	34%	25%	23%
Not at a	11 23%	26%	18%	20%	22%	28%	23%	14%	16%	25%
Don't know	v 20%	18%	16%	12%	22%	12%	31%	32%	29%	39%
Senior officials of the US government										
Unweighted bas	e 1223	454	136	12	96	255	94	88	70	18
Base: All US adult	1223	422	138	13	114	258	94	85	79	20
A great dea	ıl 5%	7%	8%	10%	10%	4%	2%	4%	-	-
A fair amour	t 19%	16%	20%	44%	15%	21%	22%	22%	15%	-
Not muc	n 39%	38%	43%	12%	35%	40%	35%	36%	42%	48%
Not at a	II 29%	30%	23%	27%	29%	32%	32%	25%	25%	33%
Don't know	v 8%	8%	7%	7%	11%	3%	8%	13%	18%	19%
Government ministers in my country										
Unweighted bas	1223	454	136	12	96	255	94	88	70	18
Base: All US adult		422	138	13	114	258	94	85	79	20
A great dea		8%	8%	9%	11%	4%	4%	6%	1%	-
A fair amour		15%	25%	18%	14%	22%	15%	20%	28%	5%
Not muc		40%	35%	53%	36%	43%	34%	34%	28%	36%
Not at a		23%	20%	13%	22%	24%	29%	24%	23%	30%
Don't know		14%	13%	7%	17%	7%	18%	15%	20%	29%





	Employment status									
	Total	Full-time	Part-time	Temporarily laid off	Unemployed	Retired	Permanently disabled	Homemaker	Student	Othe
Again, how much, if at all, do you trust each of the following o tell the truth? Please select one option on each row.										
Religious leaders										
Unweighted base		454	136	12	96	255	94	88	70	18
Base: All US adults	1223	422	138	13	114	258	94	85	79	20
A great deal	16%	15%	20%	13%	12%	20%	12%	25%	7%	2%
A fair amount	33%	29%	36%	27%	29%	41%	32%	33%	29%	17%
Not much	26%	26%	26%	32%	31%	24%	31%	21%	26%	119
Not at all	18%	23%	12%	21%	16%	13%	17%	16%	21%	45%
Don't know	7%	8%	6%	7%	12%	2%	7%	5%	17%	26%
lilitary leaders in my country										
Unweighted base	1223	454	136	12	96	255	94	88	70	18
Base: All US adults	1223	422	138	13	114	258	94	85	79	20
A great deal	15%	14%	16%	25%	16%	19%	10%	14%	3%	4%
A fair amount	37%	40%	39%	8%	20%	46%	32%	42%	26%	30%
Not much	25%	22%	27%	41%	31%	23%	27%	22%	36%	15%
Not at all	14%	15%	7%	15%	24%	9%	20%	5%	17%	33%
Don't know	9%	8%	11%	12%	9%	4%	10%	17%	18%	19%
eople who run large companies										
Unweighted base	1223	454	136	12	96	255	94	88	70	18
Base: All US adults	1223	422	138	13	114	258	94	85	79	20
A great deal	4%	5%	5%	10%	8%	4%	6%	2%	-	-
A fair amount	25%	25%	28%	38%	24%	25%	21%	25%	26%	18%
Not much	41%	40%	47%	28%	31%	49%	29%	46%	37%	33%
Not at all	21%	24%	15%	19%	26%	17%	31%	14%	15%	28%
Don't know	9%	7%	5%	5%	11%	5%	13%	13%	21%	21%

Fieldwork dates: 13th - 14th August 2018



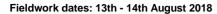
	Employment status											
Total	Full-time	Part-time	Temporarily laid off	Unemployed	Retired	Permanently disabled	Homemaker	Student	Other			

In the past 5 years, have you been a member of any of the following voluntary organizations? (Please select all that apply)

Unweighted base	1223	454	136	12	96	255	94	88	70	18
Base: All US adults	1223	422	138	13	114	258	94	85	79	20
Church or religious organization	25%	24%	29%	37%	14%	34%	13%	30%	23%	8%
Art, music or cultural organization	10%	13%	11%	16%	4%	8%	5%	3%	15%	19%
Political party	18%	19%	20%	-	7%	29%	11%	5%	11%	13%
Environmental organisation	8%	10%	6%	13%	4%	8%	7%	3%	12%	-
Organization providing assistance to people	16%	19%	17%	17%	10%	20%	10%	10%	13%	3%
Sports club or hobby group	15%	17%	19%	23%	13%	11%	3%	7%	30%	11%
None of these	44%	45%	36%	29%	53%	38%	65%	55%	28%	50%
Don't know	5%	3%	7%	-	12%	1%	4%	7%	12%	19%

Some people believe that what happens in their life is decided by a "higher force", such as God, fate or destiny, while other people don't believe this. Thinking about your own life, which one of the following statements comes closest to your view?

Unweighted base	1223	454	136	12	96	255	94	88	70	18
Base: All US adults	1223	422	138	13	114	258	94	85	79	20
Everything that happens in my life is caused by a "higher force", such as God, fate or destiny	23%	20%	28%	44%	18%	27%	19%	34%	17%	32%
Most of what happens in my life is caused by a "higher force", such as God, fate or destiny	19%	17%	20%	11%	12%	23%	26%	18%	19%	7%
Some of what happens in my life is caused by a "higher force", such as God, fate or destiny	20%	22%	21%	21%	18%	22%	13%	23%	13%	16%
None of what happens in my life is caused by a "higher force", such as God, fate or destiny	17%	23%	12%	7%	14%	13%	14%	8%	27%	8%
None of these	7%	9%	3%	5%	9%	6%	11%	6%	10%	2%
Don't know	14%	10%	17%	12%	28%	10%	17%	11%	14%	35%





	Employment status												
Total	Full-time	Part-time	Temporarily laid off	Unemployed	Retired	Permanently disabled	Homemaker	Student	Other				

Thinking about the next 12 months, would you say you generally feel optimistic or pessimistic about your own financial situation?

Unweighted base	1223	454	136	12	96	255	94	88	70	18
Base: All US adults	1223	422	138	13	114	258	94	85	79	20
Very optimistic	14%	14%	13%	10%	13%	18%	4%	19%	5%	33%
Fairly optimistic	34%	35%	38%	54%	23%	39%	18%	30%	36%	28%
Neither optimistic nor pessimistic	27%	29%	25%	21%	22%	24%	43%	20%	30%	6%
Fairly pessimistic	11%	11%	9%	15%	14%	9%	14%	16%	13%	14%
Very pessimistic	6%	5%	7%	-	7%	6%	10%	9%	3%	-
Don't know	8%	6%	9%	-	21%	4%	10%	6%	12%	19%

Thinking in general about the role of government and private companies in this country's economy, which one of the following statements comes closest to your view?

,										
Unweighted base	1223	454	136	12	96	255	94	88	70	18
Base: All US adults	1223	422	138	13	114	258	94	85	79	20
The government interferes too much in business and should give companies more freedom to operate as they see best	3.70%	32%	31%	26%	28%	36%	33%	27%	28%	34%
The government doesn't do enough to regulate business and should set stricter rules on how companies are allowed to operate		34%	29%	43%	30%	37%	25%	30%	31%	37%
The current amount of regulation of business by the government in this country is about right	15%	14%	12%	31%	12%	18%	17%	20%	20%	5%
Don't know	20%	21%	28%	-	31%	9%	25%	22%	21%	23%

Fieldwork dates: 13th - 14th August 2018



		Employment status												
Total	Full-time	Part-time	Temporarily laid off	Unemployed	Retired	Permanently disabled	Homemaker	Student	Other					

Putting aside your own party preferences or views on the current government, do you think that, in general, Congress in this country does a good job or a bad job of representing the interests of people like you?

Unweighted base	1223	454	136	12	96	255	94	88	70	18
Base: All country adults	1223	422	138	13	114	258	94	85	79	20
Very good job	3%	3%	4%	-	1%	0%	1%	6%	2%	16%
Fairly good job	12%	10%	14%	49%	12%	11%	10%	16%	15%	4%
Neither good nor bad job	21%	25%	22%	30%	20%	16%	22%	14%	18%	12%
Fairly bad job	22%	22%	21%	9%	15%	26%	27%	23%	24%	20%
Very bad job	31%	30%	27%	12%	24%	44%	30%	23%	27%	31%
Don't know	11%	9%	12%	-	28%	3%	10%	18%	14%	17%

JCC8. How democratic or undemocratic would you say this country is, on a scale of 0 to 10, where 0 means 'completely undemocratic' and 10 means 'completely democratic'?

completely democratic :										
Unweighted base	1223	454	136	12	96	255	94	88	70	18
Base: All US adults	1223	422	138	13	114	258	94	85	79	20
0 - completely undemocratic	5%	3%	5%	-	7%	3%	12%	8%	4%	8%
1	3%	3%	1%	-	3%	7%	5%	1%	-	-
2	4%	3%	6%	7%	1%	5%	2%	2%	6%	-
3	8%	7%	7%	3%	7%	11%	9%	6%	4%	7%
4	11%	11%	11%	-	13%	12%	9%	10%	14%	-
5	21%	21%	23%	35%	18%	21%	26%	18%	11%	43%
6	10%	9%	16%	7%	10%	10%	7%	13%	11%	5%
7	10%	9%	11%	-	4%	10%	8%	16%	14%	7%
8	8%	11%	6%	22%	2%	7%	3%	5%	4%	19%
9	2%	2%	1%	9%	1%	2%	3%	1%	6%	-
10 - completely democratic	3%	4%	3%	5%	5%	1%	-	4%	7%	-
Don't know	15%	16%	11%	12%	28%	9%	15%	15%	20%	11%





		Employment status												
Total	Full-time	Part-time	Temporarily laid off	Unemployed	Retired	Permanently disabled	Homemaker	Student	Other					

Which, if any, of the following sources do you tend to use at least 2-3 times per month to access news? Please select all that apply. If you don't use any sources at least 2-3 times a month to access news, please select the 'Not applicable' option.

Unweighted base	1223	454	136	12	96	255	94	88	70	18
Base: All US adults	1223	422	138	13	114	258	94	85	79	20
A printed copy of a newspaper	26%	25%	25%	12%	15%	43%	24%	24%	6%	5%
A newspaper website	27%	32%	31%	15%	15%	28%	19%	15%	34%	19%
A news website or blog not associated with a newspaper	29%	33%	26%	36%	17%	31%	22%	19%	29%	48%
Email newsletters or RSS feeds	19%	21%	20%	22%	11%	23%	16%	10%	11%	15%
Social media (e.g., Facebook, Twitter, YouTube etc.)	44%	45%	46%	49%	32%	42%	42%	55%	46%	67%
Television	60%	57%	62%	59%	42%	81%	67%	60%	31%	41%
Radio	39%	43%	47%	17%	24%	51%	29%	28%	11%	41%
Magazines	18%	17%	20%	29%	12%	28%	15%	8%	13%	13%
Podcasts	8%	10%	7%	15%	7%	5%	3%	2%	15%	25%
Other	4%	4%	6%	-	2%	4%	4%	2%	6%	-
Don't know	4%	4%	3%	-	14%	1%	3%	-	1%	-
Not applicable – I don't use any sources at least 2-3 times a month to access news	9%	6%	6%	7%	17%	1%	18%	20%	22%	13%


And which, if any, of the following social media platforms do you use in particular to access news? Please select all that apply.

at apply.										
Unweighted base	576	217	61	5	35	116	46	49	37	10
Base: All US adults who use social media platforms to access news	539	189	63	6	37	109	40	46	36	13
Facebook	76%	78%	76%	74%	83%	78%	81%	89%	43%	48%
Twitter	29%	30%	24%	19%	32%	18%	28%	26%	58%	39%
YouTube	36%	33%	40%	74%	41%	31%	22%	41%	50%	33%
Instagram	16%	20%	20%	65%	10%	7%	9%	25%	16%	18%
Tumblr	3%	3%	5%	19%	5%	2%	-	-	5%	-
Snapchat	8%	6%	10%	28%	19%	2%	3%	16%	12%	-
LinkedIn	6%	7%	2%	44%	7%	6%	4%	-	4%	8%
Reddit	7%	13%	2%	-	9%	3%	-	4%	11%	-
4chan	1%	0%	2%	19%	-	1%	-	-	3%	-
Discord	1%	2%	2%	-	-	1%	2%	-	-	-
Gab	1%	1%	2%	19%	-	1%	-	-	3%	-
Other	12%	12%	6%	-	9%	22%	10%	8%	4%	19%
Don't know	2%	1%	5%	-	-	6%	-	4%	-	-
4chan Discord Gab Other	1% 1% 1% 12%	0% 2% 1% 12%	2% 2% 2% 6%	19% - 19% -	- - - 9%	1% 1% 1% 22%	- 2% - 10%	- - - 8%	3% - 3% 4%	- - - 19%

Fieldwork dates: 13th - 14th August 2018



					Em	nployment sta	tus			
	Total	Full-time	Part-time	Temporarily laid off	Unemployed	Retired	Permanently disabled	Homemaker	Student	Other
Thinking about how the political system currently works in this country, which one of the following statements best reflects your view?										
Unweighted base	1223	454	136	12	96	255	94	88	70	18
Base: All US adults	1223	422	138	13	114	258	94	85	79	20
The system works fairly well and doesn't need more than minor reforms	12%	16%	15%	7%	5%	14%	7%	12%	6%	7%
The system works badly but if we elected the right people, they could put things right	40%	38%	38%	67%	38%	50%	26%	30%	47%	30%
The system is broken and it would take a total change of system to put things right	27%	25%	28%	20%	21%	26%	38%	31%	19%	42%
None of these	6%	7%	7%	7%	6%	6%	6%	7%	6%	2%
Don't know	15%	13%	12%	-	31%	4%	23%	20%	22%	19%
Which, if any, of the following statements would you say are true? Please select all that apply.										
Unweighted base	1223	454	136	12	96	255	94	88	70	18
Base: All country adults	1223	422	138	13	114	258	94	85	79	20
Even though we live in what's called a democracy, a few people will always run things in this country anyway	38%	33%	37%	14%	32%	45%	42%	49%	41%	23%
Secret plots that harm the nation are more common in this country than in other countries	14%	13%	19%	48%	8%	15%	18%	16%	7%	9%
Humans have made contact with aliens and this fact has been deliberately hidden from the public	14%	13%	18%	12%	11%	15%	17%	7%	15%	18%
The AIDS virus was created and spread around the world on purpose by a secret group or organisation	9%	8%	17%	14%	11%	4%	11%	8%	11%	5%
Regardless of who is officially in charge of governments and other organisations, there is a single group of people who secretly control events and rule the world together	17%	15%	18%	19%	13%	22%	25%	22%	6%	13%
The official account of the Nazi Holocaust is a lie and the number of Jews killed by the Nazis during World War II has been exaggerated on purpose	4%	4%	5%	9%	9%	1%	1%	2%	3%	3%
The idea of man-made global warming is a hoax that was invented to deceive people	17%	16%	16%	8%	11%	27%	16%	18%	4%	21%
The government is deliberately hiding the truth about how many immigrants really live in this country	21%	18%	27%	38%	14%	29%	25%	15%	9%	20%
The truth about the harmful effects of vaccines is being deliberately hidden from the public	15%	15%	20%	37%	11%	15%	16%	19%	3%	9%
Muslim immigration to this country is part of a bigger plan to make Muslims a majority of this country's population	15%	15%	11%	17%	6%	26%	13%	15%	9%	10%
None of these is true	36%	40%	30%	20%	45%	28%	34%	29%	40%	40%



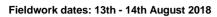


				2010	6 Presidential	vote		
	Total	Hillary Clinton	Donald Trump	Gary Johnson	Jill Stein	Evan McMullin	Other	Did not vote for President
How much, if at all, do you trust each of the following to tell the truth? Please select one option on each row								
Journalists								
Unweighted base	1223	434	372	34	22	3	20	338
Base: All US adults	1223	331	325	18	11	1	9	527
A great deal	14%	30%	3%	6%	5%	42%	24%	10%
A fair amount	27%	48%	13%	24%	55%	29%	18%	23%
Not much	29%	13%	37%	44%	18%	30%	28%	34%
Not at all	22%	5%	46%	26%	23%	-	30%	18%
Don't know	8%	4%	1%	-	-	-	-	15%
Trade union leaders								
Unweighted base	1223	434	372	34	22	3	20	338
Base: All US adults	1223	331	325	18	11	1	9	527
A great deal	7%	11%	2%	-	8%	-	4%	8%
A fair amount	23%	41%	13%	13%	46%	-	33%	17%
Not much	28%	22%	35%	35%	21%	-	24%	27%
Not at all	23%	8%	38%	38%	10%	30%	26%	23%
Don't know	20%	18%	12%	14%	14%	70%	14%	26%
Academics								
Unweighted base	1223	434	372	34	22	3	20	338
Base: All US adults	1223	331	325	18	11	1	9	527
A great deal	20%	39%	7%	20%	18%	42%	19%	16%
A fair amount	37%	42%	31%	36%	58%	29%	32%	38%
Not much	21%	7%	38%	30%	19%	30%	28%	19%
Not at all	11%	3%	18%	13%	5%	-	16%	13%
Don't know	11%	9%	7%	2%	-	-	5%	15%





				2010	6 Presidential	vote		
	Total	Hillary Clinton	Donald Trump	Gary Johnson	Jill Stein	Evan McMullin	Other	Did not vote for Presiden
How much, if at all, do you trust each of the following to tell the truth? Please select one option on each row								
People you meet in general								
Unweighted base	1223	434	372	34	22	3	20	338
Base: All US adults	1223	331	325	18	11	1	9	527
A great deal	6%	4%	5%	-	-	42%	4%	7%
A fair amount	42%	53%	50%	46%	38%	58%	44%	29%
Not much	35%	33%	35%	47%	54%	-	28%	36%
Not at all	10%	5%	5%	-	7%	-	23%	16%
Don't know	8%	5%	5%	6%	-	-	-	13%
Friends								
Unweighted base	1223	434	372	34	22	3	20	338
Base: All US adults	1223	331	325	18	11	1	9	527
A great deal	37%	45%	42%	32%	27%	58%	34%	30%
A fair amount	45%	46%	49%	49%	59%	42%	56%	41%
Not much	9%	5%	6%	19%	14%	-	10%	13%
Not at all	4%	2%	2%	-	-	-	-	6%
Don't know	5%	2%	1%	-	-	-	_	9%
Family members								, ,,,
Unweighted base	4000	434	372	34	22	2	20	338
Base: All US adults	1223					3		
	1223	331	325	18	11	1	9	527
A great deal A fair amount	47% 36%	50% 38%	56%	45% 34%	19% 58%	30% 29%	41% 44%	39% 36%
A fair amount Not much			35%					
	10%	7%	5%	20%	18%	42%	15%	14%
Not at all	3%	2%	2%	-	5%	-	-	4%
Don't know	4%	3%	1%	-	-	-	-	7%





				201	6 Presidential	vote		
	Total	Hillary Clinton	Donald Trump	Gary Johnson	Jill Stein	Evan McMullin	Other	Did not vote for President
Again, how much, if at all, do you trust each of the following to tell the truth? Please select one option on each row.								
Senior officials of the European Union								
Unweighted base	1223	434	372	34	22	3	20	338
Base: All US adults	1223	331	325	18	11	1	9	527
A great deal	6%	8%	4%	-	5%	-	-	7%
A fair amount	21%	37%	10%	12%	7%	42%	19%	19%
Not much	29%	25%	37%	41%	62%	58%	18%	26%
Not at all	23%	10%	37%	40%	13%	-	48%	23%
Don't know	20%	19%	12%	7%	14%	-	14%	26%
Senior officials of the US government								
Unweighted base	1223	434	372	34	22	3	20	338
Base: All US adults	1223	331	325	18	11	1	9	527
A great deal	5%	4%	5%	-	3%	-	-	7%
A fair amount	19%	16%	25%	5%	4%	-	30%	17%
Not much	39%	42%	44%	45%	56%	58%	22%	33%
Not at all	29%	35%	23%	50%	36%	42%	48%	28%
Don't know	8%	4%	2%	-	-	-	-	16%
Government ministers in my country								
Unweighted base	1223	434	372	34	22	3	20	338
Base: All US adults	1223	331	325	18	11	1	9	527
A great deal	6%	3%	6%	-	-	-	-	10%
A fair amount	19%	21%	24%	9%	18%	-	14%	14%
Not much	38%	47%	40%	57%	52%	58%	30%	31%
Not at all	23%	20%	21%	33%	31%	42%	42%	26%
Don't know	13%	9%	9%	2%	-	-	14%	19%



Fieldwork dates: 13th - 14th August 2018

				2010	6 Presidential	vote		
	Total	Hillary Clinton	Donald Trump	Gary Johnson	Jill Stein	Evan McMullin	Other	Did not vote for Presiden
again, how much, if at all, do you trust each of the following tell the truth? Please select one option on each row.								
Religious leaders								
Unweighted base	1223	434	372	34	22	3	20	338
Base: All US adults	1223	331	325	18	11	1	9	527
A great deal	16%	12%	26%	15%	5%	-	15%	12%
A fair amount	33%	32%	44%	36%	22%	100%	35%	26%
Not much	26%	29%	22%	28%	38%	-	32%	26%
Not at all	18%	22%	6%	19%	30%	-	19%	23%
Don't know	7%	4%	2%	3%	5%	-	-	13%
filitary leaders in my country								
Unweighted base	1223	434	372	34	22	3	20	338
Base: All US adults	1223	331	325	18	11	1	9	527
A great deal	15%	10%	26%	13%	-	-	9%	11%
A fair amount	37%	43%	50%	29%	37%	100%	31%	26%
Not much	25%	29%	16%	37%	32%	-	28%	28%
Not at all	14%	12%	6%	19%	31%	-	27%	19%
Don't know	9%	6%	3%	2%	-	-	5%	16%
eople who run large companies								
Unweighted base	1223	434	372	34	22	3	20	338
Base: All US adults	1223	331	325	18	11	1	9	527
A great deal	4%	4%	5%	-	-	-	-	5%
A fair amount	25%	19%	39%	9%	3%	-	32%	21%
Not much	41%	48%	43%	66%	52%	71%	32%	35%
Not at all	21%	24%	11%	25%	41%	29%	32%	24%
Don't know	9%	5%	3%	-	4%	-	4%	16%





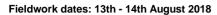
		2016 Presidential vote											
Total	Hillary Clinton	Donald Trump	Gary Johnson	Jill Stein	Evan McMullin	Other	Did not vote for President						

In the past 5 years, have you been a member of any of the following voluntary organizations? (Please select all that apply)

Unweighted base	1223	434	372	34	22	3	20	338
Base: All US adults	1223	331	325	18	11	1	9	527
Church or religious organization	25%	19%	37%	44%	19%	100%	33%	21%
Art, music or cultural organization	10%	15%	7%	17%	15%	71%	5%	7%
Political party	18%	30%	22%	21%	29%	-	14%	6%
Environmental organisation	8%	14%	6%	13%	22%	42%	-	5%
Organization providing assistance to people	16%	21%	17%	15%	33%	71%	11%	12%
Sports club or hobby group	15%	17%	15%	15%	27%	42%	19%	13%
None of these	44%	41%	40%	30%	50%	-	43%	50%
Don't know	5%	3%	1%	2%	-	-	4%	9%

Some people believe that what happens in their life is decided by a "higher force", such as God, fate or destiny, while other people don't believe this. Thinking about your own life, which one of the following statements comes closest to your view?

-								
Unweighted base	1223	434	372	34	22	3	20	338
Base: All US adults	1223	331	325	18	11	1	9	527
Everything that happens in my life is caused by a "higher force", such as God, fate or destiny	23%	18%	28%	8%	5%	58%	9%	24%
Most of what happens in my life is caused by a "higher force", such as God, fate or destiny	19%	13%	29%	26%	14%	-	22%	16%
Some of what happens in my life is caused by a "higher force", such as God, fate or destiny	20%	24%	23%	22%	22%	42%	23%	17%
None of what happens in my life is caused by a "higher force", such as God, fate or destiny	17%	26%	10%	14%	46%	-	21%	14%
None of these	7%	7%	5%	2%	8%	-	8%	9%
Don't know	14%	11%	6%	27%	5%	-	16%	19%





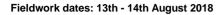
	2016 Presidential vote									
Total	Hillary Clinton	Donald Trump	Gary Johnson	Jill Stein	Evan McMullin	Other	Did not vote for President			

Thinking about the next 12 months, would you say you generally feel optimistic or pessimistic about your own financial situation?

Unweighted base	1223	434	372	34	22	3	20	338
Base: All US adults	1223	331	325	18	11	1	9	527
Very optimistic	14%	11%	22%	22%	-	-	12%	10%
Fairly optimistic	34%	42%	39%	27%	36%	58%	29%	26%
Neither optimistic nor pessimistic	27%	22%	23%	32%	43%	42%	29%	31%
Fairly pessimistic	11%	14%	9%	12%	12%	-	17%	11%
Very pessimistic	6%	6%	5%	6%	9%	-	10%	6%
Don't know	8%	4%	2%	2%	-	-	4%	15%

Thinking in general about the role of government and private companies in this country's economy, which one of the following statements comes closest to your view?

Unweighted base	1223	434	372	34	22	3	20	338
Base: All US adults	1223	331	325	18	11	1	9	527
The government interferes too much in business and should give companies more freedom to operate as they see best	32%	14%	59%	45%	10%	58%	43%	26%
The government doesn't do enough to regulate business and should set stricter rules on how companies are allowed to operate	32%	59%	11%	29%	76%	-	37%	29%
The current amount of regulation of business by the government in this country is about right	15%	13%	21%	6%	-	-	15%	14%
Don't know	20%	15%	9%	19%	14%	42%	5%	31%





		2016 Presidential vote									
Total	Hillary Clinton	Donald Trump	Gary Johnson	Jill Stein	Evan McMullin	Other	Did not vote for President				

Putting aside your own party preferences or views on the current government, do you think that, in general, Congress in this country does a good job or a bad job of representing the interests of people like you?

Unweighted base	1223	434	372	34	22	3	20	338
Base: All country adults	1223	331	325	18	11	1	9	527
Very good job	3%	2%	5%	-	-	-	-	2%
Fairly good job	12%	6%	15%	3%	3%	29%	10%	14%
Neither good nor bad job	21%	16%	19%	5%	17%	30%	21%	26%
Fairly bad job	22%	24%	32%	40%	19%	-	10%	15%
Very bad job	31%	47%	27%	50%	61%	42%	54%	22%
Don't know	11%	5%	2%	2%	-	-	5%	21%

JCC8. How democratic or undemocratic would you say this country is, on a scale of 0 to 10, where 0 means 'completely undemocratic' and 10 means 'completely democratic'?

Unweighted base	1223	434	372	34	22	3	20	338
Base: All US adults	1223	331	325	18	11	1	9	527
0 - completely undemocratic	5%	3%	4%	9%	5%	-	15%	7%
1	3%	2%	4%	6%	19%	-	-	4%
2	4%	5%	3%	8%	5%	-	10%	3%
3	8%	13%	8%	11%	14%	29%	11%	4%
4	11%	14%	9%	6%	-	-	10%	11%
5	21%	19%	23%	20%	28%	-	27%	21%
6	10%	13%	10%	11%	-	42%	-	9%
7	10%	13%	12%	15%	9%	30%	-	6%
8	8%	6%	13%	9%	4%	-	11%	5%
9	2%	1%	3%	-	3%	-	-	2%
10 - completely democratic	3%	4%	4%	-	4%	-	4%	2%
Don't know	15%	7%	7%	6%	10%	-	12%	25%






		2016 Presidential vote										
Total	Hillary Clinton	Donald Trump	Gary Johnson	Jill Stein	Evan McMullin	Other	Did not vote for President					

Which, if any, of the following sources do you tend to use at least 2-3 times per month to access news? Please select all that apply. If you don't use any sources at least 2-3 times a month to access news, please select the 'Not applicable' option.

Unweighted base	1223	434	372	34	22	3	20	338
Base: All US adults	1223	331	325	18	11	1	9	527
A printed copy of a newspaper	26%	35%	32%	29%	45%	42%	42%	15%
A newspaper website	27%	44%	20%	49%	55%	42%	50%	19%
A news website or blog not associated with a newspaper	29%	35%	31%	46%	46%	-	39%	22%
Email newsletters or RSS feeds	19%	24%	20%	25%	41%	42%	30%	13%
Social media (e.g., Facebook, Twitter, YouTube etc.)	44%	50%	47%	58%	58%	100%	61%	37%
Television	60%	74%	73%	58%	51%	70%	57%	44%
Radio	39%	44%	52%	38%	59%	71%	36%	27%
Magazines	18%	27%	17%	24%	32%	-	28%	13%
Podcasts	8%	10%	7%	11%	27%	-	18%	6%
Other	4%	4%	3%	3%	10%	-	5%	4%
Don't know	4%	2%	1%	-	-	-	-	7%
Not applicable – I don't use any sources at least 2-3 times a month to access news	9%	5%	3%	6%	-	-	-	16%

And which, if any, of the following social media platforms do you use in particular to access news? Please select all that apply.

at apply.								
Unweighted base	576	215	177	19	13	3	12	137
Base: All US adults who use social media platforms to access news	539	165	153	10	6	1	6	197
Facebook	76%	74%	79%	95%	58%	100%	79%	75%
Twitter	29%	37%	20%	27%	46%	-	21%	28%
YouTube	36%	27%	39%	22%	38%	30%	31%	41%
Instagram	16%	14%	12%	13%	6%	30%	10%	22%
Tumblr	3%	5%	2%	-	-	-	-	2%
Snapchat	8%	6%	3%	-	6%	-	-	14%
LinkedIn	6%	7%	7%	16%	33%	-	10%	2%
Reddit	7%	9%	11%	5%	8%	-	-	3%
4chan	1%	0%	1%	-	-	-	-	1%
Discord	1%	0%	3%	-	9%	-	-	-
Gab	1%	0%	1%	4%	-	-	-	1%
Other	12%	12%	11%	4%	26%	-	28%	13%
Don't know	2%	3%	3%	-	-	-	-	1%





				2016	6 Presidential	vote		
	Total	Hillary Clinton	Donald Trump	Gary Johnson	Jill Stein	Evan McMullin	Other	Did not vote for President
Thinking about how the political system currently works in this country, which one of the following statements best reflects your view?								
Unweighted base	1223	434	372	34	22	3	20	338
Base: All US adults	1223	331	325	18	11	1	9	527
The system works fairly well and doesn't need more than minor reforms	12%	6%	28%	18%	9%	30%	6%	7%
The system works badly but if we elected the right people, they could put things right	40%	49%	43%	31%	40%	42%	25%	33%
The system is broken and it would take a total change of system to put things right	27%	35%	17%	47%	43%	29%	50%	26%
None of these	6%	5%	6%	5%	9%	-	14%	7%
Don't know	15%	5%	5%	-	-	-	4%	27%
Which, if any, of the following statements would you say are true? Please select all that apply.								
Unweighted base	1223	434	372	34	22	3	20	338
Base: All country adults	1223	331	325	18	11	1	9	527
Even though we live in what's called a democracy, a few people will always run things in this country anyway	38%	36%	40%	52%	50%	42%	51%	36%
Secret plots that harm the nation are more common in this country than in other countries	14%	12%	20%	20%	9%	-	19%	12%
Humans have made contact with aliens and this fact has been deliberately hidden from the public	14%	10%	18%	11%	8%	-	12%	14%
The AIDS virus was created and spread around the world on purpose by a secret group or organisation	9%	6%	9%	15%	9%	-	-	10%
Regardless of who is officially in charge of governments and other organisations, there is a single group of people who secretly control events and rule the world together	17%	13%	24%	18%	18%	-	37%	16%
The official account of the Nazi Holocaust is a lie and the number of Jews killed by the Nazis during World War II has been exaggerated on purpose	4%	3%	3%	-	4%	-	-	5%
The idea of man-made global warming is a hoax that was invented to deceive people	17%	2%	47%	12%	10%	-	20%	8%
The government is deliberately hiding the truth about how many immigrants really live in this country	21%	13%	44%	16%	17%	-	20%	13%
The truth about the harmful effects of vaccines is being deliberately hidden from the public	15%	9%	23%	24%	16%	-	19%	14%
Muslim immigration to this country is part of a bigger plan to make Muslims a majority of this country's population	15%	3%	41%	11%	-	-	15%	8%
None of these is true	36%	50%	16%	31%	41%	58%	22%	38%